## SabMag/VFR List Microfiche & Manuals Electronic Reader Project

The microfiche and manuals contained herein are provided as a service to the Internet mailing-list community for non-commercial use only. No warranties, express or implied, are given for the accuracy of this material. All materials contained on this CD are in Adobe Portable Document Format (PDF). You may freely copy this information provided it is used in its entirety and includes this message. The free Adobe Acrobat Reader® for each of the supported computer platforms is included to allow reading. Separate license agreements are provided for this software by Adobe and included in the installation package.

Back to Index

Continue To next page

# HONDA

## **PARTS CATALOG**

## VF700S'84•'85 Sabre

## AMERICAN HONDA MOTOR CO., INC.

© AMERICAN HONDA MOTOR CO., INC. 1993

PRINTED IN USA

July, 1993 Second Edition

14MB0EM

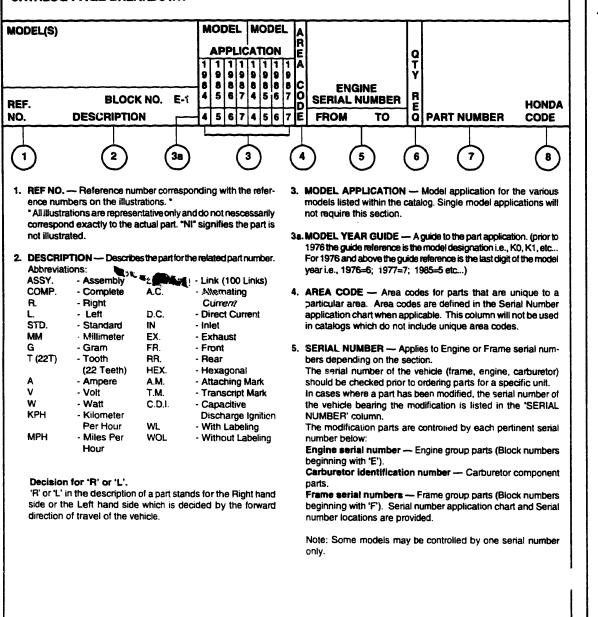
Table of Contents			
	G	rid	Page
How To Use This Catalog	Α	2	П
Serial Numbers	Α	3	IV
Construction Of Vehicle Identification Number (V.I.N.)	Α	3	v
Color Tables	Α	4	VI
Manuals	Α	6	Х
Model ID Photos	Α	7	XII
Specifications	Α	7	XIII
Bulk Hose	Α	9	XVI
Commonly Required Replacement Parts	Α	10	XVIII
Contents By Page No. Sequence	Α	11	XX
Contents In Alphabetical Order	Α	11	1
Part Groups			
Engine Group	В	1	2
Frame Group	Е	1	54
Index			
Part Number Index	I	1	134
Description Index	J	1	146

14MB0EM © American Honda Motor Co., Inc. 1993 I

## How To Use This Catalog

This parts catalog is to be used when ordering replacement parts for the model (s) specified on the microfiche strip.

#### CATALOG PAGE BREAKDOWN



## How To Use This Catalog

- 6. QTY REQ Quantity required per unit as specified. A. "N" in place of the quantity indicates AS REQUIRED. Part Number.
- B. "( )" or "(" by the quantity required indicates "optional".
- 7. PART NUMBER Part number corresponding to the reference numbers and application. Several part numbers may be listed under one (1) reference number. For your convenience the current supersede chain, as of print date, has been listed for you. Supersede chains are subject to change without notice.

#### MAKE-UP OF PART NUMBERS

All parts are classified into two groups consisting of "GENERAL PARTS and "STANDARD PARTS". All parts are numbered in NOTE: accordance with system described below:

#### **General Parts**

Example: Fork comp. Par	t No 51105-GR1-700ZA
Function No.	
Component No	

#### **Standard Parts**

Example: 8 x 8 Hex., Bolt Function No	rt No 92000-08018-1A
Type No.	
Dimensions	-08018-
ISO Standard Designation	
Chemical Surface Treatme	ntA

\* The color code at the end of a General Part's part number indicate the color. However, color codes such as ZA, ZB, ZC onward except ZZ, do not indicate the color directly but refer to the notes " \*" in the Description Column of this Parts Catalog Microfiche. If the color description is not indicated in the text. refer to the color table.

8. HONDA CODE - The Honda Code is listed to the right of each

A. ADDITIONAL INFORMATION -- The table of contents located at the right of each microfiche grid lists sectioned titles in alphabetical order. Some microfiche will require separate tables of contents for the Engine and Frame sections which will be noted in a sub-heading; the introducion section (Row "A") of these microfiche will have the contents of the Engine Section on even number grids and the contents of the Frame Section on odd number grids.

- 1. The Block No. listed in the upper right hand corner of the Description heading refers to a complete illustration page and it's text, and should not be confused with the GRID NO. when using microfiche.
- 2. Rear view mirrors are standard equipment on all street lega! models.

© American Honda Motor Co., Inc. 1993 14MB0EM

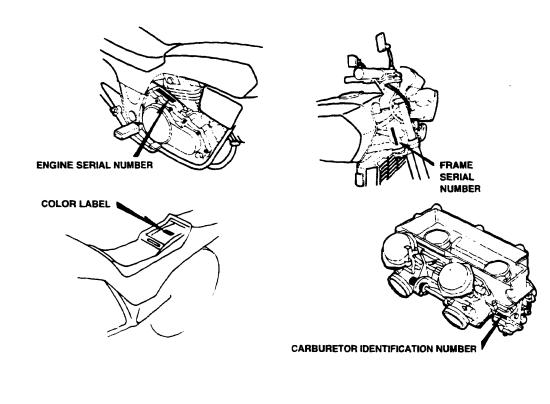
14MB0EM © American Honda Motor Co., Inc. 1993 Ш

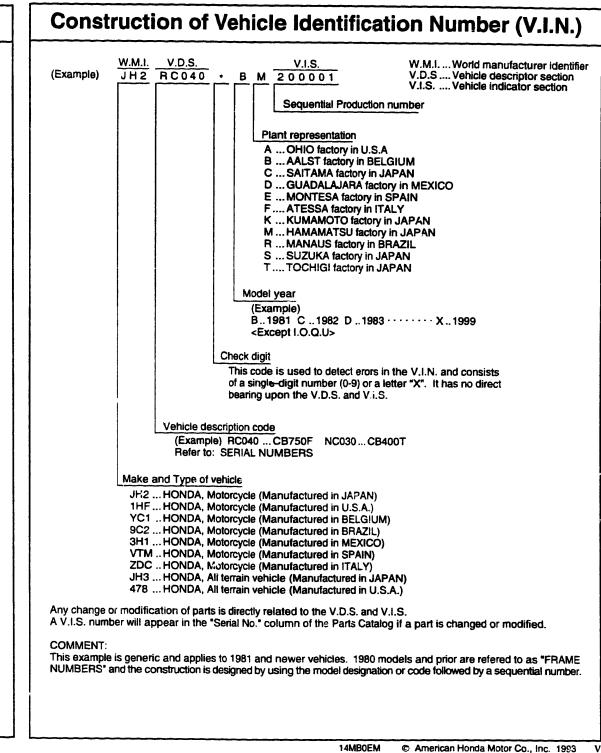
## **Serial Numbers**

#### Models and applicable serial numbers

Models and applicable serial Nos. given in this parts catalog can be identified as follows.

Model	Area Code	Unique Area	Applicable Engine Serial No.	Applicable Frame Serial No.	Applicable Carburetor Identification No.
VF7005 '84	•	EXCEPT CALIFORNIA	RC22E-2000008 To 2005978	RC220* EM000007 To EM005012	VD50E
VF7005'84	AC	CALIFORNIA	RC22E- 2002575 To 2006097	RC221* EM000006 To EM001081	VD02A
VF7005 '85	•	EXCEPT CALIFORNIA	RC22E- 2100001 To 2103668	RC220* FM100001 To FM102800	VD50E B VD50E C
VF7005 '85	AC	CALIFORNIA	RC22E- 2100001 To 2103285	RC221* FM100001 To FM100863	VD02A





IV © American Honda Motor Co., Inc. 1993 14MB0EM

## **Color Tables**

#### Color Chart

(WL) = Stripes and labels other than caution labels are included in parts whose part name end in (WL).
 (WOL) = Stripes and labels are not included in parts whose part name end in (WOL).

COLOR CODE TABLE (Color Descriptions omitted from the main text of the catalog)

TYPE OF PARTS	COLOR CODE	COLOR DESCRIPTION
PAINTED PARTS	A	WHITE
	В	BLACK
	C	SCARLET
	E	ROYAL BLUE
	N	DARK BLUE
	Q	MARUEM BLUE
	R	IVORY YELLOW
	S	DARK SILVER
	Т	METALLIC SILVER
	xw	CHROME
	Z	PRIMER
	ZZ	PRIMER
VINYL PARTS	A	BLACK
	В	BLUE
	D	LIGHT BLUE
	E	SCARLET
	G	DARK ROSE
	N	ELEPHANT GRAY & IVORY
	Q	WHITE
	V	IVORY

## **Color Tables**

#### Color Application Chart

When ordering a part of a particular color or type, refer to the chart below for the model color and color label application.
(WL) = Stripes and labels other than caution labels are included in parts whose part name end in (WL).
(WOL) = Stripes and labels are not included in parts whose part name end in (WOL).

MODEL	VF700	)S <sub>E</sub> '84
COLOR	Black	Black
COLOR CODE	NH-1	NH-1
BODY COMP., FRAME A/G: A	NH-1	NH-1
BODY COMP., FRAME A/C: AC	NH-1	NH-1
COVER SET, R. SIDE	NH-1/TYPE 1	NH-1/TYPE 2
COVER SET, L. SIDE	NH-1/TYPE 1	NH-1/TYPE 2
COWL SET, RR.	. NH-1/TYPE 1	NH-1/TYPE 2
FENDER COMP., FR.	NH-1	NH-1
FORK ASSY., RR.	NH-1	NH-1
MARK, DRIVE CAUTION	A-03	A-03
STRIPE, R. FUEL TANK	TYPE 1	TYPE 2
STRIPE, L. FUEL TANK	TYPE 1	TYPE 2
STRIPE, R. RR. COWL	TYPE 1	TYPE 2
STRIPE, L. RR. COWL	TYPE 1	TYPE 2
STRIPE, R. SIDE COVER	TYPE 1	TYPE 2
STRIPE, L. SIDE COVER	TYPE 1	TYPE 2
SUB FRAME CO.MP. A/C: A	NH-1	NH-1
SUB FRAME COMP. A/C: AC	NH-1	NH-1
TANK SET, FUEL A/C: A	NH-1/TYPE 1	NH-1/TYPE 2
TANK SET, FUEL A/C: AC	NH-1./TYPE 1	NH-1/TYPE 2

Note: When appplicable, 'From:' and 'To.' followed by a Serial Number in the Description column, indicates the application range when present; 'A/C:' followed by a code indicates the Area Code.

VI C American Honda Motor Co., Inc. 1993 14MB0EM

14MB0EM C American Honda Motor Co., Inc. 1993 VII

## **Color Tables**

#### **Color Application Chart**

. When ordering a part of a particular color or type, refer to the chart below for the model color and color label application.

(WL) = Stripes and labels other than caution labels are included in parts whose part name end in (WL).
 (WOL) = Stripes and labels are not included in parts whose part name end in (WOL).

MODEL	VF700	)S <sub>F</sub> '85		
COLOR LABEL	NHIK	NHIH		
COLOR	Black	Block		
COLOR CODE	NH-1	NH-1		
BODY COMP., FRAME A/C: A	NH-1	NH-1		
BODY COMP., FRAME A/C: AC	NH-1	NH-1		
COVER SET, R. SIDE	NH-1/TYPE 1	NH-1/TYPE 2		
COVER SET, L. SIDE	NH-1/TYPE 1	NH-1/TYPE 2		
COWL SET, RR.	NH-1/TYPE 1	NH-1/TYPE 2		
EMBLEM, R. FUEL TANK	TYPE 1	TYPE 2		
EMBLEM, L. FUEL TANK	TYPE 1	TYPE 2		
EMBLEM, RR. COWL	TYPE 1	TYPE 2		
EMBLEM, SIDE COVER	TYPE 1	TYPE 2		
FENDER COMP., FR.	NH-1	NH-1		
FORK ASSY., RR.	NH-1	NH-1		
MARK, DRIVE CAUTION	A-03	A-03		
STRIPE, R. FUEL TANK	TYPE 1	TYPE 2		
STRIPE, L. FUEL TANK	TYPE 1	TYPE 2		
STRIPE, R. RR. COWL	TYPE 1	TYPE 2		
STRIPE, L. RR. COWL	TYPE 1	TYPE 2		
STRIPE, R. SIDE COVER	TYPE 1	TYPE 2		
STRIPE, L. SIDE COVER	TYPE 1	TYPE 2		
SUB FRAME COMP. A/C: A	NH-1	NH-1		
SUB FRAME COMP. A/C: AC	NH-1	NH-1		
TANK COMP., FUEL A/C: A	NH-1/TYPE 1	NH-1/TYPE 2		

## **Color Tables**

#### Color Application Chart

When ordering a part of a particular color or type, refer to the chart below for the model color and color label application.
 (WL) = Stripes and labels other than caution labels are included in parts whose part name end in (WL).
 (WOL) = Stripes and labels are not included in parts whose part name end in (WOL).


MODEL	VF700S <sub>F</sub> '85						
COLOR LABEL	NHIK	NH1H					
COLOR	Black	Black					
COLOR CODE	NH-1	NH-1					
TANK COMP., FUEL A/C: AC	NH-1/TYPE 1	NH-1/TYPE 2					

Note: When appplicable, 'From:' and 'To:' followed by a Serial Number in the Description column, indicates the application range when present; 'A/C:' followed by a code indicates the Area Code.

VIII © American Honda Motor Co., Inc. 1993 14MB0EM

14MB0EM © American Honda Motor Co., Inc. 1993 IX

Mar	nuals		Memo
DESCRIPTION	MANUAL NUMBER	н/с	
VF700S '84-'85 SERVICE MANUAL	61MB004	1844505	
VF7005 '84 OWNER'S MANUAL	31MB0610	1783976	
VF700S '85 OWNER'S MANUAL	31MB0620	1844513	



XII © American Honda Motor Co., Inc. 1993 14MB0EM


Specifications

SECTION/SUBJECT	VF700S'84	VF700S'85
ENGINE	ويفتها الوالي الياني المالي الم	
Cylinder	Four Cylinder 4-Stroke Liquid Cooled DOHC	Four Cylinder 4-Stroke Liquid Cooled DOHC
Valves per cylinder	4-Valve	4-Valve
Displacement	699cc	699cc
Lubrication system	Wet Sump	Wet Sump
Carburetor Main jet Slow jet	C V., <b>A-ACVD50E/VD02A</b> # 1227# 130 # 40	C V.,A-ACVD50E/VD02A # 122 ′ # 130 # 40
TRANSMISSION		
Transmission type Transmission speeds Clutch Shift pattern	Manual 6-Speed Manua! 1-N-2-3-4-5-OD	Manual 6-Speed Manual 1-N-2-3-4-5-OD
CHASSIS		
Fuel tank capacity (Std) Fuel tank capacity (Res)	4.8gal 1.1gal	4.8gai 1.1gai
Air filter type Foam filter pil - Pro Honda	Foam P N. 08207-0001	Foam P: N: 08207:0001
Drive chain	Shaft Drive	Shalt Drive
Front Brake	Double Disc	Double Disc
Rear Brake	internal expand shoe	Internal expand shoe
Front tire	110/90X18-61H 32PSI	110/90x18-61H 32PSI
Rear tire	130/90x17-68H 40PSI	130/90x17-68H 40PS:
SERVICE/TUNING		
Valve clearance: Intake	0.12mm (0.005') 0.12mm (0.005') Fully Transitionized	0.12mm (0.005') 0.12mm (0.005') Fully Transitionized
Spuri plug gap	0.8-0.9mm (0.031-0.0351)	0.8-0.9mm (0.031-0.035'
LUBRICATION		
Recommended fuel	86+Octane	86+Octane


(Continued)

14MB0EM S American Honda Motor Co., Inc. 1993 XIII

## Model ID Photo



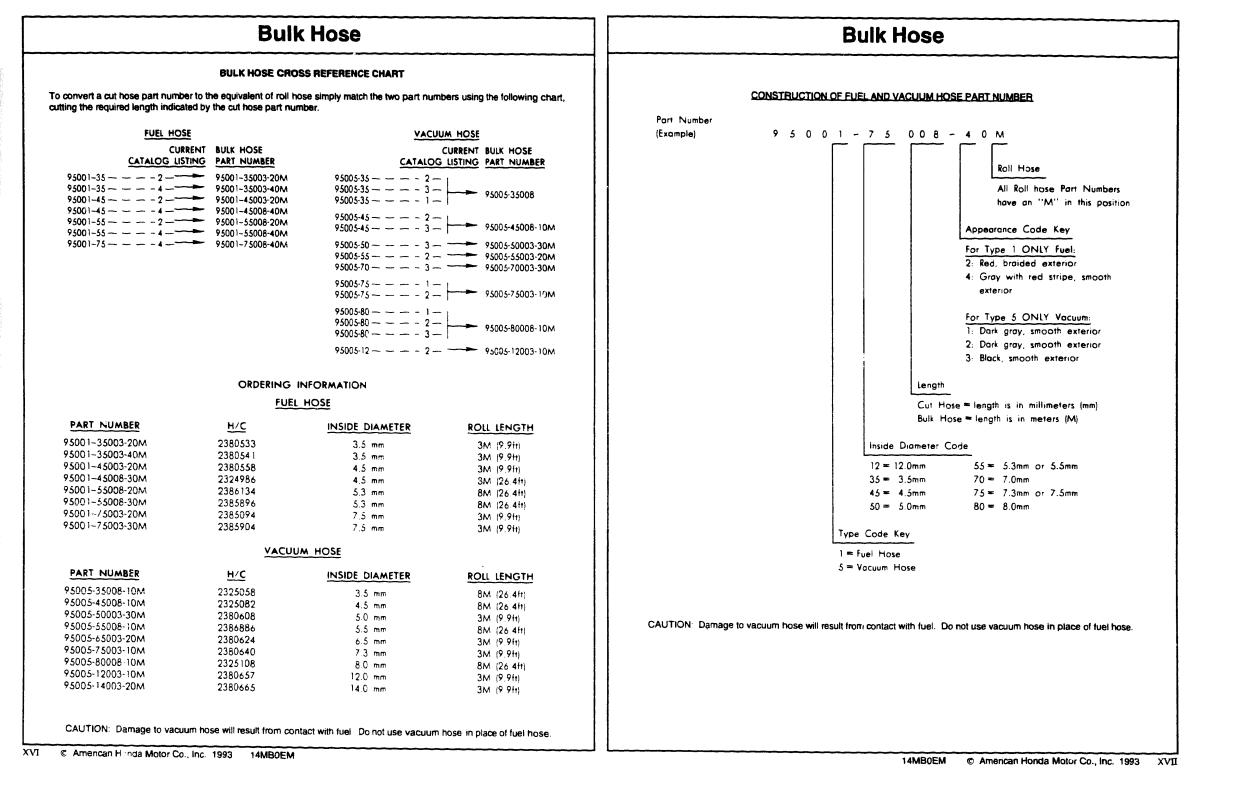
VF700S'84 SABRE



**Specifications** 

SECTION/SUBJECT	VF700S'84	VF700S'85
LUBRICATION (continued)		
Engine oil - Pro Honda: GN4 10W40 GN4 20W50 Engine oil capacity After draining	P/N: 0P^ 6-0001 P/N: / J6-0002 3.2qts	P/N: 08206-0001 P/N: 08206-0002 3.2qts
Coolant type Coolant ratio	P/N: CU08730 50/50	P⊬N: CU08730 50750
Drive shaft and final gear case. Pro Honda shaft drive oil	P/N: 08208-0080	P/N: 08208-0080
Fork oil: Pro Honda Viscosity Capacity after draining	P/N= 08208-0010 10Vv R/L 340/360CC	PIN 08208-0010 10W RIL 340/360CC
Brake fluid - Pro Honda DOT 4	P/N: 08203-0004	P / N: 08203-0004
Hydraulic clutch fluid Pro Honda DOT 4 Brake fluid	PIN 08203-0004	P·N 08203-0004

14MB0EM © American Honda Motor Co., Inc. 1993 XV



GRID

A9

= VF70			1			1		i i		4 = VF7	005 84						
= VF70	00S'85	VF7	005	Â						5 = VF7	'00S'85	VF7	005	Â			
		-	-	Ā			9						1	E A			
		9	9	c			Y					9 8	9	c			Y
f.		4	8 5		SERIAL N	NUMBER	RE		HONDA	Ref.		4		B	SERIAL M	NUMBER	R
•	DESCRIPTION	4	5	E	FROM	TO	Q	PART NUMBER	CODE	No.	DESCRIPTICN	4	5	Ε	FROM	TO	<u> </u>
BATTER	Y (12v14)	4	5		البذات توخال وياطلهما	Lotopoy	1	31500-461-771	1053990	HEADL	IGHT UNIT	4	5				1
BATTER	Y (12V14)	4	5				1	31500-461-772	1288521	KEY, I	BLANK (TYPE 1)	4	5		****		(1)
BATTER	Y ASSY. (YUASA)	4	5				1	31500-415-601	0905455	KEY, I	BLANK (TYPE 1)	4	5		جيد الله جاء الله الجوائل	#upu63%	(1)
BATTER	Y ASSY. (YUASA)	4	5		******		1	31500-415-671	0668244	KEY, I	BLANK (TYPE 2)	4	5		8-8 <b>9</b> 6 <b>9</b> 9		(1
BATTER	Y ASSY. (YUASA)	4	5			******	1	31500-425-671	0742981	KEY, I	BLANK (TYPE 2)	4	5		******		1
BATTER	Y ASSY. (YUASA)	4	5		******		1	31500-425-677	1550631	LENS,	TURN SIGNAL	4	5		******		4
BULB, I	HEADLIGHT (H4 JA12V60/55W)	4	5				1	34901-MC7-601	1288612	MIRRO	R, L	4	5			******	1
BULB,	TAILLIGHT (12V27/7W 2057HD)	4	5				2	34906-MG9-771	1700301	MIRRO	R, R	4	5		*****		1
BULB,	TAILLIGHT (12V 27/8W)	4	5				Z	34906-341-671	0273540	PLUG,	SPARK (DPR7EA-9 NGK)	4	5				C
BULB,	TURN SIGNAL (12V23/8W)									PLUG,	SPARK (DPR7EA-9 NGK)	4	5				C
(ST/	NLEY)	4	5				2	34905-425-671	0824326	PLUG,	SPARK (DPR8EA-9 NGK)	4	5		*		
BULB,	TURN SIGNAL (12V 23W)	4	5			******	2	34905-268-671	0145318		SPARK (DPR8EA-9 NGK)		5				
DISK,	CLUTCH FRICTION	4	5				6	22201-MB0-003	1242551		SPARK (DPR9EA-9 NGK)		5		*****		
DISK,	CLUTCH FRICTION	4	5				6	22201-1115-000	3143401		SPARK (DPR9EA-9 NGK)		5				
FILTER	R, OIL	4	5				1	15410-MJ0-C?"	1689611		SPARK (XZ2EPR-U9 ND)		5		*****	******	
FILTER	R, OIL	4	5			******	1	15410-MJ0-004	3481355		SPARK (X22EPR-U9 ND)		5				
FUSE B	(10A)	4			****		2	98200-21000	0562793		SPARK (X24EPR-U9 ND)	1	5				
FUSE B	(15A)	4					5	98200-21500	0252387		SPARK (X24EPR-U9 ND)	1	5				
FUSE F	(30A)	4	5				2	98200-53000	0412676		SPARK (X27EPR-U9 ND)	1					
FUSE,	BLADE (10A)		5		التوجية الدرمة الوحادية	دور خان دور الله بين الله بين	7	98200-31000	1644228			1	5				E
FUSE,	BLADE (15A)		5				2	98200-31500	1644244	PLUG,	SPARK (X27EPR-U9 ND)	4	2				1
GASKET	SET	4	5	A			4	16010-MB0-671	1241736								
GASKET	I SET	4	5	A		*******	4	16010-MB0-871	3516416				:				
GASKET	I SET	4	5	AC		******	4	16010-MB4-621	1426014				:				
GASKET	I SET	4	5	AC			4	16010-MB4-622	2249340								
GASKET	SET	4	5	AC	*****	*******	4	16010-MB6-305	3911518								
GASKET	I SET	4	5	AC			4	16010-MB6-681	2076362								
	L. HANDLEBAR		5		******		1	53166-390-780	0483438								
	R. HANDLEBAR		5				1	53165-390-780	0483420								
	BAR	1	5					53100-MB0-950	1782218								
	BAR, COMP., R.							53175-MJ6-006	1776590			1					

XVIII © American Honda Motor Co., Inc. 1993 14MB0EM

14MB0EM C American Honda Motor Co., Inc. 1993 XIX

E Q PART NUMBER

1 33120-ME5-670

(1) 35121-KW3-771

(1) 35121-MA6-811

(1) 35122-KW3-771

(1) 35122-MA6-811

4 33402-MB1-003

1 88110-MB0-003

(2) 98069-57916

(2) 98069-57916

2 98069-58916

2 98069-58916

(2) 98069-59916

(2) 98069-59916

(2) 98069-57926

(2) 98069-57926

2 98069-58926

2 98069-58926

(2) 98069-59926

(2) 98069-59926

88120-MB0-003

HONDA

1390517

3029840

1246750

3029857

1246768

1260397

1250729

1250703

1103076

1103076

1103084

1103084

1103092

1103092

1096817

1096817

1096825

1096825

1096833

1096833

CODE

A10 GRID

## CONTENTS BY PAGE NO. SEQUENCE

							'
PAGE TITLE	PAGE	GRID	PAGE TITLE	PAGE	GRID	PAGE TITLE PA	Ā
CYLINDER HEAD COVER		B1	FRAME	123	G11	AIR CLEANER	1
FRONT CYLINDER HEAD	. 3	B1	TOOLS		H1	ALTERNATOR	,
REAR CYLINDER HEAD	. 6	B3	STRIPE	128	H2	BATTERY	ţ
CAMSHAFT • VALVE	. 8	<b>B4</b>	CANISTER (AC)	. 132	H4	BRAKE CALIPER FR	
CAM CHAIN • TENSIONER	. 10	<b>B</b> 5				BRAKE MASTER, FR.	(
RIGHT CRANKCASE COVER	. 13	<b>B6</b>				BRAKE PANEL RR	1
CLUTCH	. 14	B7				BRAKE PEDAL	•
PULSE ALTERNATOR • STARTER CLUTCH	H 16	<b>B8</b>				CABLES	,,
ALTERNATOR	. 18	B9				CAM CHAIN	1
LEFT CRANKCASE COVER • WATER						CAMSHAFT	
PUMP	. 20	B10				CANISTER (AC)	•
STARTER MOTOR	. 22	B11				CARBURETOR ASSY.	1.
OIL FILTER . OIL PAN . OIL PUMP		B11				CARBURETOR COMPONENT	1
CYLINDER BLOCK		C1				CARBURETOR LINK	1
CRANKSHAFT . PISTON		C3				CLUTCH	1
TRANSMISSION		C6				CLUTCH MASTER CYLINDER	
GEARSHIFT DRUM		C7				CONTROL LEVER	1
WATER PIPE . THERMOSTAT		CB				CRANKCASE COVER L	
CROSS SHAFT		C9				CRANKCASE COVER R	1
CARBURETOR ASSY CARBURETOR		•••				CRANKSHAFT	
LINK	. 44	C10				CROSS SHAFT	
CARBURETOR COMPONENT		C12				CHUSS SHAFT	1
GASKET KIT A		D1				CYLINDER BLOCK	(
GASKET KIT B		D1					ł
HEADLIGHT		E1					
INSTRUMENTS		E2				CYLINDER HEAD, FR.	
CONTROL LEVER . SWITCHES . CABLES	. 59	E3					
FRONT BRAKE MASTER . CYLINDER		E4				ELECTRIC PARTS 1	Ľ
CLUTCH MASTER CYLINDER		E6				FENDER, FR	
HANDLEBAR • TOP BRIDGE		E7				FENDER, RR	Ľ
STEERING STEM . HORN		E8					
FRONT FENDER		E9				FRAME	11
FRONT SHOCK ABSORBER		E9				FUEL TANK	1
FRONT BRAKE CALIPER		E12				FUEL VALVE	1
FRONT WHEEL		F1				GASKET KIT A	1
REAR BRAKE PANEL	80	F2				GASKET KIT B	-
REAR WHEEL	. 82	F3					;
FINAL DRIVEN GEAR		F4				HANDLEBAR	(
FUEL TANK . FUEL VALVE	. 87	F5				HEADLIGHT	1
SEAT		F7				HORN	(
SIDE COVER		F8				INSTRUMENTS	;
BATTERY		F9				MUFFLER 1	1
AIR CLEANER		F10				OIL FILTER	1
MUFFLER	100	F10 F12				CIL PAN	;
BRAKE PEDAL • SHIFT PEDAL	100	G1				OIL PUMP	1
STEP		G2				PISTON	:
STAND						PULSE ALTERNATOR	
SWINGARM	100	G3				RADIATOR 1	12
SHOCK ABSOFIBER	. 108	G4				SEAT	ţ
REAR FENDER • SPARK UNIT	. 110	G5				SHIFT PEDAL 1	1 (
TURN SIGNAL	. 112	G6				SHOCK ABSORBER 1	ŀ
TAILLIGHT	. 114	G7				SHOCK ABSORBER, FR	5
	. 116	G8				SIDE COVER	ş
WIRE HARNESS • ELECTRIC PARTS		G8				SPARK UNIT 1	1.
RADIATOR	. 120	G10				STAND 1	11
							1

r			í.		
CONTENTS IN ALPHAB	ETIC	CAL O	RDER		
PAGE TITLE	PAGE	GRID	PAGE TITLE P/	AGE	GRID
AIR CLEANER	. 97	F10	STARTER CLUTCH	16	B8
ALTERNATOR	. 18	B9	STARTER MOTOR	22	B11
BATTERY	. 95	F9	STEERING STEM	68	E8
BRAKE CALIPER, FR	. 76	E12	STEP 1	104	G2
BRAKE MASTER, FR		E4	STRIPE 1	128	H2
BRAKE PANEL, RR	. 80	F2	SWINGARM 1	108	G4
BRAKE PEDAL	. 102	G1	SWITCHES	59	E3
CABLES		E3	TAILLIGHT 1	116	G8
		B5	TENSIONER	10	B5
CAMSHAFT	. 8	B4	THERMOSTAT	40	C8
CANISTER (AC)	132	H4	TOOLS 1	126	H1
	. 44	C10	TOP BRIDGE	66	E7
CARBURETOR COMPONENT		C12	TRANSMISSION	36	C6
CARBURETOR LINK		C10	TURN SIGNAL 1	114	G7
CLUTCH	• • •	B7	VALVE	8	<b>B4</b>
CLUTCH MASTER CYLINDER		E6	WATER PIPE	40	C8
CONTROL LEVER		E3	WATER PUMP	20	B10
CRANKCASE COVER, L	. 20	B10	WHEEL, FR.	78	F1
CRANKCASE COVER R	. 13	B6	WHEEL, RR	82	F3
CRANKSHAFT	. 30	C3	WIRE HARNESS 1	117	G8
CROSS SHAFT	. 42	C9			
CYLINDER	. 61	E4			
CYLINDER PLOCK	. 26	C1			
CYLINDER HEAD COVER	. 2	B1			
CYLINDER HEAD, FR.	. 3	<b>B</b> 1			
CYLINDER HEAD, BR.	. 6	B3			
ELECTRIC PARTS	117	G8			
FENDER, FR	. 70	E9			
FENDER, RR.	112	G6			
FINAL DRIVEN GEAR	. 84	F4			
FRAME	123	G11			
FUEL TANK		F5			
FUEL VALVE	. 87	F5			
GASKET KIT A		D1			
GASKET KIT B	51	D1			
GEARSHIFT DRUM		C7			
HANDLEBAR		E7			
HEADLIGHT		E1			
HORN		E8			
INSTRUMENTS		E2			
MUFFLER		F12			
OIL FILTER		B11			
CIL PAN	-	B11			
OIL PUMP		B11			
PISTON		C3			
PULSE ALTERNATOR	. 16	B8			
RADIATOR		G10			
SEAT		F7			
SHIFT PEDAL	102	G1			
SHOCK ABSORBER		G5			
SHOCK ABSORBER, FR.		E9			
SIDE COVER					
SPARK UNIT		FB			
STAND		G6			
	106	G3			
L					

XX © American Honoa Motor Co., Inc. 1993 14MB0EM

@ AMERICAN HONDA MOTOR CO., LTD. 1993

1

CYLINDER HEAD COVER	FRONT CYLINDER HEAD	CONTENTS
		TITLE         PAGE         GRID           ALTERNATOR         18         B9           CAM CHAIN         10         B5           CAM CHAIN         10         B5           CAMSHAFT         8         B4           CARBURETOR ASSY.         44         C10           CARBURETOR COMPONENT         48         C12           CARBURETOR COMPONENT         48         C12           CARBURETOR LINK         44         C10           CLUTCH         14         B7           CRANKCASE COVER, L         20         B10           CRANKCASE COVER, R.         13         B6           CRANKSHAFT         30         C3           CROSS SHAFT         42         C9           CYLINDER HEAD COVER         2         B1           CYLINDER HEAD, FR         3         B1           CYLINDER HEAD, RR         6         B3           GASKET KIT A         50         D1           GASKET KIT B         51         D1           GEASHIFT DRUM         38         C7           OIL FILTER         23         B11           OIL PUMP         23         B11           OIL PUMP         23
	E14MB0E02	TENSIONER         10         B5           THERMOSTAT         40         C8           TRANSMISSION         36         C6
No.         DESCRIPTION         4         5         E         FROM         TO         Q         PART NUMBER         COU           1 COVER A, CYLINDER HEAD         4         5          1         12311-MB0-000         124           2 COVER B, CYLINDER HEAD         4         5          1         12321-MB0-000         124           3 BASE, HEAD COVER         4         5          1         12321-MB0-000         124           4 GASKET, HEAD COVER         4         5          1         1231-MB0-000         124           4 GASKET, HEAD COVER         4         5          3         12391-MB0-000         124           6 GASKET, HEAD COVER         4         5          3         12391-MB0-010         209           5 BOLT, SPECIAL, 6X29         4         5          8         90017-MB0-000         124           6 WASHER, MOUNTING RUBBER         4         5          8         90541-MB0-000         124           7 RUBBER, MOUNTING         4         5          8         90542-MB0-000         124           6         MAERICAN HONDA MOTOR CO, LTD 1989         <	NDA         4 = VF700S'84 5 = VF700S'85         Y         Y         A R 0 0 0 0 0 0 0 0 0 0 0 0 0 0 0 0 0 0	VALVE
VF700S'84 ENGINE NO.; RC22E-2000008 TO 2005978 VF700S'85 ENGINE NO.; RC22E-2100001 TO 2103668 VF700S'85 FRAME NO.; RC220-FM100001 TO FM102800 VF700S'85 FRAME NO.; RC200FM100001 TO FM102800 VF700S'85 FRAME NO.; RC200FM100001 TO FM102800 VF700S'85 FRAME NO.; RC200FM100000000 FRAME NO.; RC200FM1000000000 FRAME NO.; RC200FM10000000000000000000000000000000000	0	
VF700S'84 ENGINE ND.; RC22E-2002575 TO 2006097 VF700S'85 ENGINE ND.; RC22E-2100001 TO 2103285 VF700S'85 FRAME ND.; RC221-EM000006 TO EM001081 VF700S'85 FRAME ND.; RC221-FM100001 TU FM10086	3	GRID <b>B1</b>

## **B1**

FRONT CYLINDER	· · · · · · · · · · · · · · · · · · ·								
					9-122 9-122 2 23-0 2 23-0 2 2 23-0 2 2 23-0 2 2 23-0 2 2 23-0 2 2 23-0 2 2 2 23-0 2 2 2 2 2 2 2 2 2 2 2 2 2 2 2 2 2 2 2		3		19
									E14MB0
4 = VF700S'84 5 = VF700S'85		VF700S84	7 0 0 S 8	AREA CO		SINE	QTY		
BLOCK NO.	E-2	4	51	0 D	SERIAL I	NUMBER	R E		HONDA
No. DESCRIPTION		4	5	Ε	FROM	TO	ā	PART NUMBER	CODE
Het.		4 4 4	5  5 5	E	FROM	то 2103513 2103513		PART NUMBER 12230-MB0-010 12230-MB0-010 12230-MB0-010 12230-MB0-010	2016863 2016863 2016863 2016863 2016863
No. DESCRIPTION		4		E		2103513	Q 1 1 1	12230-MB0-010 12230-MB0-010 12230-MB0-010	2016863 2016863 2016863
NO. DESCRIPTION 5 PIPE A, OIL PATH		44	 5 5	E		2103513	Q 1 1 1	12230-MB0-010 12230-MB0-010 12230-MB0-010 12230-MB0-010	2016863 2016863 2016863 2016863
Her.       DESCRIPTION         5 PIPE A, OIL PATH          6 PIPE B, OIL PATH		44		E		2103513	Q 1 1 1 1	12230-MB0-010 12230-MB0-010 12230-MB0-010 12230-MB0-010 12230-MB0-870	2016863 2016863 2016863 2016863 2016863 1780881
Her.       DESCRIPTION         5 PIPE A, OIL PATH          6 PIPE B, OIL PATH          PIPE B, OIL PATH		44		E		2103513	Q 1 1 1 1 1	12230-MB0-010 12230-MB0-010 12230-MB0-010 12230-MB0-010 12240-MB0-870 12240-MB0-871	2016863 2016863 2016863 2016863 2016863 1780881 33554651
Her.       DESCRIPTION         5 PIPE A, OIL PATH          6 PIPE B, OIL PATH          PIPE B, OIL PATH          PIPE B, OIL PATH          7 GASKET, CYLINDER HEAD          8 INSULATOR, CARBURETOR		44 - 4 4 4 4 4		E		2103513	Q 1 1 1 1 1 1	12230-MB0-010 12230-MB0-010 12230-MB0-010 12230-MB0-010 12240-MB0-870 12240-MB0-871 12240-MN0-000	2016863 2016863 2016863 2016863 1780881 3354651 2523843
Her.       DESCRIPTION         5 PIPE A, OIL PATH       5         6 PIPE B, OIL PATH       6         9 PIPE B, OIL PATH       6         9 BAND, INSULATOR       6		44		E		2103513	Q 1 1 1 1 1 1 1	12230-MB0-010 12230-MB0-010 12230-MB0-010 12230-MB0-010 12240-MB0-870 12240-MB0-871 12240-MN0-000 12251-MB0-003	2016863 2016863 2016863 2016863 1780881 3354651 2523843 1240977
Her.       DESCRIPTION         5 PIPE A, OIL PATH          6 PIPE B, OIL PATH          PIPE B, OIL PATH          PIPE B, OIL PATH          7 GASKET, CYLINDER HEAD          8 INSULATOR, CARBURETOR		44		E		2103513 2103513 	Q 1 1 1 1 1 1 1 2	12230-MB0-010 12230-MB0-010 12230-MB0-010 12230-MB0-010 12240-MB0-870 12240-MB0-871 12240-MB0-871 12240-MN0-000 12251-MB0-003 16211-MB0-000	2016863 2016863 2016863 2016863 1780881 3354651 2523843 1240977 1242106
Her.       DESCRIPTION         5 PIPE A, OIL PATH		44 4 4 4 4 4 4 4 4		E		2103513 2103513 	Q 1 1 1 1 1 1 1 2 4	12230-MB0-010 12230-MB0-010 12230-MB0-010 12230-MB0-010 12240-MB0-870 12240-MB0-871 12240-MN0-000 12251-MB0-003 16211-MB0-000 16219-MB0-770	2016863 2016863 2016863 2016863 1780881 3354651 2523843 1240977 1242106 1312701
Her.       DESCRIPTION         5 PIPE A, OIL PATH       6         6 PIPE B, OIL PATH       6         9 PIPE B, OIL PATH       7         9 BAND, INSULATOR       7         10 BOLT, FLANGE, 6X52       6		44 4 4 4 4 4 4 4 4		E	2103514	2103513 2103513	Q 1 1 1 1 1 1 1 2 4 4	12230-MB0-010 12230-MB0-010 12230-MB0-010 12230-MB0-010 12240-MB0-870 12240-MB0-871 12240-MB0-871 12240-MN0-000 12251-MB0-003 16211-MB0-000 16219-MB0-770 90001-MB0-000	2016863 2016863 2016863 2016863 1780881 3354651 2523843 1240977 1242106 1312701 1243336
Her.       DESCRIPTION         5 PIPE A, OIL PATH       6         6 PIPE B, OIL PATH       7         9 PIPE B, OIL PATH       7         9 PIPE B, OIL PATH       7         7 GASKET, CYLINDER HEAD       7         8 INSULATOR, CARBURETOR       7         9 BAND, INSULATOR       10         10 BOLT, FLANGE, 6X52       11         11 BOLT, FLANGE, 6X54       12         12 BOLT, UBS, 8X151       13		44444444444		E	2103514	2103513 2103513	Q 1 1 1 1 1 1 1 2 4 4 4	12230-MB0-010 12230-MB0-010 12230-MB0-010 12230-MB0-010 12240-MB0-870 12240-MB0-871 12240-MN0-000 12251-MB0-000 16211-MB0-000 16219-MB0-770 90001-MB0-000 90003-MB0-770	2016863 2016863 2016863 2016863 1780881 3354651 2523843 1240977 1242106 1312701 1243336 1292077
Her.         DESCRIPTION           5 PIPE A, OIL PATH		444444444444444444444444444444444444		E	2103514	2103513 2103513	Q 1 1 1 1 1 1 1 1 1 2 4 4 4 4 4	12230-MB0-010 12230-MB0-010 12230-MB0-010 12230-MB0-010 12240-MB0-870 12240-MB0-871 12240-MN0-000 12251-MB0-000 16211-MB0-000 16219-MB0-770 90001-MB0-000 90003-MB0-770	2016863 2016863 2016863 2016863 1780881 3354651 2523843 1240977 1242106 1312701 1243336 1292077 1762137
Her.       DESCRIPTION         5 PIPE A, OIL PATH       6         6 PIPE B, OIL PATH       7         9 PIPE B, OIL PATH       7         9 PIPE B, OIL PATH       7         7 GASKET, CYLINDER HEAD       7         8 INSULATOR, CARBURETOR       7         9 BAND, INSULATOR       10         10 BOLT, FLANGE, 6X52       11         11 BOLT, FLANGE, 6X54       12         12 BOLT, UBS, 8X151       13		444444444444444444444444444444444444		E	2103514	2103513 2103513 	Q 1 1 1 1 1 1 1 1 1 2 4 4 4 4 4 4 4	12230-MB0-010 12230-MB0-010 12230-MB0-010 12230-MB0-010 12240-MB0-870 12240-MB0-871 12240-MB0-871 12240-MN0-000 12251-MB0-000 16219-MB0-000 90001-MB0-000 90003-MB0-770 90006-MB0-010 90011-MB0-770	2016863 2016863 2016863 2016863 1780881 3354651 2523843 1240977 1242106 1312701 1243336 1292077 1762137 1292085

4 = VF70 5 = VF70		F	V F	A						CONTENTS
5 = VF/U			. 7	RE			Q			TITLE PAGE GR
		s S	0 0 5	A	1		T Y			ALTERNATOR
	BLOCK NO. E-2	8	8 5	C 0	ENC SERIAL I	BINE NUMBER	R			CAMSHAFT 8 B4 CARBURETOR ASSY 44 C10
Ref. No.	DESCRIPTION	4		DE	FROM	TO	E Q	PART NUMBER	HONDA CODE	CARBURETOR COMPONENT 48 C12 CARBURETOR LINK
16 BOI T	DIL CONTROL	4	5				1	90045 <b>-</b> MB2-000	1539014	CLUTCH 14 B7 CRANKCASE COVER, L 20 B10 CRANKCASE COVER, R 13 B6
	, THRUST, 5MM		1 -					90452-323-000	0255224	CRANKSHAFT
	, SEALING, 6.5x12		i i					90461-357-000	0350215	CYLINDER BLOCK 26 C1
	, OIL BOLT		1					90545-300-000	0189902	CYLINDER HEAD COVER 2 B1 CYLINDER HEAD, FR 3 B1
	STUD, 6X45		1					92700-06045	0156943	CYLINDER HEAD, RR 6 B3 GASKET KIT A 50 D1
	STUD, 6X32		1					92900-C6032-OB	2601912	GASKET KIT B 51 D1 GEARSHIFT DRUM 38 C7
	, STUD, 6X32	1	1					92900-06032-0E	2532687	OIL FILTER
	STUD, 6X50		1					90063-235-000	0171454	OIL PUMP
-	STUD, 6X45		1		~~~~~~			92700-06045-0E	0167163	PULSE ALTERNATOR 16 B8 STARTER CLUTCH 16 B8
	PAN, 5X8		1					93500-05008-0G	0331363	STARTER MOTOR 22 B11 TENSIONER 10 B5
	PAN, 5x28		1				4	93500-05028-0G	0923821	THERMOSTAT
	DOWEL, 8X14	1	1				4	94301-08140	0069310	VALVE
	DOWEL, 12X20		5				6	94301-12200	0165324	WATER PUMP
25 BOLT,	FLANGE, 6X12	4	5				1	95700-06012-00	0487025	
BOLT,	FLANGE, 6X12	4	5				1	95701-06012-00	2105799	
26 PLUG,	SPARK (DPR7EA-9 NGK)	4	5				(2)	98069-57916	1103076	
PLUG,	SPARK (X22EPR-U9 ND)	4	5				(2)	98069-57926	1096817	
PLUG,	SPARK (DPR8EA-9 NGK)	4	5				2	98069-58916	1103084	
PLUG,	SPARK (X24EPR-U9 ND)	4	5				2	98069-58926	1096825	
PLUG,	SPARK (DPR9EA-9 NGK)	4	5				(2)	98069-59916	1103092	
PLUG,	SPARK (X27EPR-U9 ND)	4	5				(2)	98069-59926	1096833	
			1							
L		1	1	L	L				0.0170 4000	
							C	AMERICAN HONDA MOTO	R CO., LTD. 1993 5	

VF700S'84 ENGINE ND.; RC22E-2000008 TD 2005978 VF700S'84 FRAME NO.; RC220-EM000007 TO EM005012 VF700S'84 ENGINE NG.; RC22E-2002575 TO 2006097 VF700S'84 FRAME ND.; RC221-EM000006 TO EM001081

VF700S'85 ENGINE ND.; RC22E-2100001 TO 2103668 VF700S'85 FRAME NO.; RC220-FM100001 TO FM102800 VF700S'85 ENGINE ND.; RC22E-2100001 TO 2103285 VF700S'85 FRAME ND.; RC221-FM100001 TO FM100863

GRID

REAR CYLINDER HEAD	)						12
					6		E14MB0E0201
4 = VF700S'84 5 = VF700S'85		VF700S			QTY		
Ref. BLOCK NO. E-2-1 ko. DESCRIPTION	8 4 4		1	NUMBER	REQ	PART NUMBER	
1 GUIDE, EX. VALVE         2 HOLDER A, CAMSHAFT         HOLDER A, CAMSHAFT         HOLDER A, CAMSHAFT         HOLDER B, CAMSHAFT         S HOLDER B, CAMSHAFT         S PIPE A, OIL PATH	4 - 4 - 4 - 4 - 4 -	5 5 5 5 5 5 5			8 2 2 2 2 2 2 1 1 1 1 1	12204-MB0-405 12211-MB0-771 12211-MB0-772 12211-MB0-773 12212-MB0-773 12212-MB0-772 12212-MB0-773 12220-MB0-770 12220-MB0-771 12230-MB0-000 12230-MB0-010 12230-MB0-010	CODE 1390087 1455831 1853480 2001485 1455849 1853498 2016830 1289073 1876309 1240951 1240951 1240951 2 J16863

VF700S'85 ENGINE ND.; RC22E-2100001 TO 2103668

VF700S '85 FRAME NO.; RC220-FM100001 TO FM102800

VF700S'85 ENGINE NO.; RC22E-2100001 TO 2103285

VF700S '85 FRAME NO.; RC221-FM100001 TO FM100863

VF700S'84 ENGINE ND.; RC22E-2000008 TO 2005978

VF700S'84 FRAME NO.; RC220-EM000007 TO EM005012

VF700S'84 ENGINE NO.; RC22E-2002575 TO 2006097

VF700S'84 FRAME NO.; RC221-EM000006 TO EM001081

4 = VF700S'84 5 ∞ VF700S'85	V F	V F	A						CONTENTS
	7 0 0 5 8	7 0 0 5 8	REACO	ENG		Q T Y			TITLE         PAGE GRID           ALTERNATOR         18 B9           CAM CHAIN         10 B5           CAMSHAFT         8 B4           CARBURETOR ASSY         44 C10
Ref. BLOCK NO. E-2-1 No. CESCRIPTION	4	5	O D E	SERIAL I	TO	R E Q	PART NUMBER	HONDA CODE	CARBURETOR COMPONENT 48 C12 CARBURETOR LINK
	┼──		-						CLUTCH
9 BAND, INSULATOR	4	5		*******		4	16219-MB0-770	1312701	CRANKCASE COVER, R 13 B6 CRANKSHAFT 30 C3
10 BOLT, FLANGE, 6X52	1	5		******			90001-MB0-000	1243336	CROSS SHAFT
11 BOLT, FLANGE, 6X54 12 BOLT, UBS, 8X151		5 5		~******			90003-MB0-770	1292077	CYLINDER HEAD COVER 2 B1 CYLINDER HEAD FR
13 BOLT, UBS, 9X91	1	5		*******	******		90006-MB0-010	1762137	CYLINDER HEAD, RR 6 B3 GASKET KIT A
14 BOLT, UBS, 9X177				~~~~~			90011-MB0-770	1292085	GASKET KIT B
BOLT, UBS, 9X177	ł.	1				4	90012-MB0-003	1243385	OIL FILTER
15 WASHER, THRUST, 5MM		5					90012-MB0-013	1854512	OIL PUMP 23 B11 PISTON 30 C3
16 BOLT, STUD, 6X45		, , , , , , , , , , , , , , , , , , ,					90452-323-000 92700-06045	0255224 015694 <b>3</b>	PULSE ALTERNATOR 16 B8
BOLT, STUD, 6X32							92900-06032-0B	2601912	STARTER CLUTCH 16 B8 STARTER MOTOR 22 B11
BOLT 2, STUD, 6X32	1					4	92900-05032-0E	2532687	TENSIONER         10         B5           THERMOSTAT         40         C8
BOLT, STUD, 6X50	1	5					90063-235-000	0171454	TRANSMISSION         36         C6           VALVE         8         B4
BOLT, STUD, 6X45		5				4	92700-06045-0E	0167163	WATER PIPE
17 SCREW, PAN, 5x8	1	5				1	93500-05008-0G	0331363	
18 SCREW, PAN, 5x28		5				4	93500-05028-0G	0923821	
19 PIN A, DOWEL, 8x14	1	5					94301-08140	0069310	
20 PIN A, DOWEL, 12X20		5					94301-12200	0165324	
21 PLUG, SPARK (DPR7EA-9 NGK)		5					98069-57916	1103076	
PLUG, SPARK (X22EPR-U9 ND)		5			الله وي اليرية عن ياد الر		98069-57926	1096817	
PLUG, SPARK (DPR8EA-9 NGK)	1	5			#3#456E	2	98069-58916	1:03084	
PLUG, SPARK (X24EPR-U9 ND)	1	5				2	98069-58926	1096825	
PLUG, SPARK (DPR9EA-9 NGK)		5			*****	(2)	98069-59916	1103092	
PLUG, SPARK (X27EPR-U9 ND)		5			# 14 # 24 <b>#</b> # 14		98069-59926	1096833	
						Ē	AMERICAN HONDA MOTOR	R CO., LTD. 1993 7	

#### GRID

**B**3

Image: Serie Line Serie Serie Line Serie Line Serie Line Serie Line	CAMSHAFT • VALVE				4 = VF700S'84 5 = VF700S'85	V V F F	A			CONTENTS
1       1			s-CCC		Ref. BLOCK NO. E-3	0 0 S S 8 8 4 5	4 D I	ENGINE SERIAL NUMBER E	HONDA	ALTERNATOR
	4 = VF700S'B4       V       V       F       A         5 = VF700S'B4       V       V       F       A         6 = VF700S'B5       7       7       A       B       B       C         0       0       S       S       C       C       B       B       C       C       A       S       B       C       C       C       A       S       S       C       C       A       S       S       C       C       A       S       S       C       C       A       S       S       C       C       A       S       C       C       A       S       C       C       A       S       C       C       A       S       C       C       A       S       C       A       S       C       C       A       S       C       A       S       C       A       S       C       A       S       C       A       S       C       A       S       C       A       S       C       A       S       C       A       S       C       A       S       C       A       S       C       A       S       C       A       S	SERIAL NUMBER         F           FROM         TO         C            11	<ul> <li>PART NUMBER</li> <li>12209-422-005</li> <li>14111-MB0-870</li> <li>14111-MB0-872</li> <li>14111-MB0-873</li> <li>14111-MB0-873</li> <li>14121-MB0-870</li> <li>14121-MB0-872</li> <li>14121-MB0-873</li> <li>14121-MB0-874</li> <li>14131-MB0-872</li> <li>14131-MB0-873</li> <li>14131-MB0-873</li> <li>14131-MB0-873</li> <li>14131-MB0-874</li> <li>14131-MB0-873</li> <li>14131-MB0-874</li> <li>14131-MB0-873</li> <li>14131-MB0-874</li> <li>14131-MB0-873</li> <li>14131-MB0-874</li> <li>14131-MB0-870</li> <li>14131-MB0-870</li> <li>14131-MB0-870</li> <li>14131-MB0-870</li> </ul>	HONDA CODE 0688887 1789239 1876317 2017085 2048577 1789247 1876325 2017093 2044246 1789254 1876333 2017101 2044253 1789262 1876341	5 CAMSHAFT COMP., RR. EX. 6 ARM, VALVE ROCKER 7 SHAFT, VALVE ROCKER ARM 8 VALVE, IN. 9 VALVE, EX. 10 SPRING, VALVE OUTER 11 SPRING, VALVE OUTER 12 RETAINER, VALVE SPRING 13 SEAT, VALVE SPRING OUTER 14 SEAT, VALVE SPRING OUTER 15 COTTER, VALVE SPRING INNER 15 COTTER, VALVE 16 SCREW, TAPPET ADJUSTING 17 NUT, TAPPET ADJUSTING 18 WASHER, WAVE, 12MM	4 5 4 5 4 5 4 5 4 5 4 5 4 5 4 5 4 5 4 5		1          8          8          8          10	PART NUMBER         CODE           1411-MB0-874         2044261           14611-MB0-000         1241595           14631-KE8-000         1289271           14711-MB2-000         1426915           14721-MB2-000         1426999           14751-MB1-871         1724293           14761-MB1-871         1724301           14775-422-000         0689018           14776-MB0-770         1289420           14781-MB4-000         1416932           90002-MB1-870         1724319           90402-428-000         0684878	CARBURETOR LINK

VF700S'84 ENGINE NO.; RC22E-2002575 TO 2006097 VF700S'84 FRAME NO.; RC221-EM000006 TO EM001081 VF700S'85 ENGINE NO.; RC22E-2100001 TO 2103285 VF700S'85 FRAME NO.; RC221-FM100001 TO FM100863

GRID

**B4** 

	IEF	2						
		-3		20 22 0 13 25 - 0 13 25 - 0		10- 15- 15- 16- 16- 3		-14 -14 -25
4 = VF700S'84	Tv	V	<b></b>			<b></b>	r	E14MBOF04
5 = VF700S'85	VF700S	F700S	A R E A			Q T		
	IS	5						
Ref. BLOCK NO. E-4	8	8	COD		Sine NUMBER	Y R		HÜNDA
-101.	8	8	0			Y	PART NUMBER	HÜNDA CODE
NO. DESCRIPTION 1 SPROCKET, CAM	8	8 5	0 D	SERIAL	NUMBER	Y R E	PART NUMBER 14321-MB0-000	
NO. DESCRIPTION 1 SPROCKET, CAM 2 CHAIN, CAM	8 4 4	8 5 5 5	0 D	SERIAL	NUMBER	Y R E Q		CODE
No.       DESCRIPTION         1 SPROCKET, CAM	8 4 4 4	8 5 5 5	0 D	SERIAL	NUMBER	Y R E Q 4 2	14321-MB0-000 14401-MB0-003	CODE 1241405 1241413
NO. DESCRIPTION 1 SPROCKET, CAM 2 CHAIN, CAM	8 4 4 4	8 5 5 5	0 D	SERIAL	NUMBER	Y R E Q 4	14321-MB0-000 14401-MB0-003 14510-MB0-870	CODE 1241405 1241413 1708049
NO. DESCRIPTION 1 SPROCKET, CAM 2 CHAIN, CAM 3 BRACKET ASSY., CAM CHAIN TENSIONER BRACKET ASSY., CAM CHAIN	8 4 4 4	8 5 5 5 5	0 D	SERIAL	NUMBER TO 	Y R E Q 4 2 2	14321-MB0-000 14401-MB0-003	CODE 1241405 1241413
NO. DESCRIPTION 1 SPROCKET, CAM 2 CHAIN, CAM 3 BRACKET ASSY., CAM CHAIN TENSIONER	8 4 4 4	8 5 5 5 5	0 D	SERIAL	TO TO  2103596	Y R E Q 4 2 2 2 2 2	14321-MB0-000 14401-MB0-003 14510-MB0-870 14510-MB0-870 14510-MK3-000	CODE 1241405 1241413 1708049 1708049 2017184
NO. DESCRIPTION 1 SPROCKET, CAM 2 CHAIN, CAM 3 BRACKET ASSY., CAM CHAIN TENSIONER BRACKET ASSY., CAM CHAIN TENSIONER	8 4 4 4 4 4 4	8 5 5 5 5	0 D	SERIAL	NUMBER TO 	Y R E Q 4 2 2 2	14321-MB0-000 14401-MB0-003 14510-MB0-870 14510-MB0-870	CODE 1241405 1241413 1708049 1708049
NO. DESCRIPTION 1 SPROCKET, CAM 2 CHAIN, CAM 3 BRACKET ASSY., CAM CHAIN TENSIONER BRACKET ASSY., CAM CHAIN	8 4 4 4 4 4 4	8 5 5 5 5	0 D	SERIAL	TO TO  2103596	Y REQ 4 2 2 2 2 2	14321-MB0-000 14401-MB0-003 14510-MB0-870 14510-MB0-870 14510-MK3-000 14510-MK3-000	CODE 1241405 1241413 1708049 1708049 2017184 2017184
NO. DESCRIPTION 1 SPROCKET, CAM 2 CHAIN, CAM 3 BRACKET ASSY., CAM CHAIN TENSIONER BRACKET ASSY., CAM CHAIN TENSIONER BRACKET ASSY., CAM CHAIN TENSIONER	844 444 444 444 444	85 55 55 5 5 5	0 D	SERIAL	TO TO  2103596	Y R E Q 4 2 2 2 2 2	14321-MB0-000 14401-MB0-003 14510-MB0-870 14510-MB0-870 14510-MK3-000	CODE 1241405 1241413 1708049 1708049 2017184
NO. DESCRIPTION 1 SPROCKET, CAM 2 CHAIN, CAM 3 BRACKET ASSY., CAM CHAIN TENSIONER BRACKET ASSY., CAM CHAIN TENSIONER BRACKET ASSY., CAM CHAIN TENSIONER	8 4 4 4 4 4 4 4 4 4	85 55 55 55 55 55 55	0 D	SERIAL	TO TO 2103596 2103596 2103596	Y REQ 4 2 2 2 2 2 2 2 2 2 2 2 2 2 2 2	14321-MB0-000 14461-MB0-003 14510-MB0-870 14510-MB0-870 14510-MK3-000 14510-MK3-000 14510-MB0-871 14510-MB0-871	CODE 1241405 1241413 1708049 1708049 2017184 2017184 1961861 1961861
ABI. NO. DESCRIPTION 1 SPROCKET, CAM 2 CHAIN, CAM 3 BRACKET ASSY., CAM CHAIN TENSIONER BRACKET ASSY., CAM CHAIN TENSIONER BRACKET ASSY., CAM CHAIN TENSIONER		85 55 55 55 55 55 55 55 55	0 D	SERIAL	TO TO 2103596 2103596 2103596	Y RECQ 4 2 2 2 2 2 2 2 2 2 2 2 2 2 2 2 2	14321-MB0-000 14461-MB0-003 14510-MB0-870 14510-MB0-870 14510-MK3-000 14510-MK3-000 14510-MB0-871 14510-MB0-871	CODE 1241405 1241413 1708049 1708049 2017184 2017184 1961861 1961861 2246999
NO. DESCRIPTION 1 SPROCKET, CAM 2 CHAIN, CAM 3 BRACKET ASSY., CAM CHAIN TENSIONER BRACKET ASSY., CAM CHAIN TENSIONER BRACKET ASSY., CAM CHAIN TENSIONER BRACKET ASSY., CAM CHAIN TENSIONER BRACKET ASSY., CAM CHAIN	8 4 4 4 4 4 4 4 4 4	85 55 55 55 55 55 55 55 55	0 D	SERIAL	TO TO 2103596 2103596 2103596	Y REQ 4 2 2 2 2 2 2 2 2 2 2 2 2 2 2 2	14321-MB0-000 14461-MB0-003 14510-MB0-870 14510-MB0-870 14510-MK3-000 14510-MK3-000 14510-MB0-871 14510-MB0-871	CODE 1241405 1241413 1708049 1708049 2017184 2017184 1961861 1961861
NO. DESCRIPTION 1 SPROCKET, CAM 2 CHAIN, CAM 3 BRACKET ASSY., CAM CHAIN TENSIONER BRACKET ASSY., CAM CHAIN TENSIONER BRACKET ASSY., CAM CHAIN TENSIONER	B 4 4 4 4 4 4 4 4 4 4 4 4 4 4 4 4 4 4 4	85 5 5 5 5 5 5 5 5 5 5 5 5 5 5 5 5 5 5	0 D	SERIAL	NUMBER           TO           2103596           2103596           2103596           2103596           2103596	Y RECQ 4 2 2 2 2 2 2 2 2 2 2 2 2 2 2 2 2 2 2	14321-MB0-000 14461-MB0-003 14510-MB0-870 14510-MB0-870 14510-MK3-000 14510-MK3-000 14510-MB0-871 14510-MB0-871 14510-MB0-872 14510-MB0-872 14510-MB0-873	CODE 1241405 1241413 1708049 1708049 2017184 2017184 1961861 1961861 1961861 2246999 2246999 22737831
No. DESCRIPTION 1 SPROCKET, CAM 2 CHAIN, CAM 3 BRACKET ASSY., CAM CHAIN TENSIONER BRACKET ASSY., CAM CHAIN TENSIONER BRACKET ASSY., CAM CHAIN TENSIONER BRACKET ASSY., CAM CHAIN TENSIONER BRACKET ASSY., CAM CHAIN TENSIONER	84 4 4 4 4 4 4 4 4 4 4 4	85 5 5 5 5 5 5 5 5 5 5 5 5 5 5 5 5 5 5	0 D	SERIAL	TO TO 2103596 2103596 2103596	Y RECQ 4 2 2 2 2 2 2 2 2 2 2 2 2 2 2 2 2 2 2	14321-MB0-000 14461-MB0-003 14510-MB0-870 14510-MB0-870 14510-MK3-000 14510-MK3-000 14510-MB0-871 14510-MB0-871 14510-MB0-872 14510-MB0-372	CODE 1241405 1241413 1708049 1708049 2017184 2017184 1961861 1961861 1961861 2246999 2246999
No.       DESCRIPTION         1 SPROCKET, CAM	B 4 4 4 4 4 4 4 4 4 4 4 4 4 4 4 4 4 4 4	85 5 5 5 5 5 5 5 5 5 5 5 5 5 5 5 5 5 5	0 D	SERIAL	NUMBER           TO           2103596           2103596           2103596           2103596           2103596	Y RECQ 4 2 2 2 2 2 2 2 2 2 2 2 2 2 2 2 2 2 2	14321-MB0-000 14461-MB0-003 14510-MB0-870 14510-MB0-870 14510-MK3-000 14510-MK3-000 14510-MB0-871 14510-MB0-871 14510-MB0-872 14510-MB0-872 14510-MB0-873	CODE 1241405 1241413 1708049 1708049 2017184 2017184 1961861 1961861 1961861 2246999 2246999 22737831

4 = VF700S'84 5 = VF700S'85		VF7	F	A						CONTENTS
		0000000	005	R E A			Q T Y			TITLE         PAGE G           ALTERNATOR         18 B           CAM CHAIN         10 B           CAMSHAFT         8 B
Ref. BLOCK	NO. E-4	8	8 5	C 0		gine Number	R			CARBURETOR ASSY 44 C
lo. DESCRIPTI	N	4	5	DE	FROM	TO	E Q	PART NUMBER	HONDA	CARBURETOR COMPONENT 48 C CARBURETOR LINK
3 BRACKET ASSY., CAM CH	TN .	$\top$								CLUTCH
TENSIONER							2	14510-MNO-000	2524320	CRANKCASE COVER A 13 B CRANKSHAFT
			5		********	2103596	2	14510-MN0-000	2524320	CROSS SHAFT
4 SPRING, TENSIONER	•••••••	4	5				2	14514-MB0-000	1241447	CYLINDER HEAD COVER 2 B
5 TENSIONER, CAM CHAIN	••••••	4	5				2	14515-MB0-000	1241454	CYLINDER HEAD, RR 6 B
TENSIONER, CAM CHAIN	•••••	4	5				2	14515-MB0-010	2247005	GASKET KIT A
6 GUIDE COMP. A, CAM CHA	N	4	5				1	14520-MB0-000	1241488	GEARSHIFT DRUM
7 BOLT, CAM CHAIN GUIDE		4	5				1	14521-MB0-000	1241496	OIL PAN
8 GUIDE A, CAM CHAIN		4	5				1	14522-MB0-003	1241504	PISTON
9 TUBE, TENSIONER SPRIN		4	5				2	14525-MB0-010	1707785	STARTER CLUTCH 16 E
TUBE, TENSIONER SPRIN		4	5			******	2	14525-MB0-020	2524353	STARTER MOTOR
0 PIN, 8x43.2		4	5				2	14526-MB0-000	1241520	THERMOSTAT
1 HOLDER ASSY. A, CAM CH	IN									VALVE
TENSIONER		4	5		*******	******	1	14530-MB0-000	1241538	WATER PUMP 20 E
2 PIN A, ARM		4	5			******	2	14533-MB0-000	1241546	
3 HOLDER ASSY. B, CAM CH										
TENSIONER						******	1	14540-MB0-870	1724327	
4 GUIDE B, CAM CHAIN		1	5			*******	2	14541-MB0-000	1241561	
IS ARM COMP., CAM CHAIN T	NSIONER	4	5				2	14550-MB0-870	1708056	
ARM COMP., CAM CHAIN T	NSIONER	4	5				2	14550-MB0-871	2247021	
6 BRACKET COMP., CAM CH	EN	.								
TENSIONER HOLDER .		4	5		*******	*******	2	14560-MB0-870	1780956	
BRACKET COMP., CAM CH/ TENSIONER HOLDER .	[N	4	5				2	14560-MB0-871	2011245	
BRACKET COMP., CAM CH			-				5	14200-MD0-011	2011245	
TENSIONER HOLDER .	 . <i></i>	4	5				2	14560-MB0-872	2247039	
BRACKET COMP., CAN CH	[N									
TENSIONER HOLDER .	•••••	4			******		2	14560-MB0-873	2585362	
7 BOLT, UBS, 7X15			1				8	90026-ME9-000	1370915	
BOLT, UBS, 7x15							8	90026-1918-000	2566990	
8 WASHER, 8MM	••••	4	5				2	90405-463-000	0886168	
19 WASHER, 6MM	• • • • • • • • • • • •	4	5				2	90485-KE8-000	1768571	
20 WASHER, 7MM		4	5				1	90486-MB0-000	1243658	
21 FIN, SPECIAL LOCK, 6M	•••••	4	5				2	90704-MB0-000	1243740	
22 PIN, LOCK, 6MM		4	5				1	94251-06000	0058487	

VF700S'84 ENGINE ND.; RC22E-2000008 TO 2005978 VF7005'84 FRAME NO.; RC220-EM000007 TO EM005012 VF7005'84 ENGINE NO.; RC22E-2002575 TO 2006097 VF700S'84 FRAME NO.; RC221-EM000006 TO EM001081

VF700S'85 ENGINE ND.; RC22E-2100001 TO 2103668 VF700S'85 FRAME NO.; RC220-FM100001 TO FM102800 VF7005'85 ENGINE ND.; RC22E-2100001 TO 2103285 VF700S'85 FRAME ND.; RC221-FM100001 TO FM100863

**B**5

CAM CHAIN • TENSIONER	RIGHT CRANKCASE COVER	
	NIGHT CHANKCASE COVER	CONTENTS
= 1 + 1 + 1 + 1 + 1 + 1 + 1 + 1 + 1 + 1	The second secon	TITLE         PAGE GRID           ALTERNATOR         18         BS           CAM CHAIN         10         B5           CAMSHAFT         8         B4           CARBURETOR ASSY         44         C10           CARBURETOR COMPONENT         48         C12           CARBURETOR LINK         44         C10           CLUTCH         14         B7           CRANKCASE COVER, L         20         B10           CRANKCASE COVER, R.         13         B6           CRANKCASE COVER, R.         13         B6           CRANKCASE COVER, R.         30         C3           CROSS SHAFT         42         C9           CYLINDER HEAD, FR         30         C3           CYLINDER HEAD, FR         3         B1           CYLINDER HEAD, RR         6         B3           GASKET KIT B         51         D1           GEARSHIFT DRUM         38         C7           OIL FU
4 = VF700S'84       5 = VF700S'85       V       V       V       P<	4 = VF700S'84       V       <	THERMOSTAT 40 C8 TRANSMISSION 36 C6 VALVE 8 B4 WATER PIPE 40 C8 WATER PUMP 20 B10

VF700S'84 ENGINE NO.; RC22E-2000008 TO 2005978 VF700S'84 FRAME NO.; RC220-EM000007 TO EM005012 VF700S'84 ENGINE NO.; RC22E-2002575 TO 2006097 VF700S'84 FRAME NO.; RC221-EM000006 TO EM001081

VF700S'85 ENGINE NO.; RC22E-2100001 TO 2103668 VF700S'85 FRAME NO.; RC220-FM100001 TO FM102800 VF700S'85 ENGINE NO.; RC22E-2100001 TO 2103285 VF700S'85 FRAME NO.; RC221-FM100001 TO FM100863

**B6** 

							-	
		2						€¥CQ
4 = VF700S'84 5 = VF700S'85	VF7000	VF700S	A R E A			Q T Y		E14MB0E06
	8	8	co	ENG	BINE			
	4	5	DE	SERIAL I	TO	R E Q	PART NUMBER	
No. DESCRIPTION	4	5	D			E Q	PART NUMBER	CODE
1 SPROCKET, OIL PUMP DRIVE (26T)	4	5 5	D			Е Q 1	15131-MB0-000	CODE 1241645
Image: Description         1 SPROCKET, OIL PUMP DRIVE (26T)         2 DUTER COMP., CLUTCH	4	5 5 5	D			E Q 1 1	15131-мво-000 22100-мво-870	CODE 1241645 1781558
Io.       DESCRIPTION         1 SPROCKET, OIL PUMP DRIVE (26T)         2 OUTER COMP., CLUTCH         OUTER COMP., CLUTCH	44	5 5	D			E Q 1 1 1	15131-MB0-000 22100-MB0-870 22100-MB0-871	CODE 1241645 1781558 2155687
Join       DESCRIPTION         1 SPROCKET, OIL PUMP DRIVE (26T)         2 OUTER COMP., CLUTCH         OUTER COMP., CLUTCH         3 GUIDE, CLUTCH OUTER	444	5 5 5 5	D			E Q 1 1 1 1	15131-MB0-000 22100-MB0-870 22100-MB0-871 22116-MB0-000	CODE 1241645 1781558 2155687 1242536
No.       DESCRIPTION         1 SPROCKET, OIL PUMP DRIVE (26T)         2 OUTER COMP., CLUTCH         OUTER COMP., CLUTCH         3 GUIDE, CLUTCH OUTER         4 CENTER, CLUTCH	4444	5 5 5 5 5	D			E Q 1 1 1 1 1 1 1 1 1 1 1 1 1 1 1 1 1 1	15131-MB0-000 22100-MB0-870 22100-MB0-871 22116-MB0-000 22120-MB1-770	CODE 1241645 1781558 2155687 1242536 1442144
Joint       DESCRIPTION         1 SPROCKET, DIL PUMP DRIVE (26T)          2 OUTER COMP., CLUTCH          DUTER COMP., CLUTCH          3 GUIDE, CLUTCH OUTER          4 CENTER, CLUTCH          CENTER, CLUTCH	4 4 4 4 4 4	5 5 5 5 5 5	D			E Q 1 1 1 1	15131-MB0-000 22100-MB0-870 22100-MB0-871 22116-MB0-000 22120-MB1-770 22120-MN0-000	CODE 1241645 1781558 2155687 1242536 1442144 2525442
I       DESCRIPTION         1       SPROCKET, OIL PUMP DRIVE (26T)         2       OUTER COMP., CLUTCH         OUTER COMP., CLUTCH         3       GUIDE, CLUTCH OUTER         4       CENTER, CLUTCH	444444	5 5 5 5 5 5 5 5	D			EQ 1 1 1 1 1 1	15131-MB0-000 22100-MB0-870 22100-MB0-871 22116-MB0-000 22120-MB1-770 22120-MN0-000 22201-MB0-003	CODE 1241645 1781558 2155687 1242536 1442144
DESCRIPTION         1 SPROCKET, OIL PUMP DRIVE (267)         2 OUTER COMP., CLUTCH         OUTER COMP., CLUTCH         3 GUIDE, CLUTCH OUTER         4 CENTER, CLUTCH         CENTER, CLUTCH         5 DISK, CLUTCH FRICTION	4444444	5 5 5 5 5 5 5 5 5	D			EQ 1 1 1 1 1 1 6	15131-MB0-000 22100-MB0-870 22100-MB0-871 22116-MB0-000 22120-MB1-770 22120-MN0-000 22201-MB0-003 22201-MB5-000	CODE 1241645 1781558 2155687 1242536 1442144 2525442 1242551 3143401
DESCRIPTION         1 SPROCKET, OIL PUMP DRIVE (26T)         2 OUTER COMP., CLUTCH         OUTER COMP., CLUTCH         3 GUIDE, CLUTCH OUTER         4 CENTER, CLUTCH         CENTER, CLUTCH         5 DISK, CLUTCH FRICTION         DISK, CLUTCH FRICTION	44444444	5 5 5 5 5 5 5 5 5 5 5 5	D			EQ 1 1 1 1 1 6 6	15131-MB0-000 22100-MB0-870 22100-MB0-871 22116-MB0-000 22120-MB1-770 22120-MN0-000 22201-MB0-003	CODE 1241645 1781558 2155687 1242536 1442144 2525442 1242551 3143401 2045615
DESCRIPTION         1 SPROCKET, OIL PUMP DRIVE (26T)         2 DUTER COMP., CLUTCH         0 UTER COMP., CLUTCH         3 GUIDE, CLUTCH OUTER         4 CENTER, CLUTCH         5 DISK, CLUTCH FRICTION	444444444	5 5 5 5 5 5 5 5 5 5 5 5 5 5 5	D		TO	EQ 1 1 1 1 1 6 5	15131-MB0-000 22100-MB0-870 22100-MB0-871 22116-MB0-000 22120-MB1-770 22120-MN0-000 22201-MB0-003 22201-MB5-000 22321-MG8-000	CODE 1241645 1781558 2155687 1242536 1442144 2525442 1242551 3143401
Image: Description         1       SPROCKET, OIL PUMP DRIVE (26T)         2       OUTER COMP., CLUTCH         0       UTER COMP., CLUTCH         3       GUIDE, CLUTCH OUTER         4       CENTER, CLUTCH OUTER         5       DISK, CLUTCH FRICTION         0       DISK, CLUTCH FRICTION         6       PLATE, CLUTCH         7       PLATE, CLUTCH PRESSURE	44444444444	5 5 5 5 5 5 5 5 5 5 5 5 5 5 5 5	D		TO	EQ 1 1 1 1 1 1 6 5 5	15131-MB0-000 22100-MB0-870 22100-MB0-871 22116-MB0-000 22120-MB1-770 22120-MN0-000 22201-MB0-003 22201-MB0-003 22221-MB8-000 22321-MG8-000 22321-283-000	CODE 1241645 1781558 2155687 1242536 1442144 2525442 1242551 3143401 2045615 0075705
NO.       DESCRIPTION         1 SPROCKET, OIL PUMP DRIVE (26T)          2 OUTER COMP., CLUTCH          OUTER COMP., CLUTCH          3 GUIDE, CLUTCH OUTER          4 CENTER, CLUTCH OUTER          5 DISK, CLUTCH FRICTION          DISK, CLUTCH FRICTION          6 PLATE, CLUTCH          7 PLATE B, CLUTCH          8 PIECE, CLUTCH JOINT          9 SPRING, CLUTCH	4 4 4 4 4 4 4 4 4 4 4 4 4 4 4 4 4 4 4 4	5 5 5 5 5 5 5 5 5 5 5 5 5 5 5 5 5 5 5	D		TO	EQ 1 1 1 1 1 1 6 5 5 1	15131-MB0-000 22100-MB0-870 22100-MB0-871 22116-MB0-000 22120-MB1-770 22120-MN0-000 22201-MB0-003 22201-MB0-003 22321-283-000 22321-283-000 22350-MB0-003	CODE 1241645 1781558 2155687 1242536 1442144 2525442 1242551 3143401 2045615 0075705 1242569 1242569
No.       DESCRIPTION         1 SPROCKET, OIL PUMP DRIVE (26T)          2 OUTER COMP., CLUTCH          OUTER COMP., CLUTCH          3 GUIDE, CLUTCH OUTER          4 CENTER, CLUTCH OUTER          5 DISK, CLUTCH FRICTION          DISK, CLUTCH FRICTION          6 PLATE, CLUTCH          7 PLATE B, CLUTCH          8 PIECE, CLUTCH JOINT          9 SPRING, CLUTCH	4 4 4 4 4 4 4 4 4 4 4 4 4 4 4 4 4 4 4 4	5 5 5 5 5 5 5 5 5 5 5 5 5 5 5 5 5 5 5	D		TO	EQ 1 1 1 1 1 6 5 5 1 1	15131-MB0-000 22100-MB0-870 22100-MB0-871 22116-MB0-000 22120-MB1-770 22120-MN0-000 22201-MB0-003 22201-MB0-003 22321-283-000 22350-MB0-003 22366-MB0-000	CODE 1241645 1781558 2155687 1242536 1442144 2525442 1242551 3143401 2045615 0075705 1242569 1242569 1242577 1242585
No.       DESCRIPTION         1 SPROCKET, OIL PUMP DRIVE (26T)         2 OUTER COMP., CLUTCH         OUTER COMP., CLUTCH         3 GUIDE, CLUTCH OUTER         4 CENTER, CLUTCH OUTER         5 DISK, CLUTCH FRICTION         DISK, CLUTCH FRICTION         6 PLATE, CLUTCH	444444444444	5 5 5 5 5 5 5 5 5 5 5 5 5 5 5 5 5 5 5	D		TO	EQ 1 1 1 1 1 1 6 6 5 5 1 1 5	15131-MB0-000 22100-MB0-870 22100-MB0-871 22116-MB0-000 22120-MB1-770 22120-MN0-000 22201-MB0-003 22201-MB0-000 22321-283-000 22350-MB0-003 22366-MB0-000 22401-MB0-000	CODE 1241645 1781558 2155687 1242536 1442144 2525442 1242551 3143401 2045615 0075705 1242569 1242569

4	F700S'84 F700S'85	V F 7	V F 7	AR						CONTENTS
	BLOCK NO. E-6	000 584	005 85	E A CO	EN( SERIAL	3INE NUMBER	Q T Y R			TITLE     PAGE     GRI       ALTERNATOR     18     B9       CAM CHAIN     10     B5       CAMSHAFT     8     B4       CARBURETOF     ASSY     44
Ref. No.	DESCRIPTION		5	DE	FROM	TO	EQ	PART NUMBER	HONDA CODE	CARBURETOR COMPONENT 48 C12 CARBURETOR LINK
13 COL	LAR, 25.2X7	4	5		******		1	90203-MB0-000	1243542	CLUTCH 14 B7 CRANKCASE COVER, L 20 B10
	HER, SPRING, 22MM		5		******		1	90432-MB0-000	1243583	CRANKCASE COVER, R. 13 B6 CRANKSHAFT
	HER, SPRING, 22MM		5				1	90432-MB0-010	2408615	CROSS SHAFT 42 C9 CYLINDER BLOCK 26 C1
15 WAS	HER, THRUST, 25MM	4	5			******	1	90459-MB0-000	1243641	CYLINDER HEAD COVER 2 B1 CYLINDER HEAD FR. 3 B1
16 WAS	HER, 6X19	4	5				5	90481-259-000	0040220	CYLINDER HEAD, RR. 6 B3 GASKET KIT A
17 BEA	RING, RADIAL BALL, 16003	4	5				1	91008-кк6-000	2043123	GASKET KIT B 51 D1 GEARSHIFT DRUM 38 C7
BEA	RING, RADIAL BALL, 16003	4	5				1	91008-362-000	0334854	OIL FILTER 23 B11 OIL PAN 23 B11
BEA	RING, RADIAL BALL, 16003	4	5				1	91010-нс0-003	2519544	OIL PUMP
18 BEA	RING, NEEDLE, 35X42X30 (TOYO)	4	5			****		91024 <b>-</b> MB0-003	1243807	PULSE ALTERNATOR 16 B8 STARTER CLUTCH 16 B8
BEA	RING, NEEDLE, 35X42X30 NIPPON)	4	5				1	0107/ MD0 00/		STARTER MOTOR 22 B11 TENSIONER 10 B5
	P, PISTON PIN, 15MM		-					91024-MB0-004	1243815	THERMOSTAT 40 C8 TRANSMISSION 36 C6
	T, FLANGE, 6X20						1	94601-15000	0156018	VALVE
	T, FLANGE, 6X20						-	95701-06020-08 95718-06020-08	2374759 1243997	WATER PUMP 20 B10
		-						•		
							i <u>ë</u> : <b>A</b>	MERICAN HONDA MOTOR O	CO, LTD. 1993 15	

VF7005'84 ENGINE ND.; RC22E-2000008 TO 2005978 VF7005'84 FRAME ND.; RC220-EM000007 TO EM005012 VF7005'84 ENGINE ND.; RC22E-2002575 TO 2006097 VF7005'84 FRAME ND.; RC221-EM000006 TD EM001081

VF700S'85 ENGINE NO.; RC22E-2100001 TO 2103668 VF700S'85 FRAME NO.; RC220-FM100001 TO FM102800 VF700S'85 ENGINE NO.; RC22E-2100001 TO 2103285 VF700S'85 FRAME NO.; RC221-FM100001 TO FM100863

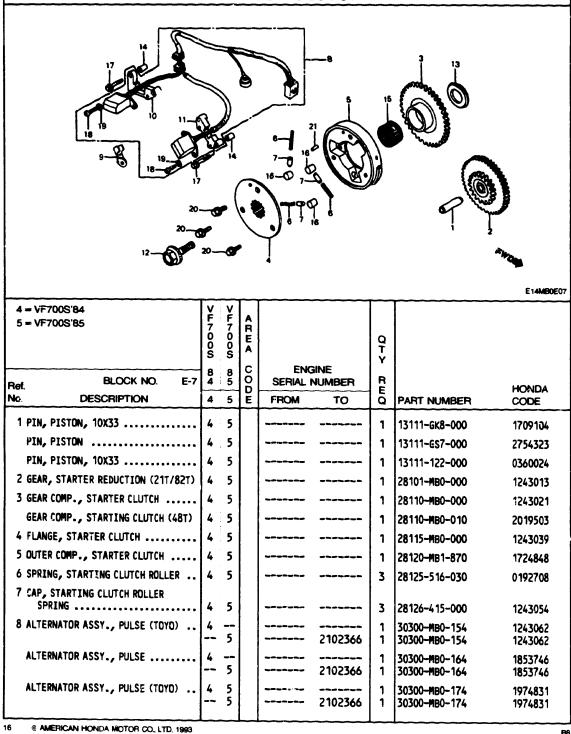
## **PULSE ALTERNATOR • STARTER CLUTCH**

VF700S'84 ENGINE NO.; RC22E-2000008 TO 2005978

VF700S'84 FRAME NO.; RC220-EM000007 TO EM005012

VF700S'84 ENGINE NO.; RC22E-2002575 TO 2006097

VF700S'84 FRAME NO.; RC221-EM000006 TO EM001081



VF700S'85 ENGINE NO.; RC22E-2100001 TO 2103668

VF700S'85 FRAME NO .; RC220-FM100001 TO FM102800

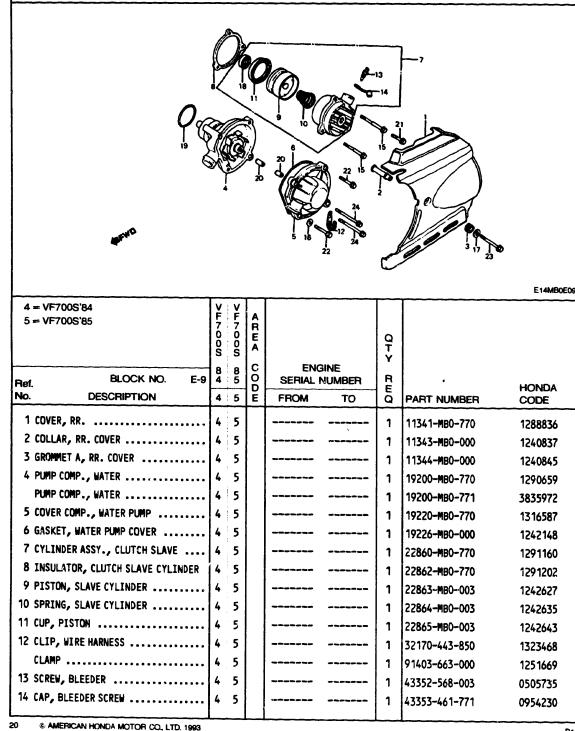
VF700S'85 ENGINE NO.; RC22E-2100001 TO 2103285

VF700S'85 FRAME ND.; RC221-FM100001 TO FM100863

4 = VF700S'84 5 = VF700S'85	V F	V F7	A						CONTENTS
	7 0 0 5	7 0 0 S	R E A						TITLE PAGE ALTERNATOR 14 CAM CHAIN 10
BLOCK NO. E-7	8	8 5	COD	ENC SERIAL	Sine Number	R		HONDA	CAMSHAFT CARBURETUR ASSY
do. DESCRIPTION	4	5	E	FROM	TO	ā	PART NUMBER	CODE	CARBURETOR LINK
8 ALTERNATOR ASSY., PULSE	4	5 5			2102366	1	30300-MJ4-405 30300-MJ4-405	3823937 3823937	CRANKCASE COVER, L
9 CLIP, PULSER WIRE	4	5				1	30301- <b>HB</b> 4-010	1708312	CROSS SHAFT 4 CYLINDER BLOCK 2
O STAY A, PULSE ALTERNATOR (TOYO	4	5			*******	1	30310-MB0-154	1243088	CYLINDER HEAD COVER
11 STAY B, PULSE ALTERNATOR (TOYO	4	5				1	30320-MB0-154	1243096	GASKET KIT A
2 BOLT, FLANGE, 12X45	4	5				1	90023-HA7-670	2104685	GASKET KIT B
BOLT, FLANGE, 12X4C	4	5				1	90023-428-000	0684803	OIL FILTER 23 OIL PAN 23
3 WASHER, THRUST	4	5			******	1	90510-107-720	1243682	OIL PUMP 22 PISTON 30
4 PIN, DOWEL, 8x8	4	5				4	90702-MB0-000	1243724	PULSE ALTERNATOR 10 STARTER CLUTCH 10
5 BEARING, NEEDLE, 30x35x17	4	5				1	91022-MB0-003	1243781	STARTER MOTOR 22
BEARING, NEEDLE, 30X35X17	4	5				1	91022-MB0-004	1243799	TENSIONER 11 THERMOSTAT 44
6 ROLLER, 15X13	4	5			******	3	91101-516-000	0192732	TRANSMISSION
7 BOLT-WASHER, 6X25	4	5			******	4	93401-06025-00	2866879	WATER PIPE
BOLT-WASHER, 6X25	4	5				4	93491-06025-00	0843441	
8 SCREW, PAN, 4x10	4	5			4040000	4	93500-04010-0н	0262964	
9 WASHER, SPRING, 4MM	4	5				4	94111-04800	0346114	
0 BOLT, FLANGE, 8x14	4	5			******	3	95700-08014-08	04 17949	
BOLT, FLANGE, 8x14	4	5			424-04U	3	95701-08014-08	2411015	
21 ROLLER, 6X15	4	5				1	96220-60150	1244011	
						Ē	MERICAN HONDA MOTOR	CO., LTD. 1993 17	

ALTERNATOR	
	4 = VF700S 84 $V$ $V$ $V$ $A$ $C$ $CONTENTS$ $5 = VF700S'85$ $F$ $7$ $7$ $R$ $Q$ $T$ $T$ $R$ $A$ $T$ $0$ $0$ $E$ $0$ $0$ $E$ $Q$ $T$ $T$ $R$ $A$ $T$ $R$ $0$ $0$ $S$ $S$ $A$ $Y$ $Y$ $A$ $T$ $R$ $A$ $A$ $R$ $R$ $B$ $S$ $S$ $A$ $Y$ $Y$ $A$ $R$ $A$ $R$ $C$ $C$ $A$ $R$ $R$ $C$ $C$ $C$ $R$ $R$ $C$ $C$ $C$ $R$ $R$ $C$ $C$ $R$ $R$ $R$ $C$ $C$ $R$ $R$ $R$ $C$ $C$ $C$ $R$ $R$ $R$ $C$ $C$ $R$ $R$ $R$ $C$ $C$ $R$
	8 CLAMP, ALTERNATOR CORD       4 5        1       31130-MB4-000       1434752       CRANKCASE COVER, L       20 B10         9 SWITCH ASSY., CHANGE       4 5        1       35759-MB0-700       1312719       CRANKCASE COVER, R
$\begin{array}{c ccccccccccccccccccccccccccccccccccc$	BOLT, FLANGE, 6X20       4       5        2       96001-06020-07       2479624       STARTER CLUTCH       16       BB         14       BOLT, FLANGE, 6X35       4       5        6       96000-06035-00       0799080       STARTER CLUTCH       16       BB         BOLT, FLANGE, 6X35       4       5        6       96001-06035-00       0799080       THERMOSTAT       40       CB         15       BOLT, FLANGE, 6X40       4       5        4       96000-06040-00       0782870       VALVE       8       B4         BOLT, FLANGE, 6X40       4       5        4       96001-06040-00       2106037       VALVE       8       B4
1 COVER, ALTERNATOR       4 5        1 11631-MB0-000       1240878         COVER, ALTERNATOR       4 5        1 11631-MB0-000       1240878         2 GASKET, ALTERNATOR COVER       4 5        1 11631-MB0-505       3419470         2 GASKET, ALTERNATOR COVER       4 5        1 11636-MB0-000       1240886         3 COVER, INDICATOR SWITCH       4 5        1 11641-MB0-000       1240894         4 GASKET, INDICATOR SWITCH COVER       4 5        1 11642-MB0-000       1240894         5 ALTERNATOR ASSY.       4 5        1 31100-MB0-871       1876622	
6 ROTOR COMP.       4        1 31110-MB0-870       1781681         ROTOR COMP.        5        1 31110-MB0-871       1876630         7 STATOR COMP. (HITACHI)       4        2005653       1 31120-MB0-015       1781699         STATOR COMP. (HITACHI)       4        2005653       1 31120-MB0-025       1837525         STATOR COMP. (HITACHI)       4        2005653       1 31120-MB0-025       1837525         STATOR COMP.       4        1 31120-MB0-405       4059465          5        1 31120-MB0-405       4059465          7       1 31120-MB0-405       4059465       4059465	
STATOR COMP.       4        2005653       1       31120-MB0-415       4186912         1       31120-MB0-415       4186912       1       31120-MB0-415       4186912         18	© AMERICAN HONDA MOTOR CO., LTD. 1993 19
VF700S'84 FRAME ND.; RC221-EM000006 TO EM001081 VF700S'85 FRAME ND.; RC221-FM100001 TO FM100863	GRID <b>B9</b>

## LEFT CRANKCASE COVER • WATER PUMP



VE700S'84 ENGINE NO + DC22E=2000008

VF700S'84 ENGINE NO.; RC22E-2000008 TO 2005978 VF700S'84 FRAME NO.; RC220-EM000007 TO EM005012 VF700S'84 ENGINE NO.; RC22E-2002575 TO 2006097 VF700S'84 FRAME NO.; RC221-EM000006 TO EM001081

VF700S'85 ENGINE NO.; RC22E-2100001 TO 2103668 VF700S'85 FRAME NO.; RC220-FM100001 TO FM102800 VF700S'85 ENGINE NO.; RC22E-2100001 TO 2103285 VF700S'85 FRAME NO.; RC221-FM100001 TO FM100863 **B**10

4 = VF	-700S'84	Tv	V F	<u> </u>	1		<u> </u>	T		
	F700S'85	F 7	7	Â						CONTENTS
		0	Ō	EA			Q T			ALTERNATOR 18 B9
		s	, -	c	ENC	BINE	Ý			CAM CHAIN
Ref.	BLOCK NO. E-	9 4		lõ.		NUMBER	RE		HONDA	CARBURETOR ASSY 44 C1.9 CARBURETOR COMPONENT 48 C12
No.	DESCRIPTION	4	5		FROM	то	ā	PART NUMBER	CODE	CARBURETÓR LINK 44 C10 CLUTCH 14 B7
15 BOL	T, FLANGE, 6X55	. 4	: 5			مريد وي خامه الدين	2	90051-MB0-000	1243492	CRANKCASE COVER, L 20 B10 CRANKCASE COVER, R 13 B6
16 WASI	HER, 11MM	. 4	5				1	90425-300-000	0189795	CRANKSHAFT
17 WASI	HER, RR. COVER GROMMET	. 4	<sup>:</sup> 5				1	90439-MB0-000	1243591	CYLINDER BLOCK
18 OIL	SEAL, 8x18x5 (NISSIN)	. 4	5				1	91209-MB0-003	1243872	CYLINDER HEAD, FR
19 O-R	ING, 32.95X2.62 (ARAI)	. 4	5				1	91302-MB0-013	1435114	GASKET KIT A
20 PIN	A, DOWEL, 8x14	. 4	5			******	2	94301-08140	0069310	GEARSHIFT DRUM
21 BOL	T, FLANGE, 6X22	. 4	5				1	96000-06022-00	0811034	OIL FILTER
BOL	T, FLANGE, 6X22	. 4	5			******	1	96001-06022-00	2112191	OIL PUMP
	T, FLANGE, 6X28		:			******	2	96000-06028-00	0799072	PULSE ALTERNATOR 16 B8 STARTER CLUTCH 16 B8
BOLT	T, FLANGE, 6X28	.   4	5			*******	2	96001-06028-00	2106003	STARTER MOTOR         22         B11           TENSIONER         10         B5
	T, FLANGE, 6X60		5			*******	1	96000-06060-07	1244003	THERMOSTAT         40         C8           TRANSMISSION         36         C6
BOLT	T, FLANGE, 6X60	•   4	5			*****	1	96001-06060-07	2831659	VALVE
	T, FLANGE, 6X70		5			******	2	96000-06070-00	0807438	WATER PUMP 20 B10
BOL	T, FLANGE, 6X70	. 4	5				2	96001-06070-00	2112233	
							l			
			1							
									1	
L			- <u>-</u>	L	L			MERICAN HONDA MOTOR	CO, LTD. 1993 21	

STARTER MOTOR	OIL FILTER • OIL PAN • OIL PUMP
Perposes of Provide a state of the provide of the p	
$\begin{array}{c ccccccccccccccccccccccccccccccccccc$	$\begin{array}{c ccccccccccccccccccccccccccccccccccc$
No. DESCRIPTION 4 5 E FROM TO Q PART NUMBER CODE	Ref.     BLOCK NO.     E-11     4     5     O     SEHIAL NUMBER     E       No.     DESCRIPTION     4     5     E     FROM     TO     Q     PART
1 MOTOR ASSY., STARTER	1 PAN, OIL
MOTOR ASSY., STARTER	PAN, OIL 4 5 1 11210
2 TERMINAL SET, BRUSH 4 5 1 31201-KG7-000 1718576	PAN, OIL 4 5 1 11210
TERMINAL SET, BRUSH         4         5          1         31201-MA6-000         1243153	2 GASKET, OIL PAN
3 SPRING, CARBON BRUSH	3 PUMP ASSY., OIL
4 SCREW, PAN, 5X115	PUMP ASSY., OIL
5 HOLDER SET, BRUSH	4 SPROCKET, OIL PUMP DRIVEN (25T)         4         5          1         15134           5 CHAIN, OIL PUMP          4         5          1         15134
HOLDER SET, BRUSH	5 CHAIN, OIL PUMP         4         5          1         15136           6 PIPE, OIL STRAINER         4         5          1         15157
6 RING, SEAL       4 5        2 31207-179-711       1063858         7 NUT-WASHER, 6MM       4 5        2 90071-MB0-000       1243534	b         Fife, off strainer         4         5          1         1515           b         Strainer, off          1         1515         1515
	8 GASKET, OIL STRAINER
	9 VALVE ASSY., RELIEF
	10 FILTER, OIL
	FILTER, OIL
	11 PIPE, OIL 4 5 1 1551
BULI, FLANGE, 6X25	12 BOSS, OIL FILTER 4 5 1 90019
22 © AMERICAN HONDA MOTOR CO., LTD. 1983	
VE7005'84 ENGINE NO. + RC22E-2000008 TO 2005078 VE7005185 ENGINE NO. + DC22E 2400004 TO 2407//0	© AMERICA

CONTENTS	S		
		GRID	
ALTERNATOR			
CAM CHAIN	10	<b>B</b> 5	
CAMSHAFT	8	B4	
		C10	
CARBURETOR COMPONENT			
CARBURETOR LINK			
	14		
CRANKCASE COVER, L			
	13		
CRANKSHAFT	30		
	42		
CYLINDER BLOCK			
CYLINDER HEAD COVER	2		
CYLINDER HEAD, FR		B1	
CYLINDER HEAD, RR		B3	
GASKET KIT A			
	51		
	38		
	23		
	23		
	_	B11	
PISTON	30		
PULSE ALTERNATOR	16		
STARTER CLUTCH	16		
STARTER MOTOR	22		
TENSIONER	10		
	40		
	36		
	8	84 00	
WATER PIPE	40 20	C8	
	20	B10	

E14MB0E11

HONDA

1240787

2088789

2016657

144 1724 124 1637

2017317

1780964

1241660

124 1678

1241686

0716191

1416064

1689611

3481355

1241710

1243435

CODE

VF700S'84 ENGINE NO.; RC22E-2000008 TO 2005978 VF700S'84 FRAME NO.; RC220-EM000007 TO EM005012 VF700S'84 ENGINE NO.; RC22E-2002575 TO 2006097 VF700S'84 FRAME NO.; RC22E-EM000006 TO EM001081

VF700S'85 ENGINE ND.; RC22E-2100001 TO 2103668 VF700S'85 FRAME ND.; RC220-FM100001 TO FM102800 VF700S'85 ENGINE ND.; RC22E-2100001 TO 2103285 VF700S'85 FRAME ND.; RC221-FM100001 TO FM100863 © AMERICAN HONDA MOTOR CO, LTD. 1993 23

15

PART NUMBER

11210-MB0-000

11210-MB0-010

11210-MK3-000

11315-MB0-010

15100-MB0-000 15100-MB0-010

15134-MB0-010

15136-MB0-003

15151-MB0-000

15153-MB0-000

15154-425-000

15220-MB0-010

15410-MJ0-003

15410-MJ0-004

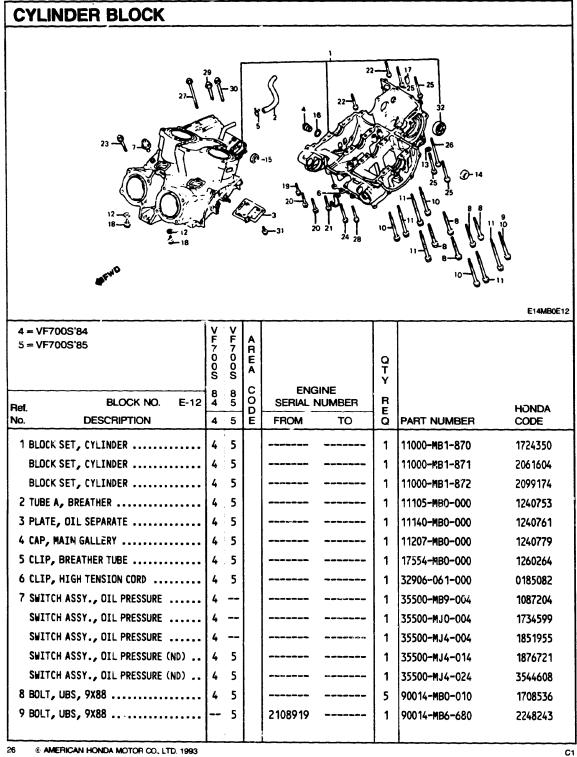
15511-MB0-000

90019-MB0-000

B11

OIL FILTER • OIL PAN • OIL PUMP	4 = VF700S'84 V V F F A	]
	5 = VF700S'85	
12		
	Ref. BLOCK NO. E-11 4 5 0 SERIAL NUMBER R HONDA	
23-0 0-19	No. DESCRIPTION 4 5 E FROM TO Q PART NUMBER CODE	
	23 PIN, DOWEL, 8X14 5 1 90501-MB0-000 1852391	]
	24 BOLT, FLANGE, 6X45 4 5 1 95700-06045-00 0687830	
	BOLT, FLANGE, 6X45	
	BOLT, FLANGE, 6X45	i i
	25 BOLT, FLANGE, 6X70	
	BOLT, FLANGE, 6X70	
	26 BOLT, FLANGE, 6X28	
	BOLT, FLANGE, 6X28	
E14MB0E11		
4 = VF700S'84 V V		
$\begin{array}{c ccccccccccccccccccccccccccccccccccc$		
BLOCK NO.     E-11     BLOCK NO.     E-11     E       Ref.     BLOCK NO.     E-11     E     HONDA		
No. DESCRIPTION 4 5 E FROM TO Q PART NUMBER CODE		
13 BOLT, HEX., 6X16		
14 WASHER, 6X2.3		
15 PIN, KNOCK, 8x14		
16 D-RING, 14.6X3.7 (ARAI)		
17 O-RING, 18.5X2.4 (ARAI)		
18 O-RING, 14.7X2.2 (ARAI)		
O-RING, 14.8X2.2		
19 D-RING, 7.7X2.3 (ARAI)		
O-RING, 7.8X2.2		
O-RING, 7.8X2.2 (ARAI)		
20 BOLT, DRAIN PLUG, 12MM         4         5          1         92800-12000         0053975		
21 WASHER, DRAIN PLUG, 12MM 4 5 1 94109-12000 0171868		
22 PIN, SPLIT, 2.0X25		
PIN, COTTER, 2.0X32 4 5 1 94201-20320 0145607		
PIN, SPLIT, 2.0X35		
23 PIN A, DOWEL, 8X14 4 1 94301-08140 0069310		
24 © AMERICAN HONDA MOTOR CO., LTD. 1983		
Diz	© AMERICAN HONDA MCTOR CO., LTD. 1993	25
VF700S'84 FRAME ND.; RC220-EM000007 TO EM005012 VF700S'85 FRAME ND.; RC220-FM100G01 TO FM102800		
VF700S'84 ENGINE ND.; RC22E-2002575 TO 2006097 VF700S'85 ENGINE ND.; RC22E-2100001 TO 2103285 VF700S'84 FRAME ND.; RC221-EM000006 TO EM001081 VF700S'85 FRAME ND.; RC221-FM100001 TO FM100863		

CAMSHAFT         8         84           CARBURETOR ASSY.         44         C1           CARBURETOR COMPONENT         48         C1           CARBURETOR LINK         44         C1           CARBURETOR LINK         44         C1           CRANKCASE COVER, L.         20         B1           CRANKCASE COVER, R.         13         B6           CRANKSHAFT         30         C3           CROSS SHAFT         42         C9           CYLINDER BLOCK         26         C1           CYLINDER HEAD COVER         2         B1           CYLINDER HEAD, FR         6         B3           GASKET KIT B         51         D1           GEARSHIFT DRUM         38         C7           OIL FILTER         23         B1           OIL PAN         23         B1           OIL PAN         30         C3           PUISE ALTERNATOR         16         B8           STARTER MOTOR         22         B1           TENSIONER         10         B5           THERMOSTAT         40         C8           VALVE         8         84	ALTERNATOR	
CAM CHAIN       10       B5         CAMSHAFT       8       B4         CARBURETOR ASSY.       44       C1         CARBURETOR COMPONENT       48       C1         CARBURETOR COMPONENT       48       C1         CARBURETOR LINK       44       C1         CARBURETOR LINK       44       C1         CLUTCH       14       B7         CRANKCASE COVER, L       20       B1         CRANKCASE COVER, R.       13       B6         CRANKSHAFT       30       C3         CROSS SHAFT       42       C9         CYLINDER BLOCK       26       C1         CYLINDER HEAD, FR.       3       B1         CYLINDER HEAD, FR.       3       B1         CYLINDER HEAD, RR       6       B3         GASKET KIT B       51       D1         GEARSHIFT DRUM       38       C7         OIL FAN       23       B1         OIL PAN       23       B1         OIL PAN       23       B1         OIL PAN       23       B1         OIL PUMP       23       B1         PULSE ALTERNATOR       16       B8         STA	CAM CHAIN	
CARBURETOR ASSY.       44       C1         CARBURETOR COMPONENT       48       C1         CARBURETOR LINK       44       C1         CARBURETOR LINK       44       C1         CARBURETOR LINK       44       C1         CRANKCASE COVER, L       20       B1         CRANKCASE COVER, R.       13       B6         CRANKCASE COVER, R.       13       B6         CRANKSHAFT       30       C3         CYLINDER BLOCK       26       C1         CYLINDER HEAD, FR.       3       B1         OIL FILTER       23       B1         OIL FILTER       23       B1         OIL FILTER       23       B1         OIL PAN       23       B1         OIL PUMP       23       B1         OIL PUMP       23       B1         OIL PUMP       23       B1         OIL PUMP       24       B1 <td></td> <td>10 B5</td>		10 B5
CARBURETOR COMPONENT       48         CARBURETOR LINK       44         CARBURETOR LINK       44         CARBURETOR LINK       44         CTANKCASE COVER, L       20         CRANKCASE COVER, R.       13         CRANKCASE COVER, R.       13         CRANKCASE COVER, R.       30         CROSS SHAFT       42         CYLINDER BLOCK       26         CYLINDER HEAD, FR.       3         GASKET KIT A       50         GASKET KIT A       50         GASKET KIT A       50         GASKET KIT B       51         GLARSHIFT DRUM       38         COLL FILTER       23         DIL PUMP       23         PUSTON       30         STARTER CLUTCH       16         STARTER MOTOR       22         TENSIONER       10         THERMOSTAT       40         WATER PIPE       40		
CARBURETOR LINK       44         CLUTCH       14         CRANKCASE COVER, L       20         DERANKCASE COVER, L       38         CRANKCASE COVER, R       13         BI       CRANKCASE COVER, R         CRANKCASE COVER, R       30         CRANKSHAFT       30         CROSS SHAFT       42         CYLINDER BLOCK       26         CYLINDER HEAD, FR       2         CYLINDER HEAD, FR       3         GASKET KIT A       50         GASKET KIT B       51         GEARSHIFT DRUM       38         OIL FILTER       23         PUISTON       30         C3       31         TENSIONER       16         STARTER MOTOR       22         THARMOSTAT       40         C8       VALVE         WATER PIPE       40		
CLUTCH       14       B7         CRANKCASE COVER, L       20       B1         CRANKCASE COVER, R       13       B6         CRANKCASE COVER, R       13       B6         CRANKSHAFT       42       C9         CYLINDER BLOCK       26       C1         CYLINDER HEAD COVER       2       B1         CYLINDER HEAD, FR       6       B3         GASKET KIT B       51       D1         GEARSHIFT DRUM       38       C7         OIL FILTER       23       B1         OIL FULTER       23       B1         OIL FUNP       23       B1         PUISE ALTERNATOR       16       B8         STARTER CLUTCH       16       B8         STARTER MOTOR       22       B1         TENSIONER       10       B5         THERIMOSTAT       40       C8         VALVE       8       B4	CARBURETOR LINK	
CRANKCASE COVER, R.       13 B6         CRANKSHAFT       30 C3         CROSS SHAFT       42 C9         CYLINDER BLOCK       26 C1         CYLINDER HEAD, FR.       3 B1         CYLINDER HEAD, FR.       3 B1         CYLINDER HEAD, FR.       3 B1         CYLINDER HEAD, FR.       6 B3         GASKET KIT A       50 D1         GASKET KIT A       50 D1         GASKET KIT A       50 D1         GASKET KIT B       51 D1         GASKET KIT B       23 B1         OIL FILTER       23 B1         OIL PUMP       23 B1         OIL PUNP       23 B1         OIL PUNP       23 B1         OIL SE ALTERNATOR       16 B8         STARTER CLUTCH       16 B8         STARTER MOTOR       22 B1         TENSIONER       10 B5         THERMOSTAT       40 C8         VALVE       8 B4         WATER PIPE       40 C8	CLUTCH	14 B7
CRANKSHAFT       30 C3         CROSS SHAFT       42 C9         CROSS SHAFT       42 C9         CVLINDER BLOCK       26 C1         CYLINDER HEAD COVER       2 B1         CYLINDER HEAD, FR.       3 B1         CYLINDER HEAD, FR.       3 B1         CYLINDER HEAD, FR.       6 B3         GASKET KIT A       50 D1         GEARSHIFT DRUM       38 C7         OIL FAN       23 B1         OIL PAN       23 B1         OIL PAN       30 C3         PULSE ALTERNATOR       16 B8         STARTER CLUTCH       16 B8         STARTER MOTOR       22 B1         TENSIONER       10 B5         THARMOSTAT       40 C8         TRANSMISSION       36 C6         VALVE       8 B4		20 B1
CROSS SHAFT         42 C9           CYLINDER BLOCK         26 C1           CYLINDER HEAD COVER         2 B1           CYLINDER HEAD, FR         3 B1           CYLINDER HEAD, FR         6 B3           GASKET KIT A         50 D1           GASKET KIT B         51 D1           GEARSHIFT DRUM         38 C7           OIL FILTER         23 B1           DIL PAN         23 B1           PUSSTON         30 C3           PULSE ALTERNATOR         16 B8           STARTER CLUTCH         16 B8           STARTER MOTOR         22 B1           TENSIONER         10 B5           THERMOSTAT         40 C8           THARMISSION         36 C6           VALVE         8 B4		
CVLINDER HEAD, FR.         2         81           CVLINDER HEAD, FR.         3         81           CVLINDER HEAD, FR.         6         83           SASKET KIT A         50         D1           SASKET KIT B         51         D1           SASKET KIT B         23         B1           DIL FILTER         23         B1           DIL PUMP         23         B1           DIL PUMP         23         B1           STON         30         C3           PULSE ALTERNATOR         16         B8           STARTER CLUTCH         16         B8           STARTER MOTOR         22         B1           FENSIONEE         10         D5           FHERMOSTAT         40         C8           VALVE         8         B4           VATER PIPE         40         C8	CROSS SHAFT	42 C9
CYLINDER HEAD, FR.         3         B1           CYLINDER HEAD, FR.         6         B3           ASKET KIT A         50         D1           JASKET KIT B         51         D1           JASKET KIT B         51         D1           JASKET KIT B         51         D1           JASKET KIT B         38         C7           DIL FILTER         23         B1           DIL PIN         23         B1           DIL PUNP         23         B1           PILSE ALTERNATOR         16         B8           STARTER KOTOR         22         B1           TENSIONER         10         B5           THERMOSTAT         40         C8           VALVE         8         B4           WATER PIPE         40         C8	CYLINDER BLOCK	26 C1
CYLINDER HEAD, FR         6 B3           GASKET KIT A         50 D1           GASKET KIT B         51 D1           GEARSHIFT DRUM         38 C7           DIL FILTER         23 B1           DIL FILTER         23 B1           DIL PAN         23 B1           PILSE ALTERNATOR         16 B8           STARTER CLUTCH         16 B8           STARTER MOTOR         22 B1           TENSIONER         10 B5           THERMOSTAT         40 C8           KALVE         8 B4           VALVE         8 B4		
3EARSHIFT DRUM       38 C7         DIL FILTER       23 B1         DIL PAN       23 B1         DIL PAN       23 B1         DIL PUMP       23 B1         PUSTON       30 C3         PULSE ALTERNATOR       16 B8         STARTER CLUTCH       16 B8         STARTER MOTOR       22 B1         TENSIONER       10 B5         THERMOSTAT       40 C8         WALVE       8 B4         WATER PIPE       40 C8	CYLINDER HEAD, AR.	6 B3
GEARSHIFT DRUM       38 C7         OIL FILTER       23 B1         OIL PAN       23 B1         DIL PAN       23 B1         DIL PUMP       23 B1         PUSE ALTERNATOR       16 B8         STARTER CLUTCH       16 B8         STARTER MOTOR       22 B1         TENSIONER       10 B5         THERMOSTAT       40 C8         WALVE       8 B4         WATER PIPE       40 C8	GASKET KIT A	50 D1
OIL FILTER       23       B1         OIL PAN       23       B1         OIL PUMP       23       B1         PISTON       30       C3         PULSE ALTERNATOR       16       B8         STARTER CLUTCH       16       B8         STARTER MOTOR       22       B1         TENSIONER       10       B5         THERIMOSTAT       40       C8         VALVE       8       B4         WATER PIPE       40       C8	GASKET KIT B	
OIL PAN         23         B1           OIL PUMP         23         B1           PISTON         30         C3           PULSE ALTERNATOR         16         B8           STARTER CLUTCH         16         B8           STARTER MOTOR         22         B1           TENSIONER         10         B5           THERMOSTAT         40         C8           TRANSMISSION         36         C6           WALVE         8         B4           WATER PIPE         40         C8	OH FILTER	
OIL PUMP         23         B1           PISTON         30         C3           PULSE ALTERNATOR         16         B8           STARTER CLUTCH         16         B8           STARTER MOTOR         22         B1           TENSIONER         10         B5           THERMOSTAT         40         C8           TRANSMISSION         36         C6           WALVE         8         B4           WATER PIPE         40         C8	OIL PAN	
PULSE ALTERNATOR         16 B8           STARTER CLUTCH         16 B8           STARTER MOTOR         22 B1           TENSIONER         10 B5           THERMOSTAT         40 C8           TRANSMISSION         36 C6           VALVE         8 B4           WATER PIPE         40 C8	OIL PUMP	
STARTER CLUTCH         16         B8           STARTER MOTOR         22         B1           TENSIONER         10         B5           THERMOSTAT         40         C8           TRANSMISSION         36         C6           VALVE         8         B4           WATER PIPE         40         C8	PISTON	
STARTER MOTOR         22         B1           TENSIONER         10         B5           THERMOSTAT         40         C8           TRANSMISSION         36         C6           VALVE         8         B4           WATER PIPE         40         C8	STARTER CLUTCH	
TENSIONER         10         B5           THERMOSTAT         40         C8           TRANSMISSION         36         C6           VALVE         8         B4           WATER PIPE         40         C8	STARTER MOTOR	
TRANSMISSION         36 C6           VALVE         8 B4           WATER PIPE         40 C8	TENSIONER	
VALVE		
WATER PIPE 40 CB	VALVE	
WATER PUMP 20 B1	WATER PIPE	
		20 B1

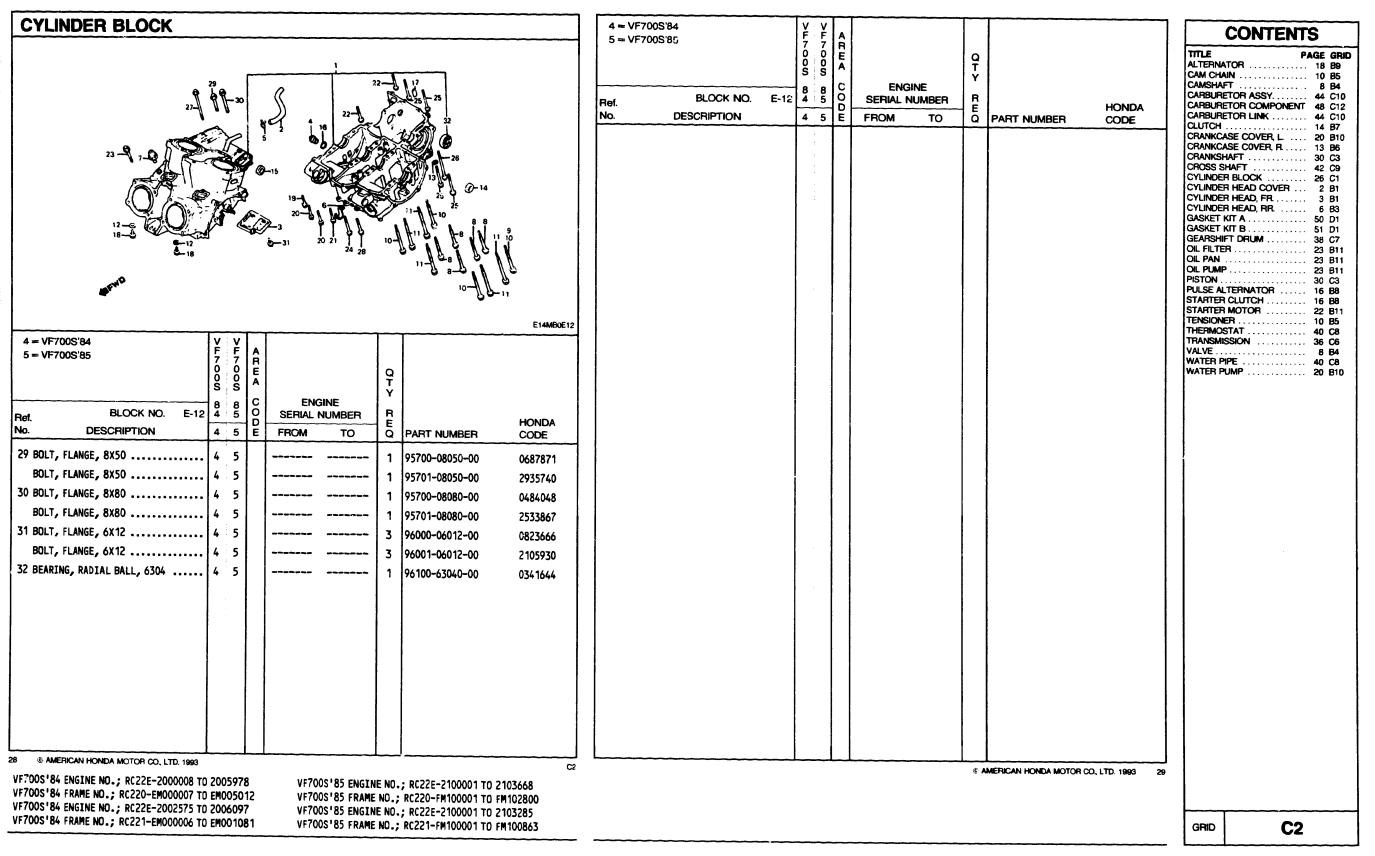


4 <del></del> VF700S'84 5 VF700S'85	F	F	A						CONTENTS
	7 0 0 S	7 0 0 S	REAC	ENC	JINE	Q T Y			TITLEPAGE GFALTERNATOR18 B9CAM CHAIN10 B5CAMSHAFT8 B4
Ref. BLOCK NO. E-12	4	8 5	Ö		NUMBER	RE		HONDA	CARBURETOR ASSY 44 C1 CARBURETOR COMPONENT 48 C1
No. DESCRIPTION	4	5	Ĕ	FROM	то	à	PART NUMBER	CODE	CARBURETOR LINK
10 BOLT, UBS, 9X98	4 	 5 5		2108919	2108918	4 4 3	90015-MB0-000 90015-MB0-000 90015-MB0-000	1243401 1243401 1243401	CRANKCASE COVER, L 20 B1 CRANKCASE COVER, R 13 B6 CRANKSHAFT 30 C3 CROSS SHAFT 42 C9 CROSS SHAFT
11 BOLT, UBS, 9X108	4	5				5	90016-MB0-000	1243419	CYLINDER BLOCK
12 WASHER, SEALING, 6.5X12	4	5				2	90461-357-000	0350215	CYLINDER HEAD, FR 3 B1 CYLINDER HEAD, RR 6 B3
13 WASHER, RR. BRAKE ARM	4	5				1	90525-001-000	0094839	GASKET KIT A
14 OIL SEAL, 12.5x25x8 (ARAI)	4	5				1	91204-425-003	1067024	GEARSHIFT DRUM
15 SEAL, OIL		5				1	91210-MB0-003	1260793	OIL PAN
SEAL, OIL, 14X24X6	4	5				1	91210-MB0-013	2248359	PISTON
16 O-RING, 18X2.8	4	5				1	91314-MB0-003	1260876	STARTER CLUTCH 16 B8
17 PIN A, DOWEL, 8x14	4	5				1	94301-08140	0069310	STARTER MOTOR 22 B1 TENSIONER 10 B5
18 BOLT, FLANGE, 6x12		5				2	95700-06012-00	0487025	THERMOSTAT
BOLT, FLANGE, 6x12	4	5				2	95701-06012-00	2105799	VALVE
19 BOLT, FLANGE, 6X28	4	5	ļ			2	95700-06028-00	0483933	WATER PUMP 20 B1
BOLT, FLANGE, 6X28	4	5				2	95701-06028-00	2105849	
20 BOLT, FLANGE, 6X32	4	5				2	95700-06032-00	0484477	
BOLT, FLANGE, 6X32	4	5				2	95701-06032-00	2105856	
21 BOLT, FLANGE, 6X40	4	5				1	95700-06040-00	0483966	
BOLT, FLANGE, 6X40	4	5				1	95701-06040-00	2410942	
22 BOLT, FLANGE, 6X45	4	5			التدرية في وله الد الله بيه	2	95700-06045-00	0687830	
BOLT, FLANGE, 6X45	4	5				2	95701-06045-00	2529089	
BOLT, FLANGE, 6X45	4	5			*******	2	95701-06045-07	2410967	
23 BOLT, FLANGE, 6X45	4	5				1	95700-06045-07	0799023	
24 BOLT, FLANGE, 6X50	4	5			*******	1	95700-06050-00	0483974	
BOLT, FLANGE, 6X50	4	5				1	95701-06050-00	2410975	
25 BOLT, FLANGE, 6X60	4	5				4	95700-06060-00	0687848	
BOLT, FLANGE, 6X60		5				4	95701-06060-00	2791119	
26 BOLT, FLANGE, 6X90	4	5				1	95700-06090-00	0484014	
BOLT, FLANGE, 6X90	4	5				1	95701-06090-00	2533842	
27 BOLT, FLANGE, 6X100		1				1	95700-06100-00	0484022	
BOLT, FLANGE, 6X100		5				1	95701-06100-00	2519742	
28 BOLT, FLANGE, 8X45		5			290099	1	95700-08045-00	0496497	
BOLT, FLANGE, 8X45		1				1	95701-08045-00	2533859	

VF700S'84 ENGINE NO.; RC22E-2000008 TO 2005978 VF700S'84 FRAME ND.; RC220-EM000007 TO EM005012 VF700S'84 ENGINE NO.; RC22E-2002575 TO 2006097 VF700S'84 FRAME ND.; RC221-EM000006 TO EM001081

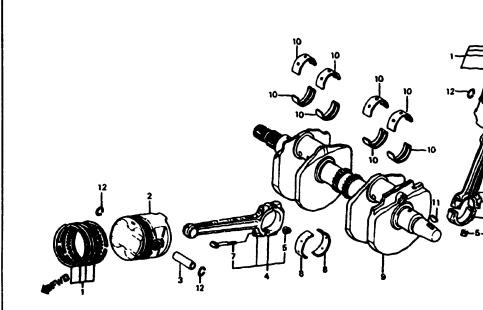
VF700S'85 ENGINE NO.; RC22E-2100001 TO 2103668 VF700S'85 FRAME NO.; RC220-FM100001 TO FM102800 VF700S'85 ENGINE NO.; RC22E-2100001 TD 2103285 VF700S'85 FRAME ND.; RC221-FM100001 TD FM100863

**C1** 



## **CRANKSHAFT • PISTON**

## **CRANKSHAFT • PISTON**



Crankshaft bearing selection
(Oil clearance 20~44 um)

				2044 hu	
	Crankshelt C.D. 360	1	2	3	
Crankcase		+0.008 0	0 -0.008	-0.008 -0.016	
A	0	E	D	C	
	+0.008	(Yellow)	(Green)	(Brown)	
8	+0.008	D	C	8	
	+0.016	(Green)	(Brown)	(Black)	
С	+0.016	C	8	A	
	+0.024	(Brown)	(Black)	(Blue)	

Connecting rod bearing	selec
(0)	clear

	(Oil clearance 28~52 µm)									
	Crank pa	A	8	С						
Cannacting		0	-0.008	-0.016						
rod 1.0. 300		- 0.008	-0.016	-0.024						
1	0	E	D	C						
	+0.008	(Yellow)	(Green)	(Brown)						
2	+0.008	D	C	B						
	+0.016	(Green)	(Brown)	(Biack)						
3	+0.016	C	8	A						
	+0.024	(Brown)	(Biack)	(Biue)						

E14MB0E13T

СЗ

Front Rear		13207- MB1-870	13208- MB1-870	13209- MB1-870	13210- MB1-870
13201- MB1-870				•	•
13202- MB1-870			٠	•	•
13203. MB1-870		•	•	•	
13204- MB1-870	•	•	•		
13205- MB1-870	•	•			

	CONTENT	S
	TITLE P/	AGE GRID
	ALTERNATOR	
	CAM CHAIN	
	CAMSHAFT	8 B4
	CARBURETOR ASSY	44 C10
	CARBURETOR COMPONENT	
	CARBURETOR LINK	44 C10
	CLUTCH	
	CRANKCASE COVER, L.	20 B10
	CRANKCASE COVER, R	13 B6
	CRANKSHAFT	
	CROSS SHAFT	42 C9
	CYLINDER BLOCK	26 C1
	CYLINDER HEAD COVER	
	CYLINDER HEAD, FR.	3 B1
	CYLINDER HEAD, RR.	6 83
	GASKET KIT A.	
	GASKET KIT B	
	GEAF,SHIFT DR: JM	
	OIL FILTER	
	OIL PUMP	
	PISTON	
	PULSE ALTERNATOR	
	STARTER CLUTCH	
	STARTER MOTOR	
	TENSIONER	
E14MB0E13 C	THERMOSTAT	
	TRANSMISSION	
	VALVE	
	WATER PIPE	
	WATER PUMP	20 B10

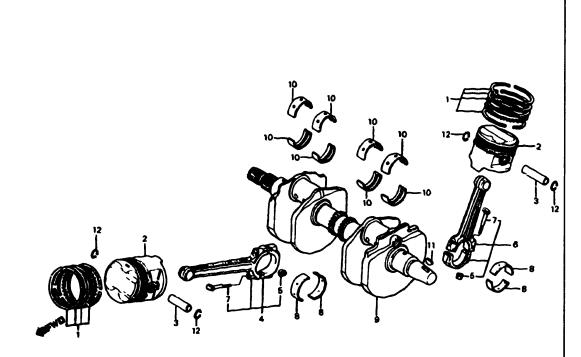
		_	-	-					
	= VF700S'84	¥	V						
5	= VF7005'85	7	7						
		8	0	E			9		
		0 S	0 S	<b>^</b>			T Y		
-	BLOCK NO. E-13	8	85	C 0	ENG		R		
Ref	•		÷	D	SERIAL		E		HONDA
No.	DESCRIPTION	4	5	E	FROM	TO	Q	PART NUMBER	CODE
1	RING SET, PISTON (STD.) (NIPPON) .	4	5				4	13011- <b>M</b> B0-771	1780931
	RING SET, PISTON (STD.) (NIPPON) .	4	5				4	13011-MN0-305	2523884
	PISTON	4	5				4	13101-MB1-870	1722958
3	PIN, PISTON	4	5				4	13111- <b>M</b> B0-000	1241140
	PIN, PISTON	4	5				4	13111 <b>-H</b> T3-000	3482114
4	ROD ASSY. A, FR. CONNECTING	4	5				2	13201-MB1-870	1722966
	ROD ASSY. B, FR. CONNECTING	4	5		******	******	2	13202- <b>M</b> B1-870	1722974
	ROD ASSY. C, FR. CONNECTING	4	5				2	13203-MB1-870	1722982
	ROD ASSY. D, FR. CONNECTING	4	5				2	13204-MB1-870	172 <b>299</b> 0
	ROD ASSY. E, FR. CONNECTING	4	5				2	13205-MB1-870	1723006
	NUT, CONNECTING ROD	4	5				8	13205-634-010	0549493
6	ROD ASSY. A, RR. CONNECTING	4	5				2	13206- <b>M</b> B1-870	1723014
	ROD ASSY. B, RR. CONNECTING	4	5		******		2	13207-MB1-870	1723022
	ROD ASSY. C, RR. CONNECTING	4	5				2	13208-MB1-870	1723030
	ROD ASSY. D, RR. CONNECTING	4	5				2	13209- <b>M</b> B1-870	1723048
	ROD ASSY. E, RR. CONNECTING	4	5				2	13210 <b>-#</b> 81-870	1723055

30 @ AMERICAN HONDA MOTOR CO., LTD. 1993

VF700S'84 ENGINE NO.; RC22E-2000008 TO 2005978 VF700S'84 FRAME NO.; RC220-EM000007 TO EM005012 VF700S'84 ENGINE NO.; RC22E-2002575 TO 2006097 VF700S'84 FRAME NO.; RC221-EM000006 TO EM001081

VF700S'85 ENGINE NO.; RC22E-2100001 TO 2103668 VF700S'85 FRAME NO.; RC220-FM100001 TO FM102800 VF700S'85 ENGINE NO.; RC22E-2100001 TC 2103285 VF700S'85 FRAME NO.; RC221-FM100001 TO FM100863 © AMERICAN HONDA MOTOR CO., I TD. 1993 31

## **CRANKSHAFT • PISTON**



Cranksheft	bearing selection

		(Oil clearance 20~44 pr					
	Cranksheft O.D. 360	1	2	3			
Crankcase		+0.008	0	-0.008			
1.D. 300		0	-0.008	-0.016			
A	0	E	D	C			
	+0.008	(Yellow)	(Green)	(Brown)			
8	+0.008	D	C	8			
	+0.016	(Green)	(Brown)	(Black)			
с	+0.016	C	B	A			
	+0.024	(Brown)	(Black)	(Blue)			

Connecting rod bearing	enlection
1.81	

	Crank prin	A	B	C
Connecting		0 - 0.008	-0.008 -0.016	-0.018 -0.024
1	0	E	D	C
	+0.008	(Yellow)	(Green)	(Brown)
2	+0.008	0	C	B
	+0.016	(Green)	(Brown)	(Biack)
3	+0.016	C	B	A
	+0.024	(Brown)	(Black)	(Bive)

E14MB0E13T

C4

4 = VF70 5 = VF70		V F 7	V F 7	A						CONTENTS
		000	0000	R E A			Q T			TITLE PAGE GRID ALTERNATOR
	BLOCK NO. E-13	8	8 5	co		gine Number	Y R			CAM CHAIN
Ref. No.	DESCRIPTION		5	D E	FROM	TO	E Q	PART NUMBER	HONDA CODE	CARBURETOR COMPONENT 48 C12 CARBURETOR LINK
	CONNECTING ROD (TOKAI TRW) .	4	5				8	13204-689-004	0725416	CLUTCH
	CONNECTING ROD (NAGOYA	4	5				8	13213-422-004	0690792	CRANKSHAFT 30 C3 CROSS SHAFT 42 C9
8 BEARIN	IG A, CONNECTING ROD (BLUE) .	4	5				8	13224-MB0-003	1260116	CYLINDER BLOCK 26 C1 CYLINDER HEAD COVER 2 B1
	IG A, CONNECTING ROD (BLUE) .	4	5				8	13224-MB0-305	1853514	CYLINDER HEAD, FR
BEARIN	IG A, CONNECTING ROD (BLUE) .	4	5				8	13224-MB0-891	2053999	GASKET KIT A
BEARIN	GA, CONNECTING ROD (BLUE) .	4	5		*******		8	13224-MB0-892	3255692	GEARSHIFT DRUM
BEARIN	IG B, CONNECTING ROD (BLACK)	4	5				8	13225-FiB0-003	1260124	OIL PAN
	IG B, CONNECTING ROD (BLACK)	4	5				8	13225-MB0-891	2054005	PISTON 30 C3 PULSE ALTERNATOR 16 B8
BEARIN	IG B, CONNECTING ROD (BLACK)	4	5				8	13225-MB0-892	3045499	STARTER CLUTCH
BEARIN	IG C, CONNECTING ROD (BROWN)	4	5				8	13226-MB0-003	1260132	STARTER MOTOR
BEARIN	IG C, CONNECTING ROD (BROWN)	4	5				8	13226-MB0-891	2054013	THERMOSTAT 40 C8 TRANSMISSION 36 C6
	IG C, CONNECTING ROD (BROWN)	4	5				8	13226-MB0-892	2956613	VALVE 8 B4 WATER PIPE 40 C8
BEARIN	IG D, CONNECTING ROD (GREEN)	4	5				8	13227-MB0-003	1260140	WATER PUMP 20 B10
BEARIN	IG D, CONNECTING ROD (GREEN)	4	5				8	13227-MB0-891	2054021	
BEARIN	IG D, CONNECTING ROD (GREEN)	4	5				8	13227-MB0-892	2956621	
	IG E, CONNECTING ROD LOW)	4	5				8	13228 <del>-MB</del> 0-603	1260157	
	IG E, CONNECTING ROD LOW)	4	5				8	13228 <b>-M</b> B0-891	2054039	
	GE, CONNECTING ROD								2004037	
	LOW)	4	5				8	13228-MB0-892	2937829	
9 CRANKS	HAFT COMP.	4	5				1	13300-MB1-870	1723063	
	HAFT COMP.		5		*******		1	13300-MB1-871	2011112	
	IG A, CRANKSHAFT (BLUE)		5		*******		8	13314- <b>MB</b> 0-003	1260165	
	IG A, CRANKSHAFT (BLUE)		5			*******	8	13314 <b>-MB</b> 0-013	2016962	
	IG B, CRANKSHAFT (BLACK)		5			*******	8	13315 <b>-MB</b> 0-003	1260173	
BEARIN	G B, CRANKSHAFT (BLACK)	4	5				8	13315-MB0-013	2016970	
BEARIN	G C, CRANKSHAFT (BROWN)	4	5			******	8	13316-MB0-003	1260181	
	G C, CRANKSHAFT (BROWN)		5			*******	8	13316-MB0-013	2016988	
BEARIN	G D, CRANKSHAFT (GREEN)	4	5		******		8	13317- <b>MB</b> 0-003	12601 <b>99</b>	
BEARIN	G D, CRANKSHAFT (GREEN)	4	5				8	13317 <b>-MB</b> 0-013	2016996	
BEARIN	G E, CRANKSHAFT (YELLOW)	4	5				8	13318-MB0-003	1260207	
BEARIN	G E, CRANKSHAFT (YELLOW)	4	5		*******		8	13318-MB0-013	2017002	1

32 © AMERICAN HONDA MOTOR CO., LTD. 1993

VF700S'84 ENGINE NO.; RC22E-2000008 TO 2005978 VF700S'84 FRAME ND.; RC220-EM000007 TO EM005012 VF700S'84 ENGINE NO.; RC22E-2002575 TO 2006097 VF700S'84 FRAME ND.; RC221-EM000006 TD EM001081

VF700S'85 ENGINE ND.; RC22E-2100001 TO 2103668 VF700S'85 FRAME ND.; RC220-FM100001 TD FM102800 VF7005 85 ENGINE NO.; RC22E-2100001 TO 2103285 VF700S'85 FRAME ND.; RC221-FM100001 TO FM100863

© AMERICAN HONDA MOTOR CO., LTD. 1993 33

GRID

CR	ANKSH	r • Pl	STOP	J

	5 = VF700S'85	F F 7 0 0 0 0 S S	F A 7 F 00 A	Ξ [
	Ref. BLOCK NO. E-13 No. DESCRIPTION	8 8		SE SE
	11 KEY, WOODRUFF 12 CLIP, PISTON PIN, 18MM	4 5	5	
Cranksheft bearing selection (Oil clearance 20~44 μm) (OS clearance 28~52 μm)				
Crankshelt         1         2         3         Crank pm         A         B         C           0.0.369         +0.008         0         -0.008         0         -0.008         0         -0.008         0         -0.016         0         -0.008         -0.016         -0.024         0         -0.016         -0.024<				
A 0 E D C I 0 E D C Brown)				
B         +0.008         D         C         B         2         +0.008         D         C         B           +0.016         (Green)         (Brown)         (Black)         2         +0.016         (Green)         (Brown)         (Black)				
C +0.016 C B A +0.024 (Brown) (Black) (Blue) 3 +0.016 C B A +0.024 (Brown) (Black) (Blue)				
E14MB0E13T				

4 = VF7		¥	V F	A					~~~~~~		CONTENTS
5 = VF7	005 85	F7005	F700S	REA C	EN	JINE	Q T Y			TITLE ALTERNA CAM CHA CAMSHAI	PAGE GRID           TOR         18 B9           IN         10 B5           T         8 B4
Ref. No.	BLOCK NO. E-13 DESCRIPTION		85	0	SERIAL	NUMBER	RE		HONDA	CARBURE	TOR ASSY. 44 C10 TOR COMPONENT 48 C12 TOR LINK 44 C10
	WOODRUFF	4		E	FROM	то	<u>a</u>	PART NUMBER	CODE	CLUTCH	SE COVER, L. 20 B10
	PISTON PIN, 18MP		5 5					90741-413-000 94601-18000	0957571 0317305	CRANKC	SE COVER, R. 13 B6 IAFT 30 C3 HAFT 42 C9
							¢.		CO, LTD. 1993 35	CYLINDEI CYLINDEI CYLINDEI GASKET I GASKET I GEARSHII OIL FILTE OIL PUMF PISTON PULSE AL STARTER STARTER TENSION THERMON TRANSMI VALVE WATER P	READ COVER         2         B1           RHEAD, FR.         3         B2           RT.         3         B2           R.         23         B11
										GRID	C5

34 © AMERICAN HONDA MOTOR CO., LTD. 1993

VF700S'84 ENGINE ND.; RC22E-2000008 TO 2005978 VF700S'84 FRAME ND.; RC22O-EM000007 TO EM005012 VF700S'84 ENGINE ND.; RC22E-2002575 TO 2006097 VF700S'84 FRAME ND.; RC221-EM000006 TO EM001081

VF700S'85 ENGINE ND.; RC22E-2100001 TO 2103668 VF700S'85 FRAME ND.; RC22O-FM100001 TO FM102800 VF700S'85 ENGINE ND.; RC22E-2100001 TO 2103285 VF700S'85 FRAME ND.; RC221-FM100001 TO FM100863 C5

T	RANSMISSION								
							23 22		
	= VF700S'84 = VF700S'85	V F 7 0 0 S	VF700S	AREA			QTY		E 14MBOE 14
Rei No.		8 4 4	8 5 5	CODE	ENC SERIAL I FROM	BINE NUMBER TO	REQ	PART NUMBER	HONDA
	MAINSHAFT (17T)	-		È	110.01				CODE
	PLATE, BEARING SETTING	4	5 5			~~~~~~		23211-MB0-000	1242676
	GEAR, COUNTERSHAFT LOW (39T)	4	5				1	23212-MB0-010	1781582
	COLLAR, 20X11.8	4	5		******		1	23421-MB0-000 23422-MB0-000	1242692
	COLLAR, 20X11.8	4	5					23422-MB0-000 23422-MB0-010	1242700 2247674
5	GEAR, MAINSHAFT SECOND & THIRD (21T/24T)	4	5		-		1	23431-MB0-010	1372390
6	GEAR, COUNTERSHAFT SECOND (34T) .	4	5				1	23441-MB0-000	1242726
	COLLAR, SPLINE, 25x9.5	4	5				2	23442-MB0-000	1242734
	GEAR, COUNTERSHAFT THIRD (31T)	4	5				1	23461-MB0-000	1242742
	COLLAR, 25x10		5				1	23462-MB0-000	1242759
	GEAR, MAINSHAFT FOURTH (27T)		5				1	23471-MB0-000	1242767
11	GEAR, COUNTERSHAFT FOURTH (29T) .	4	5				1	23481-MB0-000	1242775
12	GEAR, MAINSHAFT FIFTH (29T)	4	5				1	23491-MB0-000	1242783
13	COLLAR, 25x12	4	5		*****		1	23495-MB0-000	1242791
14	GEAR, COUNTERSHAFT FIFTH (26T)	4	5				1	23501-MB0-010	1457696
6	@ AMERICAN HONDA MOTOR CO., LTD. 1993								~~~~

5 = VF7(	00S'84 00S'85	VF700S	VF700S	A R E A			QT			CONTENT TITLE P ALTERNATOR CAM CHAIN
• — •		8	85	c		BINE	Y			CAMSHAFT CARBURETOR ASSY
Ref. No.	BLOCK NO. E-14 DESCRIPTION	4		DE	FROM	TO	R E Q	PART NUMBER	HONDA CODE	CARBURETOR COMPONENT
14 GEAR,	COUNTERSHAFT FIFTH (26T)	4	5				1	23501-MNO-000	2525541	CLUTCH CRANKCASE COVER, L. CRANKCASE COVER, R
15 GEAR,	MAINSHAFT SIXTH (32T)	4	5					23511-MB0-000	1242817	CRANKSHAFT CROSS SHAFT
16 COLLA	R, SPLINE, 25X12.5	4	5					23512-MB0-000	1242825	CYLINDER BLOCK
17 GEAR,	COUNTERSHAFT SIXTH (24T)	4	5				1	23521-MB0-010	1372416	CYLINDER HEAD COVER CYLINDER HEAD, FR
18 WASHER	R K, DRIVE PINION	4	5				1	41460-371-000	1243310	CYLINDER HEAD, RR. GASKET KIT A
19 WASHE	R, THRUST, 25X34	4	5				6	90452-371-000	0409136	GASKET KIT B GEARSHIFT DRUM
20 WASHE	R, THRUST, 20X1.05	4	5					90453-MB0-770	1312735	OIL FILTER OIL PAN
WASHER	R, THRUST, 20X1.00	4	5					90454-428-000	0684902	OIL PUMP PISTON
WASHE	R, THRUST, 20X0.95	4	5				AR	90455-MB0-770	1312743	PULSE ALTERNATOR STARTER CLUTCH
WASHER	R, THRUST, 20X0.90	4	5				AR	90456-MB0-770	1312750	STARTER MOTOR TENSIONER
WASHER	R, THRUST, 20X0.85	4	5				AR	90457-MB0-770	1312768	THERMOSTAT TRANSMISSION
21 WASHER	R, THRUST, 20X1.00	4	5	ļ			2	90454-428-000	0684902	VALVE WATER PIPE
22 WASHER	R B, THRUST, 25MM	4	5				1	90461-286-000	0172460	WATER PUMP
23 WASHER	R, LOCK, 25MM	4	5			*******	1	90462-323-000	0255257	
24 ORIFI(	E, PLATE	4	5				1	90558-MB0-000	1251396	
25 CIRCLI	IP, 25#1	4	5			***	6	90601-300-000	0193482	
26 BEARIN	NG, NEEDLE, 2014	4	5				1	91022-415-008	0670976	
27 SCREW,	, FLAT, 6X16	4	5				1	93600-06016-0A	0805358	
28 BOLT,	FLANGE, 6X16	4	5				2	96000-06016-00	1113687	
	FLANGE, 6X16						Z	96001-06016-00	2105955	
29 BEARIN	IG, RADIAL BALL, 6305	4	5				1	96100-63050-00	0674408	
							1			
							1			

© AMERICAN HONDA MOTOR CO., LTD. 1993 36

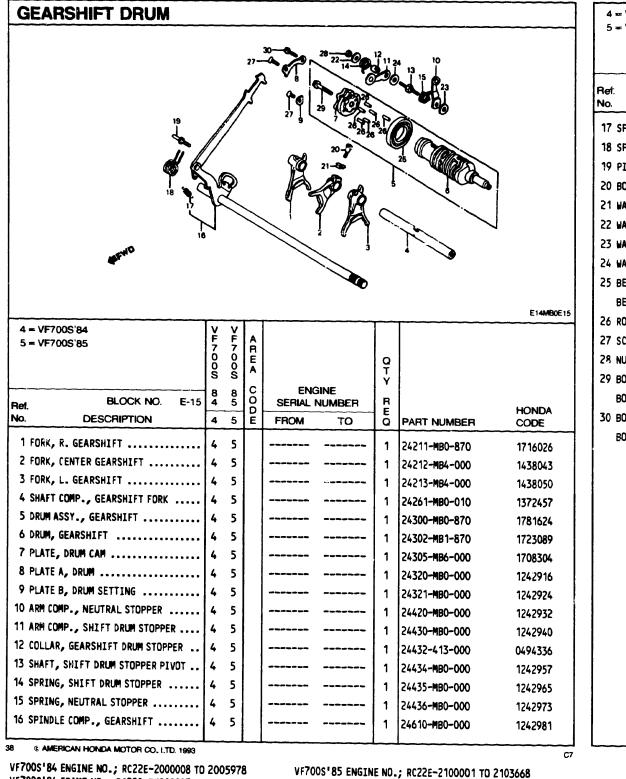
VF700S'84 ENGINE ND.; RC22E-2000008 TO 2005978 VF700S'84 FRAME NO.; RC220-EM000007 TO EM005012 VF700S'84 ENGINE ND.; RC22E-2002575 TO 2006097 VF700S'84 FRAME ND.; RC221-EM000006 TO EM001081

VF700S'85 ENGINE ND.; RC22E-2100001 TO 2103668 VF700S'85 FRAME NO.; RC220-FM100001 TO FM102800 VF700S'85 ENGINE NO.; RC22E-2100001 TO 2103285 VF700S'85 FRAME NO.; RC221-FM100001 TO FM100863 C6

**C6** 

37

# AMERICAN HONDA MOTOR CO., LTD. 1993



VF700S'85 FRAME NO.; RC220-FM100001 TO FM102800

VF700S'85 FRAME NO.; RC221-FM100001 TO FM100863

VF700S'85 ENGINE NO.; RC22E-2100001 TO 2103285

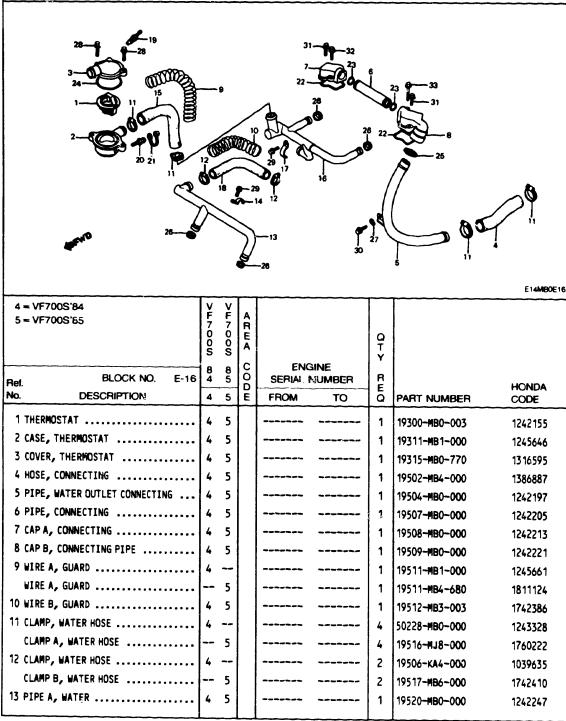
VF700S'84 FRAME ND.; RC220-EM000007 TO EM005012

VF700S'84 ENGINE NO.; RC22E-2002575 TO 2006097

VF700S'84 FRAME ND.; RC221-EM000006 TD EM001081

	= VF700S'84 = VF700S'85	V F	V F	4							CONTENTS
		7 0 0 S	7 0 0 5	R E A C	EN	GINE	Q T Y			TITLE ALTERNA CAM CHA CAMSHAR	IN
Ref.	BLOCK NO. E-15	8	8 5	lŏ		NUMBER	RE		HONDA		TOR ASSY. 44 C10 TOR COMPONENT 48 C12
No.	DESCRIPTION	4	5	Ē	FROM	TO	ā	PART NUMBER	CODE	CARBURE	TOR LINK 44 C10 14 B7
17	SPRING, GEARSHIFT ARM	4	5				1	24641-MB0-010	1554047	CRANKCA	SE COVER L 20 B10 SE COVER R 13 B6
18 :	SPRING, GEARSHIFT RETURN	4	5				1	24651-MB0-000	1243005	CRANKSH CROSS S	IAFT 30 C3 HAFT 42 C9
19	PIN, SHIFT RETURN SPRING	4	5				1	24652-259-000	0039461	CYLINDE	R BLOCK 26 C1 R HEAD COVER 2 B1
20	BOLT, SPECIAL, 7x18	4	5			#4#2#49#	1	90041-MB0-000	1243468	CYLINDER	R HEAD. FR. 3 B1 R HEAD. RR. 6 B3
21 (	ASHER, LOCK	4	5				1	90407-MB0-000	1243575	GASKET	GIT A         50 D1           GIT B         51 D1
22 (	ASHER, SHIFT DRUM STOPPER	4	5			# <b>1</b> # <b>1</b> # <b>1</b> # <b>1</b> # <b>1</b>	1	90487-MB0-000	1243666	GEARSHI	T DRUM
23 (	ASHER, 6X2.3	4	5				1	90488-MB0-000	1243674	OIL PAN	R 23 B11 23 B11 23 B11
24 1	ASHER, SPECIAL, 6MM	4	5				1	90489-#80-000	1266097	PISTON .	23 B11 30 C3
25	BEARING, BALL, 16005 (NTN)	4	5			******	1	91008-374-003	0362855	STARTER	TERNATOR 16 B8 CLUTCH
ł	BEARING, 16005	4	5		~~~~~	هر ور در ور الد ما الي	1	91051-719-003	1243823		MOTOR
26	ROLLER, 4X13.8	4	5		~~~~~		6	91101-MBC-003	1243831		STAT
27 9	CREW, FLAT, 6X16	4	5		~~~~~		2	93600-06016-0A	0805358		PE
28	WT, HEX., 6MM	4	5		~~~~~~		1	94002-06200	1317015		UMP 20 B10
29	BOLT, FLANGE, 8X32	4	5				1	95800-08032-00	0768879		
l	OLT, FLANGE, 8x32	4	5				1	95801-08032-00	3699352		
30 1	BOLT, FLANGE, 6X16	4	5		~~~~~~		1	96000-06016-00	1113687		
ł	BOLT, FLANGE, 6X16	4	5				1	96001-06016-00	2105955		
							¢ A	MERICAN HONDA MOTOR	CO. LTD 1993 39		
										GRID	C7

## WATER PIPE • THERMOSTAT



	= VF700S`84 = VF700S`85	F	V F	A					_	CONTENTS
		700	7 0 0	RE			a			TITLE PAGE ALTERNATOR 18
		š	š			····-	T Y			CAM CHAIN 10 CAMSHAFT 8
Ref.	BLOCK NO. E-16	8 4	8 5	C O		gine Number	R			CARBURETOR ASSY 44
No.	DESCRIPTION	4	5	D E	FROM	то	E Q	PART NUMBER	HONDA CODE	CARBURETOR LINK
14 (	CLAMP A, WATER PIPE	4	5				1	19524-MB0-000	1242254	CLUTCH 14 CRANKCASE COVER L 20 CRANKCASE COVER R 13
	IOSE, WATER	4	5					19526-MB1-000	1245679	CRANKSHAFT 30
	PIPE B, WATER		5				1	19530-MB0-000	1242270	CROSS SHAFT 42 CYLINDER BLOCK 26
	LAMP B, WATER PIPE		5				1	19534-MB2-000	1428119	CYLINDER HEAD COVER 2 CYLINDER HEAD FR. 3
18 H	IOSE B, WATER	4	5			******	1	19536-MB0-000	1242296	CYLINDER HEAD, RR. 6 GASKET KIT A 50
19 S	SENDING UNIT, WATER TEMPERATURE									GASKET KIT B 51 GEARSHIFT DRUM 38
	(ND)		5				1	37750-PC 1-004	1130780	OIL FILTER 23 OIL PAN 23
	SCREW, BLEEDER		5				1	43352-568-003	0505735	OIL PUMP 23 PISTON 30
	AP, BLEEDER SCREW		5				1	43353-461-771	0954230	PULSE ALTERNATOR 16 STARTER CLUTCH 16
	GASKET, CONNECTING CAP		5				Z	91301-MB0-000	1243880	STARTER MOTOR 22 TENSIONER 10
	)-RING, 18.3X2.3 (ARAI)		5				Z	91301-147-023	1005453	THEHMOSTAT 40 TRANSMISSION 36
	D-RING, 58X2		5			******	1	91307-MB0-003	1260827	VALVE 8 WATER PIPE 40
	SEAL, WATER PIPE		5				1	91315-MB0-013	1435239	WATER PUMP 20
	D-RING, 13X2.5		5				4	91335-567-000	0422428	
	ASHER, PLAIN, 6MM		5				1	94101-06000	0059071	
	ASHER, PLAIN, 6MM		5			******	1	94101-06080	3136074	
	ASHER, PLAIN, 6MM		5				1	94101-06800	0345900	
	BOLT, FLANGE, 5X22		5			******	Z	95700-06022-00	0483925	
	BOLT, FLANGE, 6X22		5				Z	95701-06022-00	2105823	
	BOLT, FLANGE, 6X14		5				2	96000-06014-00	0782854	
	BOLT, FLANGE, 6X14		5				S	96001-06014-00	2154672	
	OLT, FLANGE, 6X16		5			*******	1	96000-06016-00	1113687	
	BOLT, FLANGE, 6X16						1	96001-06016-00	2105955	
	BOLT, FLANGE, 6X22		5				2	96000-06022-07	1292234	
	BOLT, FLANGE, 6X22		5				2	96001-06022-07	2105971	
	BOLT, FLANGE, 6X25	4	5				1	96000-06025-07	1251941	
	BOLT, FLANGE, 6X25	4	5				1	96001-06025-07	2105997	
	BOLT, FLANGE, 6X35	4	5				1	96000-06035-07	0807362	
8	BOLT, FLANGE, 6X35	4	5				1	96001-06035-07	2533891	

40 B AMERICAN HONDA MOTOR CO. LTD. 1993

VF700S'84 ENGINE NO.; RC22E-2000008 TO 2005978 VF700S'84 FRAME ND.; RC220-EM0000007 TO EM005012 VF700S'84 ENGINE NO.; RC22E-2002575 TO 2006097 VF700S'84 FRAME NO.; RC221-EM000006 TO EM001081

VF700S'85 ENGINE ND.; RC22E-2100001 TO 2103668 VF700S'85 FRAME NO.; RC220-FM100001 TO FM102800 VF700S'85 ENGINE NO.; RC22E-2100001 TO 2103285 VF700S'85 FRAME NO.; RC221-FM100001 TO FM100863 C8

# AMERICAN HONDA MOTOR CO., LTD: 1993 41

**C8** 

GRID

PAGE GRID 18 B9 10 B5 8 B4 44 C10

48 C12

44 C10 14 B7 20 B10

13 B6

30 C3 42 C9

26 C1 2 B1

3 B1 6 B3

50 D1 51 D1

38 C7 23 B11 23 B11

23 B11

30 C3

16 88 16 B8

22 B11 10 B5

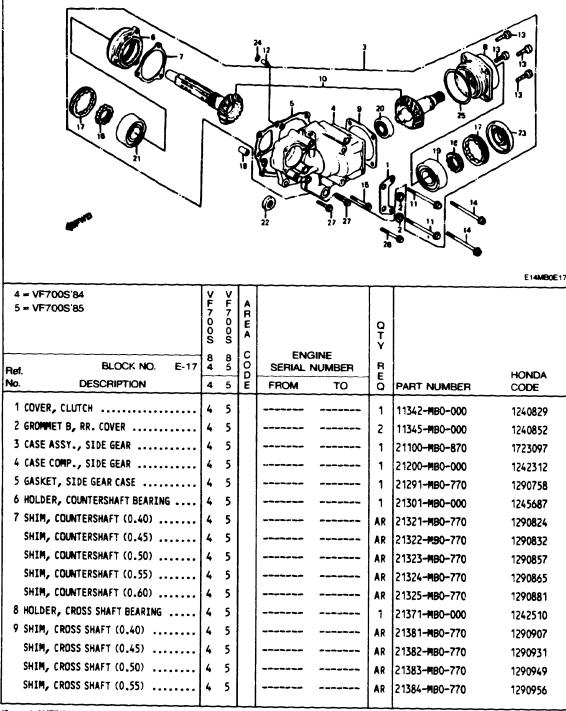
40 C8 36 C6

8 84

40 C8

20 B10

## **CROSS SHAFT**



12	É	AMERICAN HONDA MOTOR CO, LTD. 1993	
----	---	------------------------------------	--

VF700S'84 ENGINE NO.; RC22E-2000008 TO 2005978 VF700S'84 FRAME ND.; RC220-EM0000007 TD EM005012 VF700S'84 ENGINE NO.; RC22E-2002575 TO 2006097 VF700S'84 FRAME NO.; RC221-EM000006 TO EM001081

VF700S'85 ENGINE NO.; RC22E-2100001 TO 2103668 VF700S'85 FRAME ND.; RC220-FM100001 TO FM102800 VF700S'85 ENGINE NO.; RC22E-2100001 TO 2103285 VF700S'85 FRAME ND.; RC221-FM100001 TO FM100863

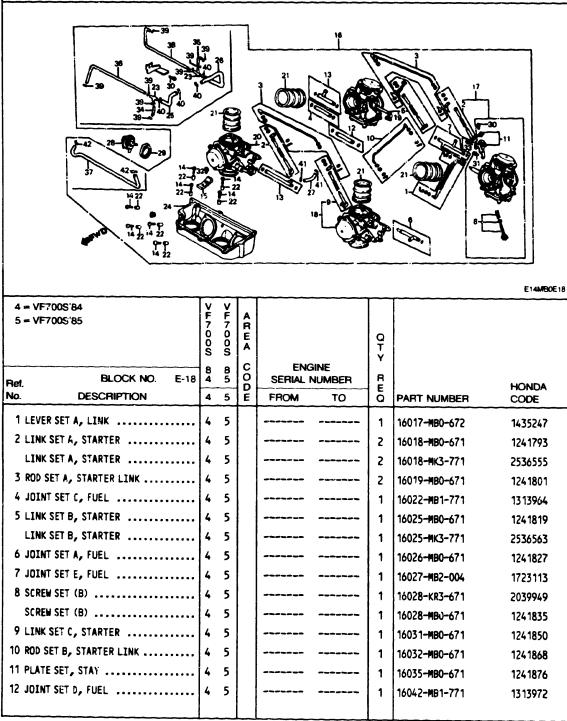
C9

5 = VF700S'85 Ref. BLOCK NO. E-1 No. DESCRIPTION 9 SHIM, CROSS SHAFT (0.60) 10 SHAFT SET, CROSS 11 BOLT, UBS, 8X100 12 ORIFICE, OIL CONTROL 13 BOLT, SOCKET, 8X22 14 BOLT, FLANGE SOCKET, 8X85 15 BOLT, UBS, 8X60 16 NUT, LOCK, 30MM 17 NUT, LOCK, 64MM 18 ORIFICE, PIN, 10X16 19 BEARING, BALL, 5206 (TOYO) 20 BEARING, BALL, 6303 (KOYO) BEARING, RADIAL BALL, 5206 21 BEARING, RADIAL BALL, 5206 22 OIL SEAL, 8X25X8 OIL SEAL, 8X25X8 (ARAI) 23 OIL SEAL, 25X66X8.5 (ARAI)	4 - 4 - 4 - 4 - 4 - 4 - 4 - 4 - 4 - 4 -	5 5 5 5 5 5 5 5 5 5 5 5 5 5 5 5 5 5	REA CODE	1	GINE NUMBER TO 	QTY REQ AR 1 2 1 4 2 1 2	PART NUMBER 21385-MB0-770 23200-MB0-870 9004-422-000 90049-MB0-000 90061-MB0-000 90062-MB0-000 90063-MB0-003	HONDA CODE 1290980 1723105 0690537 1243484 1243500 1243518 1243526	TITLEPAGEALTERNATOR18CAM CHAIN10CAMSHAFT8CARBURETOR ASSY44CARBURETOR COMPONENT48CARBURETOR COMPONENT48CARBURETOR LINK44CLUTCH14CRANKCASE COVER L20CRANKCASE COVER L30CROSS SHAFT42CYLINDER BLOCK26CYLINDER HEAD COVER2CYLINDER HEAD, FR3CYLINDER HEAD, RR6GASKET KIT A50GASKET KIT B51GEARSHIFT DRUM38OLL FILTER23
No.         DESCRIPTION           9 SHIM, CROSS SHAFT (0.60)	S 84 - 4 - 4 - 4 - 4 - 4 - 4 - 4 - 4 - 4 -	85 5 5 5 5 5 5 5 5 5 5 5 5 5 5 5 5 5 5	COD	SERIAL FROM	NUMBER	Y REQ AR 1 2 1 4 2 1	21385-MB0-770 23200-MB0-870 90004-422-000 90049-MB0-000 90061-MB0-000 90062-MB0-000 90063-MB0-003	CODE 1290980 1723105 0690537 1243484 1243500 1243518	CAM CHAIN 10 CAMSHAFT 8 CARBURETOR ASSY 44 CARBURETOR COMPONENT 48 CARBURETOR COMPONENT 48 CARBURETOR LINK 44 CLUTCH 14 CRANKCASE COVER, L 20 CRANKCASE COVER, L 30 CRANKCASE COVER, R 13 CRANKCASE COVER, R 13 CRANKSHAFT 30 CROSS SHAFT 30 CYLINDER HEAD, FR 3 CYLINDER HEAD, FR 3 CYLINDER HEAD, FR 6 GASKET KIT 8 51 GEARSHIFT DRUM 38
No.         DESCRIPTION           9 SHIM, CROSS SHAFT (0.60)	4 - 4 - 4 - 4 - 4 - 4 - 4 - 4 - 4 - 4 -	5 5 5 5 5 5 5 5 5 5 5 5 5 5 5 5	0 D	SERIAL FROM	NUMBER	AR 1 2 1 4 2 1	21385-MB0-770 23200-MB0-870 90004-422-000 90049-MB0-000 90061-MB0-000 90062-MB0-000 90063-MB0-003	CODE 1290980 1723105 0690537 1243484 1243500 1243518	CARBURETOR ASSY. 44 CARBURETOR COMPONENT 48 CARBURETOR LINK 44 CLUTCH 114 CRANKCASE COVER, L 20 CRANKCASE COVER, L 20 CRANKCASE COVER, R 13 CRANKSHAFT 30 CROSS SHAFT 42 CYLINDER BLOCK 26 CYLINDER HEAD COVER 2 CYLINDER HEAD, FR 3 CYLINDER HEAD, FR 6 GASKET KIT A 50 GASKET KIT 8 51 GEARSHIFT DRUM 38
No.         DESCRIPTION           9 SHIM, CROSS SHAFT (0.60)	4 - 4 - 4 - 4 - 4 - 4 - 4 - 4 - 4 - 4 -	5 5 5 5 5 5 5 5 5 5 5 5 5 5 5 5	E	FROM		AR 1 2 1 4 2 1	21385-MB0-770 23200-MB0-870 90004-422-000 90049-MB0-000 90061-MB0-000 90062-MB0-000 90063-MB0-003	CODE 1290980 1723105 0690537 1243484 1243500 1243518	CARBURETOR LINK 44 CLUTCH 14 CRANKCASE COVER, L 20 CRANKCASE COVER, R 13 CRANKSHAFT 30 CROSS SHAFT 42 CYLINDER HEAD COVER 2 CYLINDER HEAD FR 3 CYLINDER HEAD, FR 6 GASKET KIT 8 51 GEARSHIFT DRUM 38
<pre>10 SHAFT SET, CROSS</pre>	- 4 - 4 - 4 - 4 - 4 - 4 - 4 - 4 - 4 - 4	5 5 5 5 5 5 5 5 5 5 5 5 5				AR 1 2 1 4 2 1	21385-MB0-770 23200-MB0-870 90004-422-000 90049-MB0-000 90061-MB0-000 90062-MB0-000 90063-MB0-003	1290980 1723105 0690537 1243484 1243500 1243518	CRANKCASE COVER, L. 20 CRANKCASE COVER, R. 13 CRANKSHAFT
<pre>10 SHAFT SET, CROSS</pre>	- 4 - 4 - 4 - 4 - 4 - 4 - 4 - 4 - 4 - 4	5 5 5 5 5 5 5 5 5 5 5 5 5				1 2 1 4 2 1	23200-MB0-870 90004-422-000 90049-MB0-000 90061-MB0-000 90062-MB0-000 90063-MB0-003	1723105 0690537 1243484 1243500 1243518	CRANKSHAFT       30         CROSS SHAFT       42         CYLINDER BLOCK       26         CYLINDER HEAD COVER       2         CYLINDER HEAD, FR       3         CYLINDER HEAD, FR       6         GASKET KIT A       50         GASKET KIT B       51         GEARSHIFT DRUM       38
<pre>11 BOLT, UBS, 8x100</pre>	- 4 - 4 - 4 - 4 - 4 - 4 - 4 - 4 - 4 - 4	5 5 5 5 5 5 5 5 5 5				2 1 4 2 1	90004-422-000 90049-MB0-000 90061-MB0-000 90062-MB0-000 90063-MB0-003	0690537 1243484 1243500 1243518	CROSS SHAFT 42 CYLINDER BLOCK 26 CYLINDER HEAD COVER 2 CYLINDER HEAD FR 3 CYLINDER HEAD, FR 6 GASKET KIT A 50 GASKET KIT B 51 GEARSHIFT DRUM 38
<ol> <li>12 ORIFICE, OIL CONTROL</li> <li>13 BOLT, SOCKET, 8X22</li> <li>14 BOLT, FLANGE SOCKET, 8X85</li> <li>15 BOLT, UBS, 8X60</li> <li>16 NUT, LOCK, 30MM</li> <li>17 NUT, LOCK, 64MM</li> <li>18 ORIFICE, PIN, 10X16</li> <li>19 BEARING, BALL, 5206 (TOYO)</li> <li>20 BEARING, BALL, 6303 (KOYO)</li> <li>BEARING, BALL, 6303 (TOYO)</li> <li>21 BEARING, RADIAL BALL, 5206</li> <li>20 IL SEAL, 8X25X8 (ARAI)</li> </ol>	- 4 - 4 - 4 - 4 - 4 - 4 - 4 - 4 - 4	5 5 5 5 5 5 5 5 5				1 4 2 1	90049-MB0-000 90061-MB0-000 90062-MB0-000 90063-MB0-003	1243484 1243500 1243518	CYLINDER HEAD COVER       2         CYLINDER HEAD, FR.       3         CYLINDER HEAD, FR.       6         GASKET KIT A       50         GASKET KIT B       51         GEARSHIFT DRUM       38
<ul> <li>13 BOLT, SOCKET, 8X22</li> <li>14 BOLT, FLANGE SOCKET, 8X85</li> <li>15 BOLT, UBS, 8X60</li> <li>16 NUT, LOCK, 30MM</li> <li>17 NUT, LOCK, 64MM</li> <li>18 ORIFICE, PIN, 10X16</li> <li>19 BEARING, BALL, 5206 (TOYO)</li> <li>20 BEARING, BALL, 6303 (KOYO)</li> <li>21 BEARING, BALL, 6303 (TOYO)</li> <li>21 BEARING, RADIAL BALL, 5206</li> <li>21 SEAL, 8X25X8</li> <li>01L SEAL, 8X25X8 (ARAI)</li> </ul>	- 4 - 4 - 4 - 4 - 4 - 4 - 4 - 4	5 5 5 5 5 5 5				4 2 1	90061 <b>-MB</b> 0-000 90062 <b>-MB</b> 0-000 90063 <b>-MB</b> 0-003	1243500 1243518	CYLINDER HEAD. RR 6 GASKET KIT A 50 GASKET KIT B 51 GEARSHIFT DRUM 38
<ul> <li>14 BOLT, FLANGE SOCKET, 8X85</li> <li>15 BOLT, UBS, 8X60</li> <li>16 NUT, LOCK, 30MM</li> <li>17 NUT, LOCK, 64MM</li> <li>18 ORIFICE, PIN, 10X16</li> <li>19 BEARING, BALL, 5206 (TOYO)</li> <li>20 BEARING, BALL, 6303 (KOYO)</li> <li>21 BEARING, RADIAL BALL, 5206</li> <li>22 OIL SEAL, 8X25X8</li> <li>OIL SEAL, 8X25X8 (ARAI)</li> </ul>	- 4 - 4 - 4 - 4 - 4 - 4 - 4 - 4	5 5 5 5 5 5				2	90062-#80-000 90063-#80-003	1243518	GASKET KIT B 51 GEARSHIFT DRUM 38
<pre>15 BOLT, UBS, 8x60</pre>	- 4 - 4 - 4 - 4 - 4 - 4	5 5 5 5 5				1	90063 <b>-MB0-003</b>		
<ul> <li>16 NUT, LOCK, 30MM</li> <li>17 NUT, LOCK, 64MM</li> <li>18 ORIFICE, PIN, 10x16</li> <li>19 BEARING, BALL, 5206 (TOYO)</li> <li>20 BEARING, BALL, 6303 (KOYD)</li> <li>21 BEARING, BALL, 6303 (TOYO)</li> <li>21 BEARING, RADIAL BALL, 5206</li> <li>22 OIL SEAL, 8x25x8</li> <li>OIL SEAL, 8x25x8 (ARAI)</li> </ul>	- 4 - 4 - 4 - 4 - 4	5 5 5 5				· ·		1243526	
<ol> <li>NUT, LOCK, 64MM</li> <li>ORIFICE, PIN, 10X16</li> <li>BEARING, BALL, 5206 (TOYO)</li> <li>BEARING, BALL, 6303 (KOYO)</li> <li>BEARING, BALL, 6303 (TOYO)</li> <li>BEARING, RADIAL BALL, 5206</li> <li>OIL SEAL, 8X25X8</li> <li>OIL SEAL, 8X25X8 (ARAI)</li> </ol>	- 4 - 4 - 4 - 4	5 5 5				2		(n	OIL PAN 23 OIL PUMP 23
<ul> <li>18 ORIFICE, PIN, 10x16</li> <li>19 BEARING, BALL, 5206 (TOYO)</li> <li>20 BEARING, BALL, 6303 (KOYO)</li> <li>BEARING, BALL, 6303 (TOYO)</li> <li>21 BEARING, RADIAL BALL, 5206</li> <li>22 OIL SEAL, 8x25x8</li> <li>OIL SEAL, 8x25x8 (ARAI)</li> </ul>	- 4 - 4 - 4	5 5		*******			90241-MB0-000	1243559	PISTON 30 PULSE ALTERNATOR 16
<ul> <li>19 BEARING, BALL, 5206 (TOYO)</li> <li>20 BEARING, BALL, 6303 (KOYO)</li> <li>BEARING, BALL, 6303 (TOYO)</li> <li>21 BEARING, RADIAL BALL, 5206</li> <li>22 OIL SEAL, 8X25X8</li> <li>OIL SEAL, 8X25X8 (ARAI)</li> </ul>	. 4	5				2	90242-100-000	1243567	STARTER CLUTCH 16 STARTER MOTOR 22
<ul> <li>20 BEARING, BALL, 6303 (KOYD)</li> <li>BEARING, BALL, 6303 (TOYD)</li> <li>21 BEARING, RADIAL BALL, 5206</li> <li>22 OIL SEAL, 8X25X8</li> <li>OIL SEAL, 8X25X8 (ARAI)</li> </ul>	. 4					1	90703-MB0-000	1243732	TENSIONER 10 THERMOSTAT 40
BEARING, BALL, 6303 (TOYO) 21 BEARING, RADIAL BALL, 5206 22 OIL SEAL, 8X25X8 OIL SEAL, 8X25X8 (ARAI)	1			******		1	91008-300-008	0315356	TRANSMISSION 36 VALVE 8
21 BEARING, RADIAL BALL, 5206 22 OIL SEAL, 8X25X8 OIL SEAL, 8X25X8 (ARAI)	. 4					1	91011-MB0-003	1243757	WATER PIPE
22 OIL SEAL, 8x25x8 OIL SEAL, 8x25x8 (ARAI)	1.				******	1	91011-#B0-004	1243765	WATER PUMP
OIL SEAL, 8x25x8 (ARAI)		5				1	91012-HB0-003	1243773	
						1	91204-MB0-003	1331099	
23 UIL SEAL, 25X66X8.5 (ARAI)					******	1	91204-#B0-013	2952943	
····		5				1	91205-#B0-771	1312776	
OIL SEAL, 25x66x8.5 (ARAI)						1	91205-#G7-003	1562446	
24 O-RING, 5.7X2.2 (ARAI)	ļ					1	91308-HB0-003	1260835	
25 O-RING, 3x70					*******	1	91314-HJ0-000	1690767	
0-RING, 70X3		5			*******	1	91314-300-000	0483826	
26 BOLT, FLANGE, 8x65		5		******		1	95700-08065-00	0671230	
BOLT, FLANGE, 8X65		5				1	95701-08065-00	2529113	
27 BOLT, FLANGE, 6X28		5			-	2	96000-06028-00	0799072	
BOLT, FLANGE, 6X28	. 4	5			******	2	96001-06028-00	2106003	

C9

GRID

### **CARBURETOR ASSY. • CARBURETOR LINK**



4 == VF70 5 == VF70		F	V F	A						CONTENTS
5 - 11 / 0		7 0 0 S	7 0 0 S	R E A			Q T Y			TITLEPAGE GRIDALTERNATOR18 B9CAM CHAIN10 B5CAMSHAFT8 B4
Ref.	BLOCK NO. E-18	8	8 5	С 0		gine Number	R			CARBURETOR ASSY 44 C10
No.	DESCRIPTION	4	5	D E	FROM	то	E Q	PART NUMBER	HONDA CODE	CARBURETOR COMPONENT 48 C12 CARBURETOR LINK 44 C10 CLUTCH 14 B7
13 JOINT S	SET B, FUEL	4	5 5	A AC			2	16047-MB0-771 16047-MB0-771	1384965 1384965	CRANKCASE COVER L 20 B10 CRANKCASE COVER R 13 B6 CRANKSHAFT 30 C3
14 SCREW,	PAN	4	5				8	16080-MB0-671	124 1959	CROSS SHAFT 42 C9 CYLINDER BLOCK 26 C1
15 PLATE,	SETTING	4	5				1	16094-MB0-671	124 1967	CYLINDER HEAD COVER 2 B1 CYLINDER HEAD, FR. 3 B1
16 CARBUR	ETOR ASSY.	4	5	A A		2106014	1	16100-MB0-871 16100-MB0-871	1780980 1780980	CYLINDER HEAD, RR         6 B3           GASKET KIT A         50 D1           GASKET KIT B         51 D1
CARBUR	ETOR ASSY.	4	5 5	A A	*******	2106014	1	16100-MB0-872 16100-MB0-872	2424554 2424554	GEARSHIFT DRUM         38 C7           OIL FILTER         23 B11           OIL PAN         23 B11
	ETOR ASSY.		5	AC			1	16100-MB0-881	1780998	OIL PUMP 23 B11 PISTON 30 C3
17 CARBUR	ETOR ASSY. 1	4	5	A	*******	VD50E B	1	16101- <b>H</b> B0-871 16101- <b>HB</b> 0-871	1781004 1781004	PULSE ALTERNATOR 16 B8 STARTER CLUTCH 16 B8 STARTER MOTOR 22 B11
CARBUR	ETOR ASSY. 1	4	 5 5	A A A	 VD50E C	VD50E B	1 1 1	16101-#80-872 16101-#80-872 16101-#80-872	2431930 2431930 2431930	TENSIONER 10 B5 THERMOSTAT 40 C8 TRANSMISSION 36 C6 VALVE 8 B4
CARBUR	ETOR ASSY. 1	4	5	AC			1	16101-MBC-881	1781012	WATER P <sup>IPE</sup> 40 C8           WATER PUMP         20 B10
18 CARBUR	ETOR ASSY. 2	4	 5	A A	<b></b>	VD50E B	1	16102~ <b>HB0-</b> 871 16102- <b>HB0-</b> 871	1781020 1781020	
CARBUR	ETOR ASSY. 2	4 	5 5	A A A	VD50E C	VD50E B	1 1 1	16102-MB0-872 16102-MB0-872 16102-MB0-872	2431948 2431948 2431948	
	ETOR ASSY. 2		5	AC			1	16102-MB0-881	1781038	
19 CARBUR	ETOR ASSY. 3	4	5	A A	*******	VD50E B	1	16103-MB0-871 16103-MB0-871	1781046 1781046	
CARBUR	ETOR ASSY. 3	4	5	A A A	VD50E C	VD50E B	1 1 1	16103-MB0-872 16103-MB0-872 16103-MB0-872	2431955 2431955 2431955 2431955	
	ETOR ASSY. 3		-	AC	******	<b></b>	1	16103- <b>M</b> B0-881	1781053	
20 CARBUR	ETOR ASSY. 4	4	5	A A		VD50E B	1 1	16104-MB0-871 16104-MB0-871	1781061 1781061	
CARBUR	ETOR ASSY. 4	4	 5 5	A A A	VD50E C	VD50E B	1 1 1	16104-MB0-872 16104-MB0-872 16104-MB0-872	2431963 2431963 2431963	
CARBUR	ETOR ASSY. 4	4	5	AC			1	16104- <b>H</b> B0-881	1781079	
21 FUNNEL	, AIR	4	5			*******	4	16141- <b>H</b> B0-672	1317064	
22 PIN, KI	NDCK	4	5				8	16178-MB0-671	1244177	
23 T-JOIN	Τ	4	5	AC		******	2	16180-MB2-881	1707 <b>8</b> 68	

44 S AMERICAN HONDA MOTOR CO., LTD. 1993

VF700S'84 ENGINE NO.; RC22E-2000008 TD 2005978 VF700S'84 FRAME NO.; RC220-EM000007 TO EM005012 VF700S'84 ENGINE NO.; RC22E-2002575 TO 2006097 VF700S'84 FRAME ND.; RC221-EM000006 TD EM001081

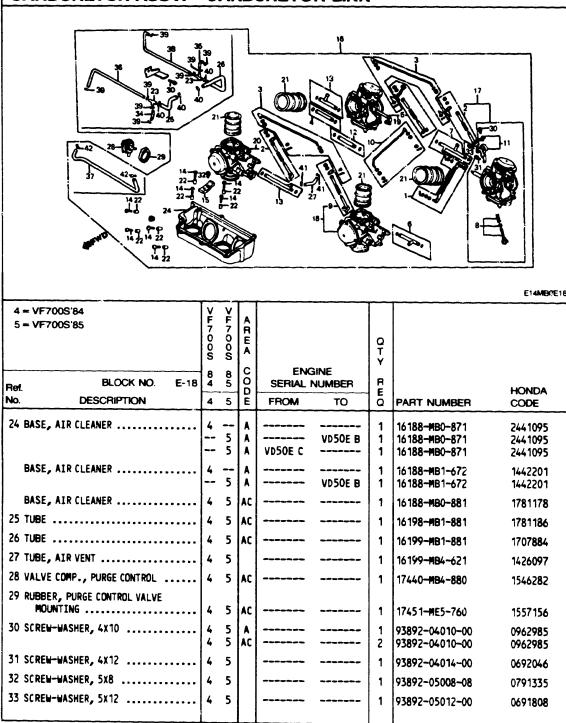
VF700S'85 ENGINE NO.; RC22E-2100001 TO 2103668 VF7005'85 FRAME ND.; RC220-FM100001 TO FM102800 VF700S'85 ENGINE NO.; RC22E-2100001 TO 2103285 VF700S'85 FRAME NO.; RC221-FM100001 TO FM100863

C10

@ AMERICAN HONDA MOTOR CO., LTD. 1993 45

GRID

## **CARBURETOR ASSY. • CARBURETOR LINK**



4 = VF70 5 = VF70		V F 7	F	A						CONTENTS
5=0170		0	VF700S	RE			a			TITLE PAGE GRID
		s S	ŝ	A			Ť			ALTERMATOR 18 B9 CAM CHAIN 10 B5
	BLOCK NO. E-18	84	8 5			gine Number	R			CAMSHAFT 8 B4 CARBURETOR ASSY 44 C10
Ref. No.	DESCRIPTION	F	5	DE	FROM	TO	EQ	PART NUMBER	HONDA CODE	CARBURETOR COMPONENT 48 C12 CARBURETOR LINK
34 TURE -	3.5X70 (BULK HOSE:		•				<u> </u>			CLUTCH 14 B7 CRANKCASE COVER, L. 20 B10
9500	1-35003-40M)	4	5	AC		******	1	95001-35070-40	0451807	CRANKCASE COVER. R 13 B6 CRANKSHAFT
	3.5X80 (BULK HOSE:		5							CROSS SHAFT 42 C9 CYLINDER BLOCK 26 C1
	1-35003-40M)	4	2	AC			1	95001-35080-40	0692087	CYLINDER HEAD COVER 2 B1 CYLINDER HEAD FR. 3 B1
	1-35001-40M)	4	5	AC			1	95001-35180-40	0335109	CYLINDER HEAD, RR. 6 B3 GASKET KIT A 50 D1
37 TUBE,	3.5x200 (BULK HOSE:									GASKET KIT B
	1-35001-40M)	4	5	AC			1	95001-35200-40	0371948	OIL FILTER 23 B11 OIL PAN 23 B11
38 TUBE, 1 9500	3.5x210 (BULK HOSE: 01-35001-40M)	4	5	AC			1	95001-35210-40	0299768	OIL PUMP 23 B11 PISTON 30 C3
39 CLIP,	TUBE, 87	4	5	AC			8	95002-02070	0250639	PULSE ALTERNATOR 16 B8 STARTER CLUTCH 16 B8
40 CLIP, -	TUBE, B10	4	5	AC			4	95002-02100	0250985	STARTER MOTOR 22 B11 TENSIONER 10 B5
41 CLIP, "	TUBE, B12	4	• 5				2	95002-02120	0335034	THERMOSTAT 40 C8 TRANSMISSION 36 C6
42 CLIP, F	BREATHER TUBE	4	5	AC			2	15772-500-010	0346569	VALVE 8 B4 WATER PIPE 40 C8
CLIP, F	BREATHER TUBE	4	5	AC		*	2	15772-500-013	0484089	WATER PUMP
							1			

46 & AMERICAN HONDA MOTOR CO., LTD. 1993

VF700S'84 ENGINE NO.; RC22E-2000008 TO 2005978 VF700S'84 FRAME NO.; RC220-EM000007 TO EM005012 VF700S'84 ENGINE NO.; RC22E-2002575 TO 2006097 VF700S\*84 FRAME NO.; RC221-EM000006 TO EM001081

VF700S'85 ENGINE ND.; RC22E-2100001 TO 2103668 VF700S'85 FRAME NO.; RC220-FM100001 TO FM102800 VF700S'85 ENGINE NO.; RC22E-2100001 TO 2103285 VF700S'85 FRAME NO.; RC221-FM100001 TO FM100863

C11

3 AMERICAN HONDA MOTOR CO, LTD. 1993

47

C11

GRID

CARBURETOR COMPONENT												
4 = VF700S'84 5 = VF700S'85	VF7005	VF700S	AREA			QTY		E14MB0E1801				
Ref. BLOCK NO. E-18-1 No. DESCRIPTION	84	8 5 5	CODE		BINE NUMBER TO	REO		HONDA				
			-	FROM		L <u>a</u>	PART NUMBER	CODE				
1 GASKET SET	4	5	A			4	16010-MB0-671	1241736				
GASKET SET	4	5	A	*******		4	16010-MB0-871	3516416				
GASKET SET	4	5	AC			4	16010-MB4-621	1426014				
GASKET SET	4	5	AC		******	4	16010-MB4-622	2249340				
GASKET SET	4	5	AC			4	16010-MB6-305	3911518				
GASKET SET	4	5	AC		*******	4	16010-MB6-681	2076362				
2 VALVE SET, FLOAT	4	5		******		4	16011-MB1-671	1435254				
3 FLOAT SET	4	5				4	16013-MB0-671	1241751				
4 CHAMBER SET, FLOAT	4				*****	4	16015-MB0-671	1241769				
5 SCREW SET A	1 2					4	16016-MF5-671	1438027				
6 SCREW SET C		5			~~~~~	3	16029-MB0-671	1241843				
7 PLATE SET, VALVE	1 I	5				4	16037-MB0-671	1241884				
8 VALVE SET, STARTER		5				4	16046-MA6-003	1241892				
9 SPRING, FR. VACUUM PISTON		5				2	16050-MB0-671	1241918				
10 SPRING, RR. VACUUM PISTON		5				2	16051-MB0-671	1241926				
11 SPRING	4	5				3	16052-MB0-671	1241934				
B & AMERICAN HONDA MOTOR CO., LTD. 1993	_							C12				

4 = VF700S'84 5 = VF700S'85	F 7	V F 7	A						CONTENTS
	0 0 5 8	700S	REAC	ENC	BINE	Q T Y			TITLEPAGE GALTERNATOR18 BSCAM CHAIN10 BSCAMSHAFT8 BS
Ref. BLOCK NO. E-18-1	4	5	00	SERIAL		RE		HONDA	CARBURETOR ASSY 44 C CARBURETOR COMPONENT 48 C CARBURETOR LINK 44 C
	4	5	E	FROM	TO	a	PART NUMBER	CODE	CLUTCH
12 SPRING	1 1	-				3	16053-MB0-671	1241942	CRANKCASE COVER, R 13 B
13 TOP COMP	1		A		ورو می برو می این می اید می	4	16107-ке8-004	1540301	CRANKSHAFT
TOP COMP					<i></i>	4	16107-MB0-671	1242023	CYLINDER BLOCK
TOP COMP						4	16108-ME5-671	1365378	CYLINDER HEAD, FR 3 B CYLINDER HEAD, RR 6 B
14 PISTON COMP., VACUUM		5			******	4	16111-MB0-871	1781087	GASKET KIT A
15 NEEDLE, FR. JET		5			******	2	16131-MB0-701	1781103	GEARSHIFT DRUM 38 C OIL FILTER
NEEDLE, RR. JET		5				2	16151-MB0-771	1317098	OIL PAN
16 NEEDLE, FR. JET		5				2	16131-MB0-701	1781103	PISTON
JET, NEEDLE (F)	1 :	5				2	16131-MB0-871	1781111	STARTER CLUTCH
JET, NEEDLE (F)		5				2	16131-MB3-881	1782994	TENSIONER 10 B
NEEDLE, RR. JET		5			ية بي كان الرياح	2	16151-MB0-?71	1317098	THERMOSTAT
JET, NEEDLE (F)		I				2	16151-MB0-881	1781129	VALVE
17 HOLDER, JET NEEDLE	I .				******	2	1615-MB0-871	1781137	WATER PUMP 20 B
18 HOLDER, JET NEEDLE		í			******	2	16167-MB0-871	1781152	
19 SCREW, PAN, 4X10						16	93500-04010-0A	0188359	
20 SCREW-WASHER, 4x16	1 ·	5				16	93892-04016-00	0692053	
21 JET, MAIN, #95		1	AC		*******		99101-393-0950	0481861	
JET, MAIN, # 122			A			2	99101-393-1220	1390491	
22 JET, MAIN, #98		- 1	AC		<i>Phé</i> boga		99101-393-0980	0476697	
JET, MAIN # 130			A		*******	2	99101-393-1300	1265271	
JET, SECONDARY MAIN (#98)	1	- 1	AC		******	2	\$9102-393-0980	0692111	
JET, SECONDARY MAIN, # 130		- 1	A		******	2	99102-393-1300	1782663	
23 JET, SLOW, #40	4	5			******	4	99103-437-0400	1317106	
	L					1	1		

GRID C12

VF700S'84 ENGINE NO.; RC22E-2000008 TO 2005978

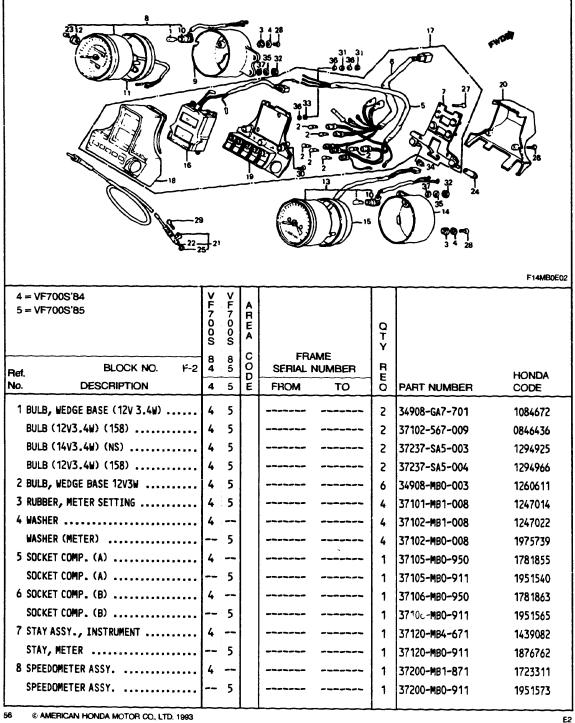
VF700S'84 FRAME NO.; RC220-EM000007 TO EM005012 VF700S'84 ENGINE NO.; RC22E-2002575 TO 2006097 VF700S'84 FRAME NO.; RC221-EM000006 TO EM001081 VF700S'85 ENGINE ND.; RC22E-2100001 TO 2103668 VF700S'85 FRAME ND.; RC220-FM100001 TO FM102800 VF700S'85 ENGINE ND.; RC22E-2100001 TO 2103285 VF700S'85 FRAME ND.; RC221-FM100001 TO FM100863

GASKET KIT A		
GASRET NITA	GASKET KIT B	CONTENTS
4 - VF7005'B4         Y         A         P         Y         A           5 - VF7005'B4         5 - VF7005'B5         Y         Y         A         P         P         P         A         P         P         P         A         P	A = VF700S'84         Y         A         B         B         C         ENGINE         P         A         A         O         V         A         B         B         C         C         P         F         F         A         B         O         V         A         C         O         V         A         C <thc< th=""> <thc< th="">         C</thc<></thc<>	CUNTENTS           TITLE         PAGE GRID           ALTERNATOR         18 B9           CAM CHAIN         10 B5           CAMSHAFT         8 B4           CARBURETOR ASSY         44 C10           CARBURETOR COMPONENT         45 C12           CARBURETOR COMPONENT         44 C10           CLUTCH         14 B7           CRANKCASE COVER, R.         13 B6           CRANKSHAFT         30 C3           CROSS SHAFT         42 C9           CYLINDER BLOCK         26 C1           CYLINDER HEAD, COVER         2 B1           CYLINDER HEAD, COVER         2 B1           CYLINDER HEAD, RR         6 B3           GASKET KIT B         51 D1           GEARSHIFT DRUM         38 C7           OIL FILTER         23 B11           OIL PUMP         23 B11           OIL PUMP         23 B11           OIL PUMP         23 B11           OIL PUMP         2 B1           TENSIONER         10 B5           THANSMISSION         36 C6           VALVE         8 B4           WATER PUMP         20 B10
VF700S'84 FRAME ND.; RC221-EM000006 TO EM001081 VF700S'85 FRAME ND.; RC221-FM100001 TO FM100863		GRID D1

GASKET KIT B							]	4 = VF700S'84	V V F F			Γ			CONTENTS
								Ref. BLOCK NO. EOP-2	V F 7 000 8 8 5 4 5	C O D	Engine Serial Number FROM TO	Q T Y R E Q	HONDA PART NUMBER CODE	TITLE ALTERNA CAM CHA CAMSHA CARBURI CARBURI CLUTCH CRANKC CRANKC	PAGE GRIE
4 = VF700S'84				τ	<b></b>	NOILL								CROSS S CYLINDE CYLINDE CYLINDE CYLINDE CYLINDE GASKET GEARSHI OIL FILTE OIL PAN OIL FILTE OIL PAN OIL PLINTE STON PULSE AL STARTEF STARTEF TENSION THERMO TRANSMI	HAFT       42 C9         R BLOCK       26 C1         R HEAD COVER       2 B1         R HEAD, FR       3 B1         R HEAD, FR       6 B3         KIT A       50 D1         KIT B       51 D1         FT DRUM       38 C7         FT DRUM       38 C3         LTERNATOR       16 B8         CLUTCH       16 B8         MOTOR       22 B11         ER       10 B5         STAT       40 C8         SSION       36 C6
5 = VF700S'85				QTY										WATER F	8 84 1975 - 40 C8 20 810 20 810
Ref. BLOCK NO. EOP-2 No. DESCRIPTION	8 8 4 5 4 5	DE	SERIAL NUMBER FROM TO	R E Q	PART NUMBER	HONDA CODE									
<ul> <li>16 O-RING, 14.7X2.2 (ARAI)</li> <li>O-RING, 14.8X2.2</li> <li>17 O-RING, 18X2.8</li> <li>18 O-RING, 3X70</li> <li>O-RING, 70X3</li> <li>19 SEAL, WATER PIPE</li> <li>20 O-RING, 13X2.5</li> <li>21 WASHER, DRAIN PLUG, 12MM</li> </ul>	4 5 4 5 4 5 4 5 4 5 4 5			1 1 1 1 1 2	91313-MB0-003 91313-MG7-004 91314-MB0-003 91314-MJ0-000 91314-300-000 91315-MB0-013 91335-567-000 94109-12000	1260868 3353620 1260876 1690767 0483826 1435239 0422428 0171868									
52 © AMERICAN HONDA MOTOR CO., LTD, 1993					<u> </u>	~~~~~~~~~~~~~~~~~~~~~~~~~~~~~~~~~~~~~~~	]								
VF700S'84 ENGINE NO.; RC22E-2000008 TO VF700S'84 FRAME NO.; RC220-EM000007 TO VF700S'84 ENGINE NO.; RC22E-2002575 TO	EM005	012 97	VF700S'85 FRAM	E NO.;	; RC22E-2100001 TO ; RC220-FM100001 TO ; ; RC22E-2100001 TO ;	FM102800	د					ر ئ	IMERICAN HONDA MOTOR CO., LTD. 1993 53		
VF700S'84 FRAME ND.; RC221-EM000006 TO	EM0010	081	VF700S'85 FRAM	E NO.;	RC221-FM100001 TO I	FM100863	-							GRID	D2

HEADLIGHT		4 = VF700S'84 5 = VF700S'85		V V F F A	, <u> </u>			7 Г	CONTENTS
$\begin{array}{c c c c c c c c c c c c c c c c c c c $	рант NUMBER Вало-мв4-671 1654367 100-мв4-671 1654367 1654367 1654367 13105-мв4-671 1670256 1390517	5 == VF700S'85 Ref. No. DE 14 BOLT, RECESSE 15 BOLT, FLANGE,	BLOCK NO. F-1 SCRIPTION 50, 5X12 6X35 6X35	45	SERI	 1 2	HONDA CODE           92301-05012-0A         3022571           96000-06035-02         0807354           96001-06035-02         3996105	ᆃᄚᆱᇡᇡᇎᇰᇰᇈᅇᇬᇤᇆᇆᇎᇎᇎᇎᇎᇎᇗᇗᇗᇗᇗᇗᇗᇗᇗᇗᇗᇗᇗᇗᇗᇗᇗᇗᇗᇗᇗᇗ	LE         PAGE         GRID           CHOMETER         56         E2           ICLEANER         97         F10           ITTERY         95         F9           AKE CALIPER, FR         76         E12           AKE CALIPER, FR         61         E4           AKE PANEL, RR         80         F2           AKE PANEL, RR         80         F2           AKE PEDAL         102         G1           BLES         59         E3           INSTER (AC)         132         H4           JTCH MASTER CYLINDER         64         E6           NTROL LEVER         59         E3           INDER, FR         70         E9           VDER, RR         112         G6           AL DRIVEN GEAR         84         F4           AME         123         G11           E1 VALVE         87         F5           NDLEBAR         66         E7           ADUIGHT         54         E1           RN         68         E8           FFLER         100         F12           DIATOR         120         G10           AL         ABSORBER
4 COVER, RUBBER       4 5        1 3         5 BULB, HEADLIGHT (H4 JA12v60/55w)       4 5        1 3         BULB, 12v60/55w H4       4 5        1 3         6 CASE, HEADLIGHT       4 5        1 6	33180-422-003         0692178           34901-MC7-601         1288612           34901-MC7-601AH         3924347           31301-MB0-950         1782291								RE HARNESS 117 G8
8 BRACKET COMP., L.       4 5        1 6         9 BRACKET COMP., R.       4 5        1 6         10 STAY, R. HEADLIGHT       4 5        1 6	51302-MB4-003       1715994         51303-MB4-003       1716000         51304-MB4-003       1716018         51312-MB0-951       1782358         51313-MB0-951       1782366								
12 BOLT, FLANGE, 8X16       4       5        2       9         BOLT, SPECIAL FLANGE, 8X16       4       5        2       9         13 BOLT, SPECIAL FLANGE, 8X26       4       5        2       9	P0106-MB2-000         1431188           P0110-ME4-000         1380948           P0183-438-000         0765651           P2300-05012-0A         1378108								
VF700S'84 FRAME ND.; RC220-EM000007 TO EM005012 VF700S'85 FRAME ND.; R VF700S'84 ENGINE ND.; RC22E-2002575 TO 2006097 VF700S'85 ENGINE ND.;	E1 RC22E-2100001 TO 2103668 RC220-FM100001 TO FM102800 RC22E-2100001 TO 2103285 RC221-FM100001 TO FM100863	·		·ł.		 ¢ /	L IMERICAN HONDA MOTOR CO., LTD. 1993	55	RID E1

## **SPEEDOMETER • TACHOMETER**

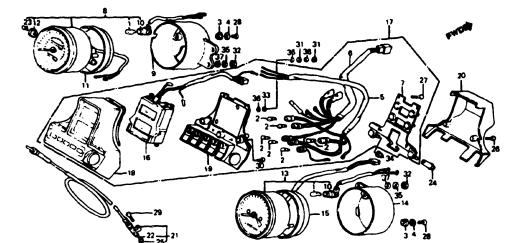


4 = VF700S'84 5 = VF700S'85	V F	V F 7	A						CONTENTS
5 = VF700S'85	7 0 0 S	7 0 0 S	R E A			QTY			TITLEPAGE GRIDTACHOMETER56 E2AIR CLEANER97 F10
Ref. BLOCK NO. F-2	8	8 5	0 0	FRA SERIAL	NUMBER	R			BATTERY 95 F9 BRAKE CALIPER, FR. 76 E12 BRAKE MASTER, FR. 61 E4
No. DESCRIPTION	4	5	D E	FROM	TO	E Q	PART NUMBER	HONDA CODE	BRAKE PANEL RR. 80 F2 BRAKE PEDAL 102 G1
9 COVER, SPEEDOMETER	4					1	37202- <b>MB</b> 0-950	1781871	CABLES 59 E3 CANISTER (AC) 132 H4
COVER, SPEEDOMETER	4	5				1	37202-MB0-951	1975747	CLUTCH MASTER CYLINDER 64 E6 CONTROL LEVER 59 E3
10 SOCKET COMP., ILLUMINATION	4	5				2	37203-MB1-870	1723329	CYLINDER 61 E4 ELECTRIC PARTS 117 G8
11 RUBBER, SPEEDOMETER	4	5				1	37204-MB1-008	1247089	FENDER, FR. 70 E9 FENDER, RR. 112 G6
12 KNOB, TRIP METER	4	5				1	37220 <b>-MB</b> 4-671	1439124	FINAL DRIVEN GEAR 84 F4 FRAME 123 G11
13 TACHOMETER ASSY.	4	~-	ł			1	37250-MB1-871	1723337	FUEL TANK 87 F5 FUEL VALVE 87 F5
TACHOMETER ASSY.		5			******	1	37250 <b>-MB0-</b> 911	1951581	HANDLEBAR 66 E7
14 COVER, TACHOMETER	4					1	37252-MB0-950	1781897	HORN 68 EB
COVER, TACHOMETER	4	5				1	37252-MB0-951	1975754	MUFFLER 100 F12 RADIATOR 120 G10
15 RUBBER, TACHOMETER	4	5				1	37254-MB1-008	1247139	SEAT
16 METER, TEMPERATURE & GEAR POSITION	4	·				1	37450 <b>-MB</b> 0-950	1781905	SHOCK ABSORBER 110 GS SHOCK ABSORBER, FR 71 E9 SIDE COVER 92 F8 SPARK UNIT 112 G6
METER, TEMPERATURE & GEAR POSITION		5				1	37450- <b>MB</b> 0-911	2094936	SPEEDOMETER 56 E2 STAND 106 G3 STEERING STEM 68 E8
METER, TEMPERATURE & GEAR POSITION		5			*******	1	37450-MB0-912	2274728	STEP         104         G2           STRIPE         128         H2           SWINGARM         108         G4
17 BOX ASSY., PILOT	4					1	37600-MB0-950	1781913	SWITCHES 59 E3
BOX ASSY., PILOT		5				1	37600-MB0-912	2094944	TAILLIGHT 116 G8 TOOLS 126 H1
BOX ASSY., PILOT		5				1	37600-MB0-913	2101616	TOP BRIDGE 66 E7 TURN SIGNAL 114 G7
18 BOX ASSY., PILOT UPPER	4	5				1	37610- <b>MB</b> 4-671	1439165	WHEEL FR.         78 F1           WHEEL RR.         82 F3
19 BOX ASSY., PILOT LOWER	4	5				1	37617- <b>HB</b> 4-671	1439173	WIRE HARNESS 117 G8
20 COVER, LOWER	4	5				1	37618- <b>HB</b> 4-671	1439181	
21 CABLE ASSY., SPEEDOMETER	4	5				1	44830-ME5-000	1328954	
22 CABLE, INNER	4	5				1	44831-ME5-300	1436856	
23 SCREW, PAN, 2X6	4	5			******	1	90102-434-671	1060656	
24 NUT, INSTRUMENT SETTING	4	5				1	90303-MB1-000	1251255	
25 O-RING, 6.8X1.9	4	5	İ			1	91301-027-000	0018044	
0-RING, 6.8X1.9	4	5				1	91306-PJ4-000	2373447	
0-RING B, 6.8x1.9	4	5				1	91310-MC7-003	1218569	
26 SCREW, PAN, 3x10	4	5				2	93500-03010-0G	1089614	
27 SCREW, PAN, 3x20	4	5				4	93500-03020	0056796	
SCREW, PAN, 3x20	4	5				4	93500-03020-0A	0252171	
SCREW, PAN, 3X20	4	5				4	93500-03020-1A	1458769	
	<b>-</b>		4	4		Ê, j	MERICAN HONDA MOTOR (	CO., LTD. 1993 57	

VF700S'84 ENGINE NO.; RC22E-2000008 TO 2005978 VF700S'84 FRAME NO.; RC220-EM000007 TO EM005012 VF700S'84 ENGINE NO.; RC22E-2002575 TO 2006097 VF700S'84 FRAME NO.; RC221-EM000006 TO EM001081

VF700S'85 ENGINE NO.; RC22E-2100001 TO 2103668 VF700S'85 FRAME NO.; RC220-FM100001 TO FM102800 VF700S'85 ENGINE ND.; RC22E-2100001 TD 2103285 VF700S'85 FRAME NO .; RC221-FM100001 TO FM100863

SPEEDOMETER • TACHOMETER		



	0	~ 1	E			a		
-	8	F700S8	• C	FRA		Y		
let. BLOCK NO. F-2 IO. DESCRIPTION	4	5	O D E	SERIAL I	TO	R E Q	PART NUMBER	HONDA CODE
28 SCREW, OVAL, 4x8	4	5				4	93700-04008-0B	0412338
29 SCREW, OVAL, 5x20	4	5				1	93700-05020-0G	0768721
30 SCREW, TAPPING, 3X10	4	5				2	93901-32220	1018290
31 NUT, HEX., 3MM	4	5				2	94001-03000-0s	0166694
32 NUT, HEX., 6MM	4	5				4	94001-06000-05	0156067
NUT, HEX., 6MM	4	5				4	94001-06200-0s	2043255
33 NUT, HEX., 3MM	4	5			******	1	94002-03000-05	1458777
34 NUT CAP, 8MM	4	5				1	94021-08020-05	0169524
35 WASHER, PLAIN, 6909	4	5				4	94101-06000	0059071
WASHER, PLAIN, 6MM	4	5				4	94101-06080	3136074
WASHER, PLAIN, 6MM	4	5			/	4	94101-06800	0345900
36 WASHER, SPRING, 3MM	4	5			******	3	94111-03800	0285668
37 WASHER, SPRING, 6MM	4	5				4	94111-06000	0058974

CONTROL LEVER • SWITCHES • CABLES

								F14MB0E03
4 = VF700S'84 5 = VF700S'85	VF7005 8	VF7005 8		FRA	ME	Q T Y		
Ref. BLOCK NO. F-3	4	5	0	SERIAL I	NUMBER	RE		HONDA
No. DESCRIPTION	4	5	E	FROM	то	ā	PART NUMBER	CODE
1 CABLE COMP. A, THROTTLE	4	5				1	17910- <b>M</b> B0-950	1781384
2 CABLE COMP. B, THROTTLE	4	5	ļ			1	17920- <b>M</b> B0-950	1781392
3 CABLE COMP., CHOKE	4	5				1	17950 <b>-#</b> 80-950	1781400
4 LEVER, CHOKE	4	5				1	17962-KE8-700	1669324
LEVER, CHOKE	4	5				1	17962-KE8-701	1741313
5 BAND B1, WIRE	4	5				2	32161-404-000	0468819
6 SWITCH ASSY., STARTER/ENGINE STOP	4				*******	1	35130 <b>-MB</b> 3-670	1743087
SWITCH ASSY., STARTER/ENGINE STOP	4					1	35130-MB3-770	1832351
SWITCH ASSY., STARTER/KILL		5				1	35130-MB0-910	1876713
SWITCH ASSYH., STARTER/KILL		5				1	35130-MB0-911	4025573
SWITCH ASSY., STARTER/ENGINE STOP		5	Î.			1	35130-MB4-681	2250546
7 SWITCH ASSY., TURN SIGNAL	4	5			******	1	35200-мв0-950	1781848
SWITCH ASSY., TURN SIGNAL	4	5			# 14 # 0 × 0 %	1	35200-MB0-951	2797173
8 PIPE, THROTTLE GRIP	4	5				1	53141-300-010	0237586
9 GRIP, R. HANDLEBAR	4	5			******	1	53165-390-780	0483420
10 GRIP, L. HANDLEBAR	4	5				1	53166-390-780	0483438

58 © AMERICAN HONDA MOTOR CO., LTD. 1993

VF700S'84 ENGINE NO.; RC22E-2000008 TO 2005978 VF700S'84 FRAME NO.; RC220-EM000007 TO EM005012 VF700S'84 ENGINE NO.; RC22E-2002575 TO 2006097 VF700S'84 FRAME NO.; RC221-EM000006 TO EM001081

VF700S'85 ENGINE NO.; RC22E-2100001 TD 2103668 VF700S'85 FRAME ND.; RC22O-FM100001 TD FM102800 VF700S'85 ENGINE ND.; RC22E-2100001 TD 2103285 VF700S'85 FRAME ND.; RC221-FM100001 TD FM100863 EЗ

© AMERICAN HONDA MOTOR CO., LTD. 1993 59

CONTENT	S
TITLE P	AGE GRID
TACHOMETER	56 E2
AIR CLEANER	97 F10
BATTERY	95 F9
BRAKE CALIPER, FR.	
BRAKE MASTER, FR.	61 E4
BRAKE PANEL, RR	
BRAKE PEDAL	102 G1
CABLES	
CANISTER (AC)	
CLUTCH MASTER CYLINDER	
CONTROL LEVER	
CYLINDER	
ELECTRIC PARTS	
FENDER, FR.	70 E9
FENDER, RR.	
FINAL DRIVEN GEAR	
FRAME	
FUEL TANK	
FUEL VALVE	
HANDLEBAR	66 E7
HEADLIGHT	54 E1
HORN	68 E8
MUFFLER	
RADIATOR	120 G10
SEAT	90 F7
SHIFT PEDAL	
SHOCK ABSORBER	
SHOCK ABSORBER, FR.	
SIDE COVER	
SPARK UNIT	
STAND STEERING STEM	68 E8
STEP	
STRIPE	128 H2
SWINGARM	
SWITCHES	
TAILLIGHT	
TOOLS	. 126 H1
TOP BRIDGE	
TURN SIGNAL	
WHEEL, FR.	
WHEEL RR	
WIRE HARNESS	

GRID

E3

CONTROL LEVER • SWITCHES • CABLES	FRONT BRAKE MASTER • CYLINDER
FIADECO	
4 = VF700S'84VVV $5 = VF700S'85$ $F = F = A$ $Q$ $0 = 0$ $0 = 0$ $Q$ $0 = 0$ $0 = 0$ $0 = 0$ $A$ $T$ $S = S$ $S = S$ $C$ $F = 3$ $B = 0$ $C$ $F = 3$	$4 = VF700S'84 \qquad F + A \qquad F + B \qquad C \qquad F + A \qquad F + B \qquad C \qquad F + A \qquad F + B \qquad C \qquad F + A \qquad F + B \qquad C \qquad F + A \qquad F + B \qquad C \qquad F + A \qquad F + B \qquad $
NO.         DESCHIPTION         4         5         E         FROM         TO         Q         PART NUMBER         CODE           11 MIRROR, R.         4         5          1         88110-HB0-003         1250703           12 MIRROR, L.         4         5          1         88120-HB0-003         1250729           13 SCREW-WASHER, 5X20         4         5          1         93892-05020-07         1078351           14 SCREW-WASHER, 5X28         4         5          2         93892-05028-07         0692673           15 SCREW-WASHER, 5X45         4         5          1         93892-05045-07         0692699           15 SCREW-WASHER, 5X45         4         5          1         93892-05045-07         0692699	No.         DESCRIPTION         4         5         E         FROM         TO         G         PART NUMBER         CODE           1         SWITCH ASSY., FR. STOP         4         5          1         35340-MA5-671         0952267           SWITCH ASSY., FR. STOP         4         5          1         35340-ML7-000         2409803           SWITCH ASSY., FR. STOP         4         5          1         35340-ML5-600         2542421           2         HOSE, L. FR. BRAKE         4           1         45124-MB0-950         1782036           HOSE, L. FR. BRAKE           1         45125-MB0-950         1782044           HOSE, R. FR. BRAKE          1         45125-MB0-950         1782051           3         HOSE, R. FR. BRAKE          1         45126-MB0-950         1782051           4

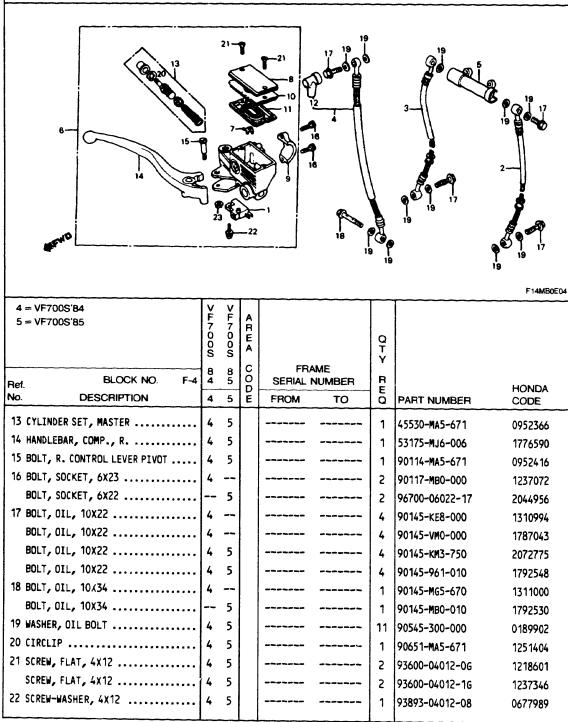
CONTEN	ITS
	PAGE GRID
ACHOMETER	56 E2
R CLEANER	97 F10
TTERY	95 F9
AKE CALIPER FR	76 E12
KE MASTER FR	. 61 E4
AKE PANEL RR.	80 F2
	102 G1
BLES	59 E3
NISTER (AC)	132 H4
TCH MASTER CYLIND	ER 64 E6
NTROL LEVER	59 E3
INDER	61 E4
ECTRIC PARTS	117 G8
NDER. FR.	70 E9
VAL DRIVEN GEAR	84 F4
	123 G11
AME EL TANK	87 F5
EL VALVE	87 F5
NDLEBAR	
ADLIGHT	54 E1
RN	68 EB
FFLER	100 F12
DIATOR	
T	
T PEDAL	102 G1
	110 G5
CK ABSORBER, FR.	71 E9
	92 F8
	112 G6
EDOMETER	56 E2
ND	106 G3
ERING STEM	68 E8
P	104 G2
RIPE	104 G2
	128 H2
ITCHES LLIGHT	59 E3
ILLIGHT	
ols P Bridge	126 H1
	66 E7
RN SIGNAL	
HEEL, FR.	78 F1
	82 F3
RE HARNESS	

VF700S'84 ENGINE ND.; RC22E-2000008 TO 2005978 VF700S'84 FRAME NG.; RC220-EM000007 TO EM005012 VF7005'84 ENGINE ND.; RC22E-2002575 TD 2006097 VF7005'84 FRAME ND.; RC221-EM000006 TO EM001081

VF700S'85 ENGINE ND.; RC22E-2100001 TO 2103668 VF700S'85 FRAME ND.; RC220-FM100001 TO FM102800 VF700S'85 ENGINE ND.; RC22E-2100001 TO 2103285 VF700S'85 FRAME NO.; RC221-FM100001 TO FM100863

**E4** 

#### FRONT BRAKE MASTER • CYLINDER



4 = VF7009 5 = VF7009			V N F I 7 1 0 (								CONTEN	ITS
			7 ( 0 ( 5 5					Q T Y			TITLE TACHOMETER AIR CLEANER	PAGE GRI 56 E2 97 F10
Ref.		F-4			3	FRA SERIAL I	NUMBER	RE		HONDA	BATTERY BRAKE CALIPER FR BRAKE MASTER FR	95 F9 76 E12 61 E4
No.	DESCRIPTION		4 5	E	-	FROM	TO	0	PART NUMBER	CODE	BRAKE PANEL RR BRAKE PEDAL	80 F2 102 G1
22 SCREW-WA	SHER, 4X12		4 5	5			******	1	93893-04012-18	0954412	CABLES CANISTER (AC)	59 E3 132 H4
23 NUT, FLA	NGE, 6MM		4 -			******			94050-06000	0471623	CLUTCH MASTER CYLINE CONTROL LEVER	DER 64 E6 59 E3
		-		5   A 5   A		~~~~~~		1	94050-06000 94050-06000	0471623 0471623	CYLINDER ELECTRIC PARTS	61 E4 117 G8
NUT, CAP	, 6MM			1		FM102423		1	90201-415-000	0670?29	FENDER FR.	70 E9
·		-		A	c	FM100246	******	1	90201-415-000	0670729	FINAL DRIVEN GEAR	84 F4
											FUEL TANK	123 G11 87 F5
											FUEL VALVE HANDLEBAR	87 F5 66 E7
											HEADLIGHT	54 E1 68 E8
											MUFFLER	100 F12
											HADIATOR	120 G10 90 F7
											SHIFT PEDAL SHOCK ABSORBER	102 G1 110 G5
											SHOCK ABSORBER, FR.	71 E9
											SIDE COVER SPARK UNIT	92 F8 112 G6
											SPEEDOMETER STAND	56 E2 106 G3
											STEERING STEM	68 E8
											STEP	104 G2 128 H2
											SWINGARM SWITCHES	108 G4
											TAILLIGHT	59 E3 116 G8
											TOOLS TOP BRIDGE	126 H1 66 E7
											TURN SIGNAL	114 G7
											WHEEL FR. WHEEL RR.	78 F1 82 F3
											WIRE HARNESS	117 G8
			4	1					1			

62 § AMERICAN HONDA MOTOR CO., LTD. 1993

VF700S'84 ENGINE NO.; RC22E-2000008 TO 2005978 VF700S'84 FRAME NO.; RC220-EM000007 TO EM005012 VF700S'84 ENGINE NO.; RC22E-2002575 TO 2006097 VF700S'84 FRAME ND.; RC221-EM000006 TD EM001081

VF700S'85 ENGINE NO.; RC22E-2100001 TO 2103668 VF700S'85 FRAME ND.; RC220-FM100001 TO FM102800 VF700S'85 ENGINE NO.; RC22E-2100001 TO 2103285 VF700S'85 FRAME ND .; RC221-FM100001 TD FM100863

E5

	LUTCH MASTER CYLI	N	DE	R					
								17-00-00	-17 16
	= VF700S'84 = VF700S'85	V F 7	VF700	AR					F14MB0E0
		0 0 5	0 0 S	E A			Q T Y		
Ref.	BLOCK NO. F-5	8 4	S 8 5	A C O D	FRA SERIAL I	NUMBER	T		HONDA
	BLOCK NO. F-5 DESCRIPTION	8	S 8	А С О			T Y R	PART NUMBER	HONDA CODE
Ret. No.	DESCRIPTION CYLINDER ASSY., CLUTCH MASTER	8 4	S 8 5	A C O D	SERIAL I	NUMBER	T Y R E	PART NUMBER 22880-MB0-950	
Ref. No. 1 2	DESCRIPTION CYLINDER ASSY., CLUTCH MASTER ROD, PUSH	8 4 4	8 5 5	A C O D	SERIAL I	NUMBER	T Y R E Q		CODE
Ref. No. 1 2 3	DESCRIPTION CYLINDER ASSY., CLUTCH MASTER ROD, PUSH BUSH	8 4 4	S 8 5 5 5 5	A C O D	SERIAL I	NUMBER	T Y R E Q 1	22880-MB0-950	CODE 1781566
Ref. No. 1 2 3	DESCRIPTION CYLINDER ASSY., CLUTCH MASTER ROD, PUSH BUSH PISTON SET, CLUTCH MASTER	B4 4 4	S 8 5 5 5 5 5 5	A C O D	SERIAL I	NUMBER	Т Ү В Е О 1 1	22880-MB0-950 22884-MB0-006 22885-MB0-006	CODE 1781566 1245729 1245737
Ref. No. 1 2 3	DESCRIPTION CYLINDER ASSY., CLUTCH MASTER ROD, PUSH BUSH PISTON SET, CLUTCH MASTER CYLINDER	B4 4 4	S 8 5 5 5 5 5 5 5	A C O D	SERIAL I	NUMBER	T Y REQ 1 1 1	22880-#B0-950 22884-#B0-006 22885-#B0-006 22886-#B0-305	CODE 1781566 1245729 1245737 1245745
Ref. No. 1 2 3 4	DESCRIPTION CYLINDER ASSY., CLUTCH MASTER ROD, PUSH BUSH PISTON SET, CLUTCH MASTER CYLINDER PIPE ASSY., CLUTCH	B4 4 4	S 8 5 5 5 5 5 5 5 5 5 5	A C O D	SERIAL I	NUMBER	T Y R E Q 1 1 1 1	22880-#B0-950 22884-#B0-006 22885-#B0-006 22886-#B0-305 22900-#B0-951	CODE 1781566 1245729 1245737 1245745 1789304
Ref. No. 1 2 3 4 5 6	DESCRIPTION CYLINDER ASSY., CLUTCH MASTER ROD, PUSH BUSH PISTON SET, CLUTCH MASTER CYLINDER PIPE ASSY., CLUTCH SWITCH ASSY., CLUTCH	B4 4 4	S 85 5 5 5 5 5 5 5 5 5 5	A C O D	SERIAL I	NUMBER	T Y REQ 1 1 1 1	22880-MB0-950 22884-MB0-006 22885-MB0-006 22886-MB0-305 22900-MB0-951 35330-MB0-003	CODE 1781566 1245729 1245737 1245745 1789304 1246859
Ref. No. 1 2 3 4 5 6 7	DESCRIPTION CYLINDER ASSY., CLUTCH MASTER ROD, PUSH BUSH PISTON SET, CLUTCH MASTER CYLINDER PIPE ASSY., CLUTCH SWITCH ASSY., CLUTCH PROTECTOR	B4 4 4	S 8 5 5 5 5 5 5 5 5 5 5 5 5 5 5 5 5 5	A C O D	SERIAL I	NUMBER	T Y REQ 1 1 1 1 1	22880-#B0-950 22884-#B0-006 22885-#B0-006 22886-#B0-305 22900-#B0-951 35330-#B0-003 45512-#A6-006	CODE 1781566 1245729 1245737 1245745 1789304 1246859 1235688
Ref. No. 1 2 3 4 5 6 7 8	DESCRIPTION CYLINDER ASSY., CLUTCH MASTER ROD, PUSH BUSH PISTON SET, CLUTCH MASTER CYLINDER PIPE ASSY., CLUTCH SWITCH ASSY., CLUTCH PROTECTOR CAP, MASTER CYLINDER	BA 4 4 4 4 4 4 4 4 4 4 4 4 4 4 4 4 4 4 4	S 8 5 5 5 5 5 5 5 5 5 5 5 5 5 5 5 5	A C O D	SERIAL / FROM	NUMBER TO	T Y E Q 1 1 1 1 1 1 1 1 1	22880-MB0-950 22884-MB0-006 22885-MB0-006 22886-MB0-305 22900-MB0-951 35330-MB0-003 45512-MA6-006 45513-KE5-026	CODE 1781566 1245729 1245737 1245745 1789304 1246859 1235688 1771112
Ref. No. 1 2 3 4 5 6 7 8 9	DESCRIPTION CYLINDER ASSY., CLUTCH MASTER ROD, PUSH BUSH PISTON SET, CLUTCH MASTER CYLINDER PIPE ASSY., CLUTCH SWITCH ASSY., CLUTCH PROTECTOR CAP, MASTER CYLINDER HOLDER, MASTER CYLINDER		s 85 5 5 5 5 5 5 5 5 5 5 5 5 5 5 5 5 5 5	A C O D	SERIAL I	NUMBER TO	T Y REO 1 1 1 1 1 1 1 1 1	22880-MB0-950 22884-MB0-006 22885-MB0-006 22886-MB0-305 22900-MB0-951 35330-MB0-003 45512-MA6-006 45513-KE5-026 45517-MB0-006	CODE 1781566 1245729 1245737 1245745 1789304 1246859 1235688 1771112 1235738
Ref. No. 1 2 3 4 5 6 7 8 9 10	DESCRIPTION CYLINDER ASSY., CLUTCH MASTER ROD, PUSH BUSH PISTON SET, CLUTCH MASTER CYLINDER PIPE ASSY., CLUTCH SWITCH ASSY., CLUTCH PROTECTOR CAP, MASTER CYLINDER HOLDER, MASTER CYLINDER PLATE, DIAPHRAGM	84 4 4 4 4 4 4 4 4 4 4 4 4 4 4 4 4 4 4	s 85 5 5 5 5 5 5 5 5 5 5 5 5 5 5 5 5 5 5	A C O D	SERIAL / FROM	NUMBER TO	TY REO 1 1 1 1 1 1 1 1 1 1	22880-MB0-950 22884-MB0-006 22885-MB0-006 22886-MB0-305 22900-MB0-951 35330-MB0-003 45512-MA6-006 45513-KE5-026 45517-MB0-006 45518-MB4-671	CODE 1781566 1245729 1245737 1245745 1789304 1246859 1235688 1771112 1235738 1666890
Ref. No. 1 2 3 4 5 6 7 8 9 10 11	DESCRIPTION CYLINDER ASSY., CLUTCH MASTER ROD, PUSH BUSH PISTON SET, CLUTCH MASTER CYLINDER PIPE ASSY., CLUTCH SWITCH ASSY., CLUTCH SWITCH ASSY., CLUTCH PROTECTOR PROTECTOR HOLDER, MASTER CYLINDER PLATE, DIAPHRAGM	BA A 4 4 4 4 4 4 4 4 4 4 4 4 4 4 4 4 4 4	S 85 5 5 5 5 5 5 5 5 5 5 5 5 5 5 5 5 5 5	A C O D	SERIAL / FROM	NUMBER TO	TY REO 1 1 1 1 1 1 1 1 1 1 1 1 1	22880-MB0-950 22884-MB0-006 22885-MB0-006 22886-MB0-305 22900-MB0-951 35330-MB0-003 45512-MA6-006 45513-KE5-026 45513-KE5-026 45518-MB4-671 45520-MA5-672	CODE 1781566 1245729 1245737 1245745 1789304 1246859 1235688 1771112 1235738 1666890 1547256
Ref. No. 1 2 3 4 5 6 7 8 9 10 11 12	DESCRIPTION CYLINDER ASSY., CLUTCH MASTER ROD, PUSH BUSH PISTON SET, CLUTCH MASTER CYLINDER PIPE ASSY., CLUTCH SWITCH ASSY., CLUTCH SWITCH ASSY., CLUTCH PROTECTOR CAP, MASTER CYLINDER HOLDER, MASTER CYLINDER DIAPHRAGM BOOT, MASTER CYLINDER	84 4 4 4 4 4 4 4 4 4 4 4 4 4 4 4 4 4 4	S 85 5 5 5 5 5 5 5 5 5 5 5 5 5 5 5 5 5 5	A C O D	SERIAL / FROM	NUMBER TO	TY REO 1 1 1 1 1 1 1 1 1 1 1 1 1	22880-MB0-950 22884-MB0-006 22885-MB0-006 22885-MB0-305 22900-MB0-951 35330-MB0-003 45512-MA6-006 45513-KE5-026 45517-MB0-006 45518-MB4-671 45520-MA5-672 45522-422-000	CODE 1781566 1245729 1245737 1245745 1789304 1246859 1235688 1771112 1235738 1666890 1547256 0692822
Ref. No. 1 2 3 4 5 6 7 8 9 10 11 12 13	DESCRIPTION CYLINDER ASSY., CLUTCH MASTER ROD, PUSH BUSH PISTON SET, CLUTCH MASTER CYLINDER PIPE ASSY., CLUTCH SWITCH ASSY., CLUTCH ROTECTOR CAP, MASTER CYLINDER HOLDER, MASTER CYLINDER PLATE, DIAPHRAGM BOOT, MASTER CYLINDER LEVER COMP., L. HANDLE	84 4 4 4 4 4 4 4 4 4 4 4 4 4 4 4 4 4 4	s s 5 5 5 5 5 5 5 5 5 5 5 5 5 5 5 5 5 5	A C O D	SERIAL / FROM	NUMBER TO	TY REO 1 1 1 1 1 1 1 1 1 1 1 1 1	22880-MB0-950 22884-MB0-006 22885-MB0-006 22885-MB0-305 22900-MB0-951 35330-MB0-003 45512-MA6-006 45513-KE5-026 45517-MB0-006 45518-MB4-671 45520-MA5-672 45522-422-000 53178-KE8-006	CODE 1781566 1245729 1245737 1245745 1789304 1246859 1235688 1771112 1235738 1666890 1547256 0692822 1373992
Ref. No. 1 2 3 4 5 6 7 8 9 10 11 11 12 13 14 1	DESCRIPTION CYLINDER ASSY., CLUTCH MASTER ROD, PUSH BUSH PISTON SET, CLUTCH MASTER CYLINDER PIPE ASSY., CLUTCH SWITCH ASSY., CLUTCH SWITCH ASSY., CLUTCH PROTECTOR CAP, MASTER CYLINDER HOLDER, MASTER CYLINDER DIAPHRAGM BOOT, MASTER CYLINDER	BA A 4 4 4 4 4 4 4 4 4 4 4 4 4 4 4 4 4 4	S 85 5 5 5 5 5 5 5 5 5 5 5 5 5 5 5 5 5 5	A C O D	SERIAL / FROM	NUMBER TO	TY REO 1 1 1 1 1 1 1 1 1 1 1 1 1	22880-MB0-950 22884-MB0-006 22885-MB0-006 22885-MB0-305 22900-MB0-951 35330-MB0-003 45512-MA6-006 45513-KE5-026 45517-MB0-006 45518-MB4-671 45520-MA5-672 45522-422-000	CODE 1781566 1245729 1245737 1245745 1789304 1246859 1235688 1771112 1235738 1666890 1547256 0692822

= VF700S'85 BLOCK NO. DESCRIPTION BOLT, SOCKET, 6X22 BOLT, OIL, 10X22 BOLT, OIL, 10X22 BOLT, OIL, 10X22 BOLT, OIL, 10X22 WASHER, OIL BOLT CIRCLIP, INTERNAL, 18MM (NISSIN SCREW, FLAT, 4X12 SCREW-WASHER, 4X12 SCREW-WASHER, 4X12 NUT, FLANGE, 6MM NUT, CAP, 6MM	4 	5 5 5 5 5 5 5	REA CODE		AME NUMBER TO	2 2 4 1 2 2	PART NUMBER 96700-06022-17 90145-KE8-000 90145-KM3-750 90145-V70-000 90145-961-010 90545-300-000 90651-377-003 93600-04012-06 93600-04012-16	HONDA CODE 2044956 1310994 2072775 1787043 1792548 0189902 0400572 1218601 1237346	TTLEPAGEGitTACHOMETER5656AFR CLEANER97BATTERY9556BRAKE CALIPER, FR76BRAKE MASTER, FR61BRAKE PANEL, RR80BRAKE PEDAL102GCABLES59CANISTER (AC)132CANISTER (AC)132CUTCH MASTER CYLINDER64CONTROL LEVER59CYLINDER61ELECTRIC PARTS117GIFINDER, FR70FENDER, RR112GIFILQFRAME123GIFUEL TANKBRAME123GIFUEL TANKBRAME66FUEL TANKBRAME66FUEL TANKBRAMEBRAMEFUEL TANKBRAMEBRAMEFUEL TANKBRAMEFUEL TANKBRAMEBRAMEFUEL TANKBRAMEBRAMEFUEL TANKBRAME <t< th=""></t<>
BOLT, SOCKET, 6X22         BOLT, OIL, 10X22         WASHER, OIL BOLT         CIRCLIP, INTERNAL, 18MM (NISSIN         SCREW, FLAT, 4X12         SCREW, FLAT, 4X12         SCREW-WASHER, 4X12         NUT, FLANGE, 6MM	···· 4 ···· 4 ···  4 ···· 4 ···· 4 ···· 4 ···   4 ····· 4 ···· 4 ···· 4 ····· 4 ········	5 5 5 5 5 5 5 5 5 5 5 5 5 5 5 5 5 5 5	E	FROM		2 2 2 2 2 2 4 1 2 2 2	96700-06022-17 90145-KE8-000 90145-KM3-750 90145-VN0-000 90145-961-010 90545-300-000 90651-377-003 93600-04012-06	2044956 1310994 2072775 1787043 1792548 0189902 0400572 1218601	BRAKE PEDAL102GCABLES59E3CANISTER (AC)132H4CLUTCH MASTER CYLINDER64E6CONTROL LEVER59E3CYLINDER61E4ELECTRIC PARTS117G4FENDER, FR70E8FENDER, RR112G4FINAL DRIVEN GEAR84FAME123G5FUEL TANK87F5FUEL VALVE87F5
BOLT, OIL, 10x22         WASHER, OIL BOLT         CIRCLIP, INTERNAL, 18MM (NISSIN         SCREW, FLAT, 4x12         SCREW, FLAT, 4x12         SCREW-WASHER, 4x12         NUT, FLANGE, 6MM	4 	5 5 5 5 5 5 5 5 5 5 5 5 5 5 5 5 5 5 5				2 2 2 2 4 1 2 2 2 4 1 2 2	90145-KE8-000 90145-KM3-750 90145-V70-000 90145-961-010 90545-300-000 90651-377-003 93600-04012-06	1310994 2072775 1787043 1792548 0189902 0400572 1218601	CABLES59CANISTER (AC)132HACLUTCH MASTER CYLINDERGUTCH MASTER CYLINDER64CONTROL LEVER59CYLINDER61ELECTRIC PARTS117GIFENDER, FRFENDER, FR112GIFINAL DRIVEN GEAR84F4FRAME123GIFUEL TANK87F5FUEL VALVE87
BOLT, OIL, 10X22         BOLT, OIL, 10X22         BOLT, OIL, 10X22         BOLT, OIL, 10X22         WASHER, OIL BOLT         CIRCLIP, INTERNAL, 18MM (NISSIN         SCREW, FLAT, 4X12         SCREW, FLAT, 4X12         SCREW-WASHER, 4X12         NUT, FLANGE, 6MM	4 4 4 4 4 4 4 4 4 4 4 4 4 4	5 5 5 5 5 5 5 5 5 5 5 5 5 5 5 5 5 5 5				2 2 2 4 1 2 2	90145-KM3-750 90145-V70-000 90145-961-010 90545-300-000 90651-377-003 93600-04012-06	2072775 1787043 1792548 0189902 0400572 1218601	CONTROL LEVER5953CYLINDER6164ELECTRIC PARTS117G4FENDER, FR7056FENDER, RR112G4FINAL DRIVEN GEAR84F4FRAME123G6FUEL TANK87F5FUEL VALVE87F5
BOLT, OIL, 10X22 BOLT, OIL, 10X22 WASHER, OIL BOLT CIRCLIP, INTERNAL, 18MM (NISSIN SCREW, FLAT, 4X12 SCREW, FLAT, 4X12 SCREW-WASHER, 4X12 SCREW-WASHER, 4X12 NUT, FLANGE, 6MM	4 4 4 4 4 4 4 4 4 4 4 4	5 5 5 5 5 5 5 5 5 5 5 5 5 5 5 5 5 5 5				2 2 4 1 2 2	90145-v70-000 90145-961-010 90545-300-000 90651-377-003 93600-04012-06	1787043 1792548 0189902 0400572 1218601	ELECTRIC PARTS 117 G FENDER, FR. 70 E FENDER, RR. 112 G FINAL DRIVEN GEAR 84 F4 FRAME 123 G FUEL TANK 87 F5 FUEL VALVE 87 F5
BOLT, OIL, 10X22 WASHER, OIL BOLT CIRCLIP, INTERNAL, 18MM (NISSIN SCREW, FLAT, 4X12 SCREW, FLAT, 4X12 SCREW-WASHER, 4X12 SCREW-WASHER, 4X12 NUT, FLANGE, 6MM	4 4 4 4 4 4 4 4 4 4 4	5 5 5 5 5 5 5 5 5 5 5 5 5 5 5 5 5 5 5				2 4 1 2 2	90145-961-010 90545-300-000 90651-377-003 93600-04012-06	1792548 0189902 0400572 1218601	FENDER RR 112 G FINAL DRIVEN GEAR 84 F4 FRAME 123 G FUEL TANK 87 F5 FUEL VALVE 87 F5
WASHER, OIL BOLT CIRCLIP, INTERNAL, 18MM (NISSIN SCREW, FLAT, 4x12 SCREW, FLAT, 4x12 SCREW-WASHER, 4x12 SCREW-WASHER, 4x12 NUT, FLANGE, 6MM	4 N) 4 4 4 4 4 4 4 4 4 4 4	5 5 5 5 5 5 5 5 5 5				4 1 2 2	90545-300-000 90651-377-003 93600-04012-06	0189902 0400572 1218601	FRAME         123 G <sup>2</sup> FUEL TANK         87 F5           FUEL VALVE         87 F5
CIRCLIP, INTERNAL, 18MM (NISSIN SCREW, FLAT, 4X12	N) 4 4 4 4 4 4 4 4 4	5 5 5 5 5 5 5 5 5 5 5				1 2 2	90651-377-003 93600-04012-06	0400572 1218601	FUEL VALVE 87 F5
SCREW, FLAT, 4X12 SCREW, FLAT, 4X12 SCREW-WASHER, 4X12 SCREW-WASHER, 4X12 NUT, FLANGE, 6MM	···· 4 ···· 4 ···· 4 ···· 4 ···· 4 ···· 4 ···· 4	5 5 5 5 5 5 				2 2	93600-04012-0G	1218601	
SCREW, FLAT, 4x12 SCREW-WASHER, 4x12 SCREW-WASHER, 4x12 NUT, FLANGE, 6MM	···· 4 ···· 4 ···· 4 ···· 4 ···· -	5 5 5 				z	1		HEADLIGHT 54 E1
SCREW-WASHER, 4x12	··· 4 ··· 4 ··· 4 ··· -	5 5 					93600-06012-16	1237346	HORN 68 EE
SCREW-WASHER, 4x12	···· 4 ···· 4 ···	5			******	1			RADIATOR 120 G
NUT, FLANGE, 6MM	4					•	93893-04012-08	0677989	SEAT 90 F? SHIFT PEDAL 102 G1
		5		1		1	93893-04012-18	0954412	SHOCK ABSORBER 110 GS SHOCK ABSORBER, FR. 71 ES
NUT, CAP, 6MM						1	94050-06000	0471623	SIDE COVER 92 F8 SPARK UNIT 112 G0
NUT, CAP, 6994			A AC				94050-06000 94050-06000	0471623	SPEEDOMETER 56 E2
NUTy CAT'y One		5	A	FM102423			90201-415-000	0471623 0670729	STAND 106 G STEERING STEM 68 EE STEP 104 G
		5	AC	FM100246		1	90201-415-000	0670729	STRIPE         128 H2           SWINGARM         108 G           SWITCHES         59 E3           TAILLIGHT         116 G           TOOLS         126 H1           TOP BRIDGE         66 E7           TURN SIGNAL         114 G           WHEEL FR         72 F1           WHEEL RR         82 F3           WIRE HARNESS         117 G

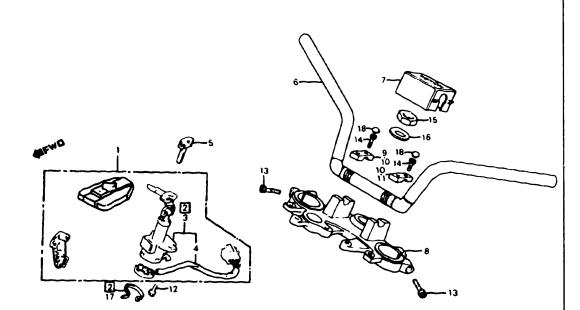
GRID

**E6** 

VF700S'84 ENGINE ND.; RC22E-2000008 TO 2005978

VF700S'84 FRAME ND.; RC220-EM000007 TO EM005012 VF700S'84 ENGINE ND.; RC22E-2002575 TO 2006097 VF700S'84 FRAME ND.; RC221-EM000006 TO EM001081 VF700S'85 ENGINE NO.; RC22E-2100001 TO 2103668 VF700S'85 FRAME NO.; RC220-FM100001 TO FM102800 VF700S'85 ENGINE NO.; RC22E-2100001 TO 2103285 VF700S'85 FRAME NO.; RC221-FM100001 TO FM100863

# HANDLEBAR • TOP BRIDGE



Refer to the following selection table to select the lock or blank key.

Туре	Key No.
TYPE 1	A** , B**
TYPE 2	C** , D**
<b>1</b> : 0 1 2 2 4 5 8 2 0 0	

•: 0, 1, 2, 3, 4, 5, 6, 7, 8 or 9

		F14MB0E06T
66	8 AMERICAN HONDA MOTOR CO., LTD. 1993	E7

VF700S'84 ENGINE ND.; RC22E-2000008 TO 2005978 VF700S'84 FRAME ND.; RC220-EM000007 TD EM005012 VF700S'84 ENGINE ND.; RC22E-2002575 TO 2006097 VF700S'84 FRAME ND.; RC221-EM000006 TD EM001081

VF700S'85 ENGINE NO.; RC22E-2100001 TO 2103668 VF700S'85 FRAME NO.; RC220-FM100001 TO FM102800 VF700S'85 ENGINE NO.; RC22E-2100001 TO 2103285 VF700S'85 FRAME NO.; RC221-FM100001 TO FM100863

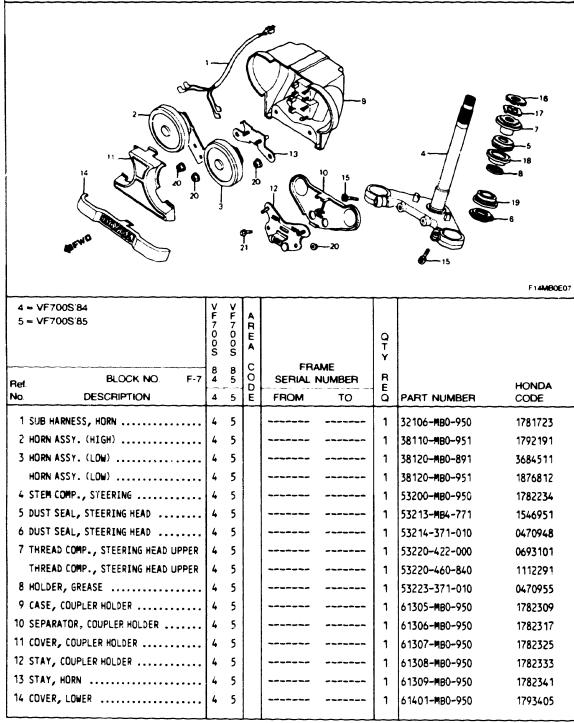
4	V F	V F	A						CONTEN	rs
5 = 47700385	7 0 0 <b>S</b>	7 0 0 <b>S</b>	R E A			Q T Y			TACHOMETER AIR CLEANER	PAGE GRID 56 E2 97 F10
BLOCK NO. F-6	8 4	8 5		FRA SERIAL I	AME NUMBER	R			BATTERY BRAKE CALIPER FR BRAKE MASTER FR	95 F9 76 E12
Ref. DESCRIPTION	4	5	D E	FROM	TO	E Q	PART NUMBER	HONDA CODE	BRAKE PANEL RR BRAKE PEDAL	61 E4 80 F2 102 G1
1 KEY SET	4		A			1	35010-MB0-950	1781814	CABLES CANISTER (AC)	59 E3 132 H4
KEY SET	4		AC			1	35010-MB0-960	1781822	CLUTCH MASTER CYLINDE	
KEY SET		5	A			1	35010-#80-910	1876671	CYLINDER ELECTRIC PARTS	61 E4
KEY SET		5	AC		******	1	35010-#80-920	1876689	FENDER FR FENDER RR	70 E9
2 SWITCH ASSY., COMBINATION & LOCK .		5				1	35100-MB0-911	1876697	FINAL DRIVEN GEAR	84 F4 123 G11
3 SWITCH ASSY., COMBINATION & LOCK .	4					1	35100-MB0-911	1876697	FUEL TANK	87 F5 87 F5
SWITCH ASSY., COMBINATION & LOCK .	4					1	35100-мв0-950	1789312	HANDLEBAR	66 E7 54 E1
4 BASE COMP., CONTACT	4					1	35101-#80-950	1789320	HORN	68 E8 100 F12
BASE COMP., CONTACT	4	5				1	35101-MB0-910	1876705	RADIATOR	120 G10 90 F7
5 KEY, BLANK (TYPE 1)	[	5			******	(1)	35121-K⊮3-771	3029840	SHIFT PEDAL	102 G1
KEY, BLANK (TYPE 1)		5			******		35121-MA6-811	1246750	SHOCK ABSORBER SHOCK ABSORBER, FR	110 G5 71 E9
KEY, BLANK (TYPE 2)	1	-			******	1	35122-KW3-771	3029857	SIDE COVER SPARK UNIT	92 F8 112 G6
KEY, BLANK (TYPE 2)		5				(1)	35122-MAô-811	1246768	SPEEDOMETER STAND	56 E2 106 G3
6 HANDLEBAR	1	-				1	53100-MB0-950	1782218	STEERING STEM	68 E8 104 G2
7 COVER, HANDLE						1	53105-480-950	1782226	STRIPE SWINGARM	128 H2 108 G4
8 BRIDGE, FORK TOP					EM000407	1	53230-1180-305	1809532	SWITCHES TAILLIGHT	59 E3 116 G8
BRIDGE, FORK TOP		5	Ì	E#000408			53230-MB0-950 53230-MB0-950	1782259 1782259	TOOLS TOP BRIDGE	126 H1 66 E7
9 HOLDER, R. UPPER	1				E#000407	1 ·	53235-HB0-305	1809540	TURN SIGNAL WHEEL FR	114 G7 78 F1
10 HOLDER, UPPER				EM000408		2	53235-HB0-950	1877075	WHEEL RR WIRE HARNESS	82 F3 117 G8
		5				Ž	53235-MB0-950	1877075		
HOLDER, UPPER				EM000408		2	53235-ML4-000 53235-ML4-000	4008488 4008488		
11 HOLDER, L. UPPER	1				EM000407	1	53236-MB0-305	1809557		
12 BOLT, FLANGE, 8x19	1	5			*******	2	90104-HJ1-000	1735307		
13 BOLT, SOCKET, 7X38	4	5				2	90151-HB0-000	1251081		
14 BOLT, HEX. SOCKET, 8x32	4	5				4	90185-371-000	0409029		
15 NUT, STEERING STEM	4	5				1	90304-KA2-000	1037605		
16 WASHER, STEERING STEM	1	5				1	90503-428-900	1037613		
17 BAND, SELF LOCK		5				1	91058- <b>H</b> G9-680	1852409		
BAND, SELF LOCK	1	5			******	1	91058- <b>M</b> G9-681	1928605		
18 CAP, SOCKET BOLT	4	5				4	91456-371-770	0432195		
							L			

F AMERICAN HONDA MOTOR CO., LTD: 1993 67

GRID

E7

#### STEERING STEM • HORN



	= VF700S'84 = VF700S'85	V F 7	V F	A						CONTEN	rs
5	= VF / 005 85	0	7 0 0	RE			a				PAGE GRID
		s S	S	A			T Y			TACHOMETER AIR CLEANER BATTERY	56 E2 97 F10
	BLOCK NO. F-7	8	8 5	C 0		NME NUMBER	R			BRAKE CALIPER FR	95 F9 76 E12
Ref. No.	DESCRIPTION		5	D E	FROM	TO	EQ	PART NUMBER	HONDA	BRAKE MASTER, FR. BRAKE PANEL, RR.	61 E4 80 F2
15	BOLT, SOCKET, 10X30	4	5				2	90152 <b>-#B</b> 0-000	1251107	BRAKE PEDAL CABLES CANISTER (AC)	102 G1 59 E3 132 H4
	THREAD, STEERING HEAD TOP (B)						1	90302-425-830	0823930	CLUTCH MASTER CYLINDE	
	WASHER, LOCK						1	90506-425-830	0823948	CYLINDER ELECTRIC PARTS	61 E4 117 G8
	BEARING, HEAD PIPE UPPER	i				******	1	91015-KT8-005	2492825	FENDER, FR.	70 E9
	BEARING, HEAD PIPE UPPER	4	5				1	91015-HB4-771	1547132	FENDER, RR. FINAL DRIVEN GEAR	112 G6 84 F4
19	BEARING, HEAD PIPE LOWER	4	5			*******	1	91016-KT8-005	2492833	FRAME FUEL TANK	123 G11 87 F5
	BEARING, HEAD PIPE LOWER	4	5				1	91016-MB4-771	1547140	FUEL VALVE HANDLEBAR	87 F5 66 E7
20	NUT, FLANGE, 6MM	4	5				6	94050-06000	0471623	HEADLIGHT	54 E1 68 E8
21	BOLT, FLANGE, 6x10	4	5				2	95700-06010-07	0663930	MUFFLER RADIATOR	100 F12 120 G10
	BOLT, FLANGE, 6x10	4	5				2	95701-06010-07	2374734	SEAT SHIFT PEDAL	90 F7 102 G1
				l						SHOCK ABSORBER SHOCK ABSORBER, FR	110 G5 71 E9
										SIDE COVER SPARK UNIT	92 F8 112 G6
										SPEEDOMETER	56 E2 106 G3
 									1	STEERING STEM	68 E8 104 G2
										STRIPE	128 H2
		ł								SWINGARM SWITCHES	108 G4 59 E3
										TAILLIGHT TOOLS	116 G8 126 H1
										TOP BRIDGE	66 E7
									1	TURN SIGNAL WHEEL FR	114 G7 78 F1
										WHEEL RR WIRE HARNESS	82 F3 117 G8
L		1		1	1		1	1		1	

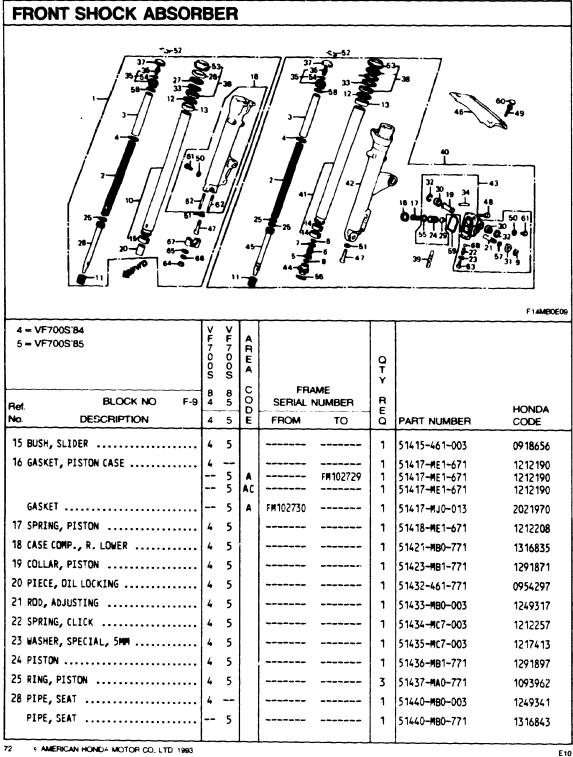
68 CAMERICAN HONDA MOTOR CO., LTD: 1993

VF700S'84 ENGINE ND.; RC22E-2000008 TD 2005978 VF70OS'84 FRAME ND.; RC220-EM000007 TD EM005012 VF70OS'84 ENGINE ND.; RC22E-2002575 TD 2006097 VF70OS'84 FRAME ND.; RC221-EM000006 TD EM001081 VF700S'85 ENGINE NO.; RC22E-2100001 TO 2103668 VF700S'85 FRAME NO.; RC22O-FM100001 TO FM102800 VF700S'85 ENGINE NO.; RC22E-2100001 TO 2103285 VF700S'85 FRAME NO.; RC221-FM100001 TO FM100863 E8

S AMERICAN HONDA MOTOR CO., LTD: 1993

**E8** 

FRONT FENDER	FRONT SHOCK ABSORBER		ONTE	INTS
FRONT FENDER           Image: second	Image: second	TITLE TACHOME AIR CLEAN BATTERY BRAKE CA BRAKE PA BRAKE PA BRAKE PA BRAKE PA BRAKE PA BRAKE PA BRAKE PA BRAKE PA BRAKE PA CABLES CANISTER CLUTCH M CONTROL CYLINDER F FENDER F FENDER F FINAL DRIN FUEL TAN FUEL TAN FUEL VALV HANDLEBA HEADLIGH HORN MUFFLER RADATOR SHIFT PED SHOCK AB	TER ER STER, FR STER, FR VEL RR DAL (AC) ASTER CYLI LEVER PARTS R R FE R R FE SORBER SORBER SORBER STEM	PAGE GRID 56 E2 97 F10 95 F9 76 E12 61 E4 80 F2 102 G1 59 E3 61 E4 117 G8 70 E9 112 G6 84 F4 123 G11 87 F5 87 F5 87 F5 86 E7 54 E1 68 E8 100 F12 120 G10 90 F7 102 G1 110 G5
	11 SPRING, FR. SHOCK REBOUND       4       5        2       51412-HE1-671       1212182         12 RING, BACK UP       4       5        2       51412-461-003       0910844         RING, BACK UP       4       5        2       51412-461-305       1038827         13 BUSH, GUIDE       4       5        2       51414-461-003       0918649         14 BUSH, SLIDER       4       5        2       51415-MC5-003       1260678         BUSH, SLIDER       4       5        2       51415-MC5-013       2248078			
70 • AMERICAN HONDA MOTOR CO. LTD 1993 E9 VF700S'84 ENGINE NO.; RC22E-2000008 TO 2005978 VF700S'85 ENGINE ND.; RC22E-2100001 TD 2103668	CAMERICAN HONDA MOTOR CC. LTD 1993 71			
VF700S'84 FRAME ND.; RC220-EM000007 TD EM005012 VF700S'85 FRAME ND.; RC220-FM100001 TD FM102800				
VF700S'84 ENGINE ND.; RC22E-2002575 TD 2006097 VF700S'85 ENGINE ND.; RC22E-2100001 TD 2103285 VF700S'84 FRAME ND.; RC221-EM000006 TD EM001081 VF700S'85 FRAME ND.; RC221-FM100001 TD FM100863		GRID		E9



4 = VF700S' 5 = VF700S'	-	V F	V F	A						CONTENTS
	63	7 0 0 S 8	700S	R E A C	FRA	ME	Q T Y			TITLEPAGE GRTACHOMETER56 E2AIR CLEANER97 F10BATTERY95 F9
Ret.	BLOCK NO. F-9	4	5	00	SERIAL		RE		HONDA	BRAKE CALIPER, FR. 76 E12 BRAKE MASTER, FR. 61 E4 BRAKE DANGI BR. 60 E0
No.	DESCRIPTION	4	5	E	FROM	то	<u>a</u>	PART NUMBER	CODE	BRAKE PANEL RR 80 F2 BRAKE PEDAL 102 G1
29 RUBBER, S	TOPPER	4	5			~~~~~	1	51441-MC7-003	1212281	CABLES 59 E3 CANISTER (AC) 132 H4
30 BOOT, PIS	TON CASE	4	5				2	51442-MC7-003	1212299	CLUTCH MASTER CYLINDER 64 E6 CONTROL LEVER 59 E3
31 WASHER, L	. SIDE	4	5			***	1	51444-MB1-771	1291905	CYLINDER 61 E4 ELECTRIC PARTS 117 G8
32 HOLDER, B	OOT	4	5			******	2	51445-MC7-003	1212315	FENDER FR. 70 E9 FENDER RR. 112 G6
33 CIRCLIP,	INTERNAL, SOMM	4	5			******	2	51447-461-003	0910885	FINAL DRIVEN GEAR 84 F4 FRAME 123 G1
34 PIN, PARA	LLEL	4	5			******	1	51448-MB1-771	1390723	FUEL TANK 87 F5 FUEL VALVE 87 F5
35 BOLT ASSY	., FR. SHOCK	4	5				Z	51450-MB0-003	1249358	HANDLEBAR 66 E7
36 VALVE COM	IP., AIR (SHOWA)	4	5				2	51456-469-013	0950428	HEADLIGHT 54 E1 HORN 68 E8
37 CAP ASSY.	, VALVE	4	5				2	51457-MB0-003	1249366	MUFFLER 100 F12 RADIATOR 120 G1
38 SEAL SET,	FR. FORK	4					2	51490-MC5-305	1249382	SEAT 90 F7 SHIFT PEDAL 102 G1
SEAL SET,	FR. SHOCK	4	5			******	2	51490-KAZ-003	4130118	SHOCK ABSORBER 110 G5 SHOCK ABSORBER, FR 71 E9
SEAL SET,	FR. FORK	4	5				Z	51490-MC5-315	1846476	SIDE COVER 92 FE SPARK UNIT 112 GE
39 MARK, FR.	FORK	4	5			*****	1	51496-#07-670	1249390	SPEEDOMETER 56 E2 STAND 106 G3
40 SHOCK ABS	ORBER ASSY., L. FR	4	5				1	51500-MB0-952	1876994	STEERING STEM 68 EE STEP 104 G
41 PIPE COMP	., L. FR. SHOCK	4	5			~~~~~	1	51510-MB0-951	1782176	STRIPE 128 Hz
42 CASE COMP	., L. LOWER	4	5			******	1	51521-MB0-951	1782 184	SWINGARM 108 G4 SWITCHES 59 E3
43 CASE ASSY	., L. PISTON	4	5			******	1	51530-MB1-771	1291947	TAILLIGHT 116 GE TOOLS 126 H1
44 PIECE B, (	DIL LOCK	4	5			******	1	51532-MB1-771	1291954	TOP BRIDGE 66 E7 TURN SIGNAL 114 G
45 PIPE, L. S	SEAT	4	5				1	51540-MC5-003	1316876	WHEEL FR. 78 F1 WHEEL RR. 82 F3
46 STABILIZE	ER, FR. SHOCK	4	5			******	1	53240-MB0-000	1252501	WIRE HARNESS 117 G
47 BOLT, SOC	KET, 8MM	4	5				2	90116-283-010	0254 169	
48 BOLT, SOC	KET	4	5				4	90118-MC7-003	1258300	
49 BOLT, SOC	KET, 8x1?	4	5				4	90153-MB0-000	1251123	
BOLT, SOC	KET, 8x17	4	5				4	90153-#80-405	4222808	
50 GASKET, F	R. FORK DRAIN VALVE	4	5			******	2	90543-273-000	0052209	
	PECIAL, 8MM						2	90544-283-000	0259457	
52 RING, SNA	P	4	5			~~~~~~	2	90601-438-730	1259605	
	Т						2	91254-KAZ-003	4085528	
	, FR. FORK		5				2	91254-461-003	0911552	
	., FR. FORK	1	5			*******	2	91254-461-004	1020700	
	.8x1.9		5			*******	2	91301-469-003	0874768	
	.8x1.9	1	5				2	91305-323-000	0258012	
					L			L		

VF700S'84 ENGINE ND.; RC22E-2000008 TD 2005978 VF700S'84 FRAME NO.; RC220-EM000007 TO EM005012 VF700S'84 ENGINE NO.; RC22E-2002575 TO 2006097 VF700S'84 FRAME ND .; RC221-EM000006 TO EM001081

VF700S'85 ENGINE NO.; RC22E-2100001 TO 2103668 VF700S'85 FRAME NO.; RC220-FM100001 TO FM102800 VF700S'85 ENGINE NO.; RC22E-2100001 TO 2103285 VF700S'85 FRAME NO .; RC221-FM100001 TO FM100863

E10

						<b></b>	T	
FRONT SHOCK ABSORBER	1 1	F700S'85	V V F F 7 7					
$\begin{array}{c} & & & & & & \\ & & & & & & \\ & & & & & $	No.	BLOCK NO. F-9 DESCRIPTION	0 0 0 0 S S	SERI	RAME L NUMBER	QTY FEQ	PART NUMBER	HONDA
	63 SCRE	EW, 5X10	4 5			1	93510-05010-0A	
		, HEX., 8MM				5		0173583
16150 A		HER, PLAIN, 8MM				2	94030-08000	0114686
		HER, SPRING, 8MM					94101-08000	0059097
10	1 1 1	DER 1C, FR. FORK AXLE				2	94111-08000	0058982
$ \begin{array}{c ccccccccccccccccccccccccccccccccccc$		L, STEEL, #5 (5/32)					95014-41000 96211-05000	0255653 0058917
	F14MB0E09							
4 = VF700S'84 V V 5 = VF700S'85 F F A								
Ref. BLOCK NO. F-9 4 5 0 SERIAL NUMBER R								
No. DESCRIPTION 4 5 E FROM TO Q PART NUMBER	HONDA CODE					1		
54 O-RING, 5.6X1.9 (ARAI)	1366574							
55 O-RING D, 13.8X2.4 (SHOWA) 4 5 1 91305-MC7-003	1213222							
0-RING D, 13.8X2.4 (SHOWA) 4 5 1 91308-MC7-003	1251552							
0-RING, 13.8X2.4 (NOK)	2373504							
56 O-RING E, 33.5X2 4 5 1 91306-MC7-003	1213230							
57 O-RING, 6.8x1.9 4 5 1 91306-PJ4-000	2373447							
0-RING B, 6.8x1.9 4 5 1 91310-MC7-003	1218569							
58 O-RING, 29X2.4 4 5 2 91356-371-000	0471300							
59 D-RING, 49.4X3.1 4 5 1 91399-MB0-003	1260900			ĺ				
60 CAP, SOCKET BOLT, 8MM 4 5 4 91455-MB0-010	2332187							
61 BOLT, HEX., 6X8 4 5 2 92000-06008-0A	0724377							
BOLT, HEX., 6X8 4 5 2 92101-06008-0A	2504868							
62 BOLT, STUD, 8x50 4 5 2 92700-08050-3B	04 16966							
BOLT, STUD, 8X50 4 5 2 92900-08028-3B	2892685							
63 SCREW, PAN, 5x10 4 5 1 93500-05010-0A	0156976							
SCREW, PAN, 5x10 4 5 1 93500-05010-1A	0814343							
74 E AMERICAN HONDA MOTOR CO., LTD. 1993	E11			1		L		
VF7005'84 ENGINE NO.; RC22E-2000008 TO 2005978 VF7005'85 ENGINE NO.; RC22E-2100001 TO 21						ŝ	AMERICAN HONDA MOTOR CO	LTD 1993
vF700S'84 FRAME ND.; RC220-EM000007 TO EM005012         vF700S'85 FRAME ND.; RC220-FM100001 TO FM           vF700S'84 ENGINE ND.; RC22E-2002575 TO 2006097         vF700S'85 ENGINE ND.; RC22E-2100001 TO 21           vF700S'84 FRAME ND.; RC221-EM000006 TO EM001081         vF700S'85 FRAME ND.; RC221-FM100001 TO FM	102800 103285							

E11

**CONTENTS** 

CLUTCH MASTER CYLINDER 64 E6

PAGE GRID 56 E2 97 F10

95 F9

76 E12

61 E4

80 F2

102 G1

59 E3

132 H4

59 E3

61 E4

70 E9

112 G6

84 F4

123 G11

87 F5

87 F5

66 E7

54 E1

68 E8

100 F12

120 G10

90 F7

102 G1

110 G5

71 E9

92 F8

56 E2

106 G3

68 EB

104 G2

128 H2

108 G4

59 E3

116 G8

126 H1

66 E7

114 G7

78 F1

82 F3

117 G8

112 G6

117 G8

TITLE TACHOMETER

AIR CLEANER BATTERY

BRAKE CALIPER FR.

BRAKE MASTER, FR.

BRAKE PANEL RR.

BRAKE PEDAL

CANISTER (AC)

CONTROL LEVER

ELECTRIC PARTS

FINAL DRIVEN GEAR

CABLES

CYLINDER

FENDER FR

FENDER RR

FUEL TANK

FUEL VALVE

HANDLEBAR

HEADLIGHT

FRAME

HORN

SEAT

MUFFLER

RADIATOR

SHIFT PEDAL

SIDE COVER

SPARK UNIT

STAND

STEP

STRIPE

SWINGARM

SWITCHES

TAILLIGHT

TOP BRIDGE

TURN SIGNAL

WIRE HARNESS

WHEEL FR.

WHEEL AR

75

GRID

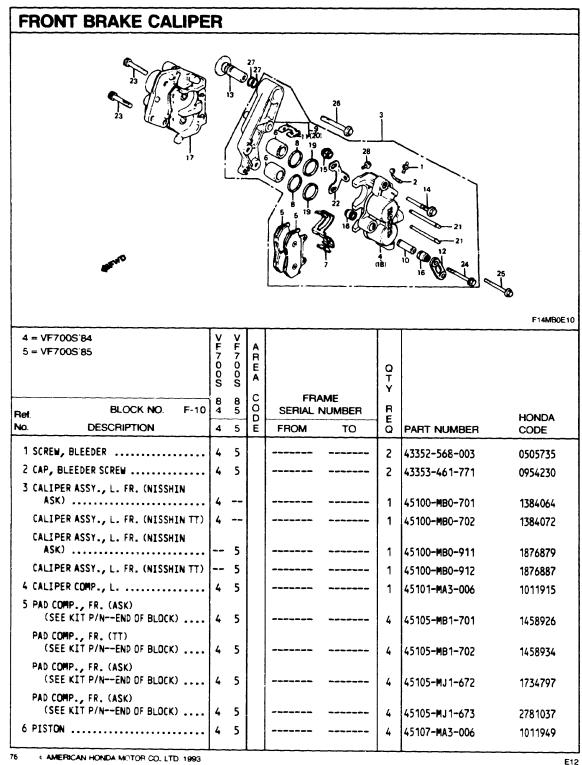
TOOLS

SPEEDOMETER

STEERING STEM

SHOCK ABSORBER

SHOCK ABSORBER FR



VF7005184	ENGINE NO.; RC22E-2000008 TO 2005978
VF7005184	FRAME NO.; RC220-EM000007 TO EM005012
VF7005184	ENGINE NO.; RC22E-2002575 TD 2006097
VF7005184	FRAME NO.; RC221-EM000006 TO EM001081

VF700S'85 ENGINE ND.; RC22E-2100001 TO 2103668 VF700S'85 FRAME ND.; RC220-FM100001 TO FM102800 VF700S'85 ENGINE ND.; RC22E-2100001 TO 2103285 VF700S'85 FRAME ND.; RC221-FM100001 TO FM100863

4 = VF700S'84 5 = VF700S'85		V F 7	V F	A						CONTENTS
0		Ó	70	RE			Q			TITLE PAGE GRIE
		0 S	0 S	A			T			TACHOMETER         56         E2           AIR CLEANER         97         F10
	BLOCK NO. F-10	8	85	c		ME	R			BATTERY
Ref. No. D	ESCRIPTION	4		DE		NUMBER	E		HONDA	BRAKE MASTER, FR 61 E4 BRAKE PANEL, RR 80 F2
		-		E	FROM	TO	<u>a</u>	PART NUMBER	CODE	BRAKE PEDAL 102 G1 CABLES 59 E3
•	•••••		5			******	2	45108-MA3-006	1011956	CANISTER (AC) 132 H4
			5				4	45109-166-006	1011964	CLUTCH MASTER CYLINDER 64 E6 CONTROL LEVER
9 BRACKET COMP	·, L. FR	4	5				1	45110-MB7-611	1248186	CYLINDER
10 SLEEVE	•••••••	4	5				2	45111-MA3-006	1011980	FENDER, FR
11 RETAINER, BR	ACKET	4	5				2	45112-445-631	1095496	FINAL DRIVEN GEAR 84 F4 FRAME
12 BRIDGE, CALI	PER BRACKET	4	5				1	45113-MB7-610	1248194	FUEL TANK
13 SLEEVE, FR.	CALIPER BRACKET	4	5				1	45114-MB7-610	1211770	HANDLEBAR
14 BOLT, PIN		4	5				2	45131-MA3-006	1012004	HEADLIGHT
15 BOOT (B)		4	5				2	45133-MA3-006	1012012	MUFFLER100F12RADIATOR120G10
16 BOOT, PIN		4	5				4	45133-166-016	1012020	SEAT
	., R. FR. (NISSHIN									SHOCK ABSORBER
							1	45200-MB0-701	1384080	SIDE COVER
	., R. FR. (NISSHIN TT)	4	~-				1	45200-MB0-702	1384098	SPEEDOMETER 56 E2 STAND 106 G3
CALIPER ASSY ASK)	., R. FR. (NISSHIN		5				1	45200-MB0-911	1876911	STEERING STEM
CALIPER ASSY	., R. FR. (NISSHIN TT)		5				1	45200-MB0-912	1876929	STRIPE
18 CALIPER COMP	., R	4	5				1	45201-MA3-006	1020494	SWITCHES
19 SEAL, PISTON		4	5				4	45209-166-006	1012038	TOOLS
20 BRACKET COMP	., R. FR	4	5				1	45210-445-632	1073105	TURN SIGNAL 114 G7 WHEEL FR 78 F1
21 PIN, HANGER	RETAINER GROOVE,					:				WHEEL, RR
4.0MM DIA.	•••••		-				4	45215-MA3-006	1012046	WIRE HARNESS 117 G8
	•••••						2	45217-MA3-006	1012053	
PLATE	••••••		5				2	45217-MJ0-006	1743590	
-	, 10x40		5				2	90164-460-840	1113257	
	, 8x49		5	Į		*******	1	90180-MA3-006	1053107	
25 BOLT, FLANGE	, 8x55	4	5				1	90180-MA3-660	1213107	
26 BOLT, FLANGE	, 10x50	4	5				1	90185-#07-013	1260785	
27 O-RING, 16.8	SX1.9	4	5			******	Z	91302-MC7-611	1218544	
28 BOLT, FLANGE	, 6X10	4	5				2	95700-06010-07	0663930	
BOLT, FLANGE	, 6X10	4	5			******	2	95701-06010-07	2374734	
NI BRAKE PAD KI	Τ	4	5				2	451A0-MJ1-670	3529146	
			<u> </u>		I		L			

© AMERICAN HONDA MOTOR CO., LTD. 1993 77

E12

FRONT WHEEL								
3 15 4 13 13 13 13 13 13 13 13 13 13							12 12 12 12 12 10 10 10 10 10 10 10 10 10 10 10 10 10	
4 = VF700S'84 5 = VF700S'85	VF7	VF70	AR					F14MB0E
	0 0 5	7 0 0 S	E A					
	8	85 5		FRA SERIAL I FROM			PART NUMBER	HONDA CODE
lo. DESCRIPTION	8 4	8 5		SERIAL	NUMBER	T Y R E Q	PART NUMBER	CODE
1 WEIGHT, BALANCE (10G)	8 4 4	8 5 5		SERIAL	NUMBER	T Y R E	42704-MB0-000	CODE 1272319
o. DESCRIPTION	8 4 4 4	8 5 5 5		SERIAL	NUMBER	T Y R Q AR	42704-MB0-000 42705-MB0-000	CODE 1272319 1247881
DESCRIPTION DESCRIPTION WEIGHT, BALANCE (10G) WEIGHT, BALANCE (20G) WEIGHT, BALANCE (30G)	84 4 4 4 4	8 5 5 5 5		SERIAL	NUMBER	T Y E Q AR AR	42704-MB0-000 42705-MB0-000 42706-MB0-000	CODE 1272319 1247881 1247899
1 WEIGHT, BALANCE (10G) WEIGHT, BALANCE (20G)	84 4 4 4 4	8 5 5 5 5 5 5		SERIAL	NUMBER	T Y E Q AR AR AR	42704-MB0-000 42705-MB0-000 42706-MB0-000 42753-425-003	CODE 1272319 1247881 1247899 1032465
IN THE ALANCE (10G) AND ALANCE (10G) AND ALANCE (10G) AND ALANCE (20G) AND ALANCE (20G) AND ALANCE (30G) AND	84 4 4 4 4 4 4	8 5 5 5 5 5 5 5		SERIAL	NUMBER	T Y E Q AR AR AR 1	42704-MB0-000 42705-MB0-000 42706-MB0-000 42753-425-003 42753-425-004	CODE 1272319 1247881 1247899 1032465 1041128
INC. DESCRIPTION 1 WEIGHT, BALANCE (10G) WEIGHT, BALANCE (20G) WEIGHT, BALANCE (30G) 2 VALVE, RIM (BRIDGESTONE)	84 4 4 4 4 4 4 4 4	8 5 5 5 5 5 5 5 5		SERIAL	NUMBER	T Y E Q AR AR AR 1 1	42704-MB0-000 42705-MB0-000 42706-MB0-000 42753-425-003	CODE 1272319 1247881 1247899 1032465 1041128 2258358
<ul> <li>DESCRIPTION</li> <li>DESCRIPTION</li> <li>WEIGHT, BALANCE (10G)</li> <li>WEIGHT, BALANCE (20G)</li> <li>WEIGHT, BALANCE (30G)</li> <li>VALVE, RIM (BRIDGESTONE)</li> <li>VALVE, RIM</li> <li>3 AXLE, FR. WHEEL</li> </ul>	84 4 4 4 4 4 4 4 4	8 5 5 5 5 5 5 5 5 5 5 5		SERIAL	NUMBER	T Y E Q AR AR AR 1 1	42704-MB0-000 42705-MB0-000 42706-MB0-000 42753-425-003 42753-425-004 44301-KR3-901	CODE 1272319 1247881 1247899 1032465 1041128 2258358 1272368
No.       DESCRIPTION         1 WEIGHT, BALANCE (10G)	84 4 4 4 4 4 4 4 4 4 4 4 4 4 4	85 5 5 5 5 5 5 5 5 5 5 5 5 5 5		SERIAL	NUMBER	T Y E Q AR AR AR 1 1 1	42704-MB0-000 42705-MB0-000 42706-MB0-000 42753-425-003 42753-425-004 44301-KR3-901 44301-MC5-000	CODE 1272319 1247881 1247899 1032465 1041128 2258358 1272368 1298835
<ul> <li>DESCRIPTION</li> <li>DESCRIPTION</li> <li>WEIGHT, BALANCE (10G)</li> <li>WEIGHT, BALANCE (20G)</li> <li>WEIGHT, BALANCE (30G)</li> <li>VALVE, RIM (BRIDGESTONE)</li> <li>VALVE, RIM</li> <li>AXLE, FR. WHEEL</li> <li>AXLE, FR. WHEEL</li> <li>4 COLLAR, FR. WHEEL SIDE</li> </ul>	84 4 4 4 4 4 4 4 4 4 4 4 4 4 4 4	85 5 5 5 5 5 5 5 5 5 5 5 5 5 5 5		SERIAL	NUMBER TO	TY BEQ AR AR AR 1 1 1 1	42704-MB0-000 42705-MB0-000 42706-MB0-000 42753-425-003 42753-425-004 44301-KR3-901 44301-MC5-000 44311-MC5-010	CODE 1272319 1247881 1247899 1032465 1041128 2258358 1272368
NO.       DESCRIPTION         1 WEIGHT, BALANCE (10G)	84 4 4 4 4 4 4 4 4 4 4 4 4 4 4 4 4 4 4	85 5 5 5 5 5 5 5 5 5 5 5 5 5 5 5 5 5	A C O D E A	SERIAL	TO           TO	T Y BEQ AR AR AR 1 1 1 1 1 1	42704-MB0-000 42705-MB0-000 42705-MB0-000 42753-425-003 42753-425-004 44301-KR3-901 44301-KR3-901 44301-MC5-010 44620-MB0-000 44650-MB0-315	CODE 1272319 1247881 1247899 1032465 1041128 2258358 1272368 1298835 1248020 1557982
No.       DESCRIPTION         1 WEIGHT, BALANCE (10G)	84 4 4 4 4 4 4 4 4 4 4 4 4 4 4 4 4 4 4	85 5 5 5 5 5 5 5 5 5 5 5 5 5 5 5 5 5 5	A CODE A AC	SERIAL	TO TO TO TO TO TO TO TO TO TO TO TO TO T	T Y E Q AR AR AR 1 1 1 1 1 1 1 1	42704-MB0-000 42705-MB0-000 42705-MB0-000 42753-425-003 42753-425-004 44301-KR3-901 44301-KR3-901 44301-MC5-000 44311-MC5-010 44620-MB0-315 44650-MB0-315 44650-MB0-325 44650-MB0-325	CODE 1272319 1247881 1247899 1032465 1041128 2258358 1272368 1272368 1298835 1248020 1557982 1557982 1833391 1833391

VF7005'84	ENGINE NO.; RC22E-2000008 TO 2005978
VF700S'84	FRAME NO.; RC220-EM000007 TO EM005012
VF7005*84	ENGINE NO.; RC22E-2002575 TO 2006097
VF700S'84	FRAME ND.; RC221-EM000006 TO EM001081

VF700S'85 ENGINE ND.; RC22E-2100001 TO 2103668 VF700S'85 FRAME ND.; RC220-FM100001 TO FM102800 VF700S'85 ENGINE ND.; RC22E-2100001 TO 2103285 VF70OS'85 FRAME ND.; RC221-FM100001 TO FM100863

4 = VF700 5 = VF700		V F 7	V F 7	A						CONTENTS
		0 0	Ö	R E A			9			TITLE PAGE GR TACHOMETER 56 E2
		Ś	Š	c	ER	ME	Ý			AIR CLEANER 97 F11 BATTERY 95 F9
Ref.	BLOCK NO. F-11	84	8 5	ŏ		NUMBER	R		HONDA	BRAKE CALIPER, FR. 76 E1 BRAKE MASTER, FR. 61 E4
No.	DESCRIPTION	4	5	Ē	FROM	то	E Q	PART NUMBER	CODE	BRAKE PANEL RR. 80 F2 BRAKE PEDAL 102 G1
DUNLO	SY., FR. (110/90-1861H P)	4	5				1	44710-mb0-672	1248053	CABLES 59 E3 CANISTER (AC) 132 H4 CLUTCH MASTER CYLINDER 64 E6
TIRE AS: DUNLO	SY., FR. (110/90-1861H	4	5				1	44710-MB3-673	1743483	CONTROL LEVER 59 E3 CYLINDER 61 E4 ELECTRIC PARTS 117 G8
9 BOX ASS	Y., SPEEDOMETER GEAR	4	5				1	44800-MB0-013	2450765	FENDER FR. 70 E9 FENDER RR. 112 G6
10 GEAR, SI	PEEDOMETER	4	5				1	44806-MB0-003	1248095	FINAL DRIVEN GEAR 84 F4 FRAME 123 G1
11 WASHER,	SPEEDOMETER GEAR	4	5				2	44809-402-000	0433896	FUEL TANK 87 F5 FUEL VALVE 87 F5
12 SHIM, D	AMPING	4	5				12	45128-ME2-003	1390830	HANDLEBAR 66 E7 HEADLIGHT 54 E1
13 DISK, R	FR. BRAKE	4	5				1	45251-MJ1-670	1692201	HORN 68 E8 MUFFLER 100 F1
14 DISK, L	FR. BRAKE	4	5				1	45351-MJ1-670	1692219	RADIATOR
15 BOLT, FI	R. DISK, 8x59	4	5				12	90105-ME2-000	1390848	SHIFT PEDAL 102 G1
BOLT, FI	R. DISK, 8x57	4	5				12	90106-MF2-010	2045888	SHOCK ABSORBER 110 G5 SHOCK ABSORBER, FR. 71 E9
16 SEAL, DI	JST, 22X42X7	4	5				1	91252-MC7-003	1210913	SIDE COVER 92 F8 SPARK UNIT 112 G6
17 DUST SEA	AL, 40X50X5 (ARAI)	4	5				1	91258-410-013	0670992	SPEEDOMETER 56 E2 STAND 106 G3
18 BEARING	, RADIAL BALL, 6302UU	4	5				2	96150-63020-10	1213347	STEERING STEM 68 E8 STEP 104 G2
										SWINGARM         108         G4           SWITCHES         59         E3           TAILLIGHT         116         G8           TOOLS         126         H1           TOP BRIDGE         66         E7           TURN SIGNAL         114         G7           WHEEL, FR         78         F1           WHEEL, RR         82         F3           WIRE HARNESS         117         G8
							ç /	MERICAN HONDA MOTOR	CO. LTD 1993 79	

F1

# SHAR OR ALTE DAME

REAR BRAKE PANEL	<del></del>			 				4 = VF70 5 = VF70			V F 7 0 0 S		A R E A	
			(	3				Ref. No.	BLOCK NO. DESCRIPTION	F-12	8	8 5	CODE	F
<b>S</b> THD			8					NI BRAKE	FLANGE, 8X25	• • • • • •	4	5		
4 = VF700S'84 5 = VF700S'85	VF700S	VF700S	1		Q T Y		F14MB0E12							
Ref. BLOCK NO. F-12 No. DESCRIPTION		8 5 5	-1 D	AME NUMBER TO	R E Q	PART NUMBER	HONDA CODE							
<ol> <li>AXLE, RR. WHEEL</li> <li>COLLAR, RR. WHEEL SIDE</li> <li>PANEL COMP., RR.</li> <li>WASHER, ANCHOR PIN</li> <li>WASHER, RR. BRAKE ANCHOR PIN</li> <li>SHOE COMP., RR. BRAKE (SEE KIT P/NEND OF BLOCK)</li> <li>DUST SEAL, BRAKE CAM</li> <li>CAM RR. BRAKE</li> </ol>	4444444	5 5 5 5		 	1 1 1 1 1 2 1 1	42301-MB0-700 42313-MB0-700 43100-MB0-951 43102-319-000 43106-222-300 43120-415-000 43134-300-000 43141-MB0-000 43145-415-000	1291715 1291723 2053478 0212092 0033233 0669408 0191064 1247956 0669424							

	V F 7	V F	A						CONTENTS
	10	VF7005	RE			q			TITLE PAGE GRID TACHOMETER 56 E2
	s S	-				Ϋ́			AIR CLEANER 97 F10 BATTERY 95 F9
OCK NO. F-12	8	8 5	0 C	FRAM SERIAL N		R			BRAKE CALIPER, FR. 76 E12 BRAKE MASTER, FR. 61 E4
IPTION	4	5	D E	FROM	то	E Q	PART NUMBER	HONDA CODE	BRAKE PANEL RR 80 F2
	4	5				1	95701-08025-00	2545325	BRAKE PEDAL 102 G1 CABLES 59 E3
	4	5				1	06430-415-000	3906906	CANISTER (AC) 132 H4 CLUTCH MASTER CYLINDER 64 E6
	4	5				1	431A2-415-000	3211950	CONTROL LEVER 59 E3 CYLINDER 61 E4
		1				•	+J 1A2 - 4 1J - 000	5211950	ELECTRIC PARTS
									FENDER, RR. 112 G6 FINAL CRIVEN GEAR
									FRAME 123 G11 FUEL TANK 87 F5
									FUEL VALVE 87 F5 HANDLEBAR 66 E7
									HEADLIGHT 54 E1 HORN 68 E8
									MUFFLER 100 F12 RADIATOR 120 G10
									SEAT
									SHIFT PEDAL 102 G1 SHOCK ABSORBER 110 G5
									SHOCK ABSORBER, FR 71 E9 SIDE COVER 92 F8
									SPARK UNIT
									STAND
									STEP
									SWINGARM 108 G4 SWITCHES 59 E3
									TAILLIGHT 116 G8
									TOOLS
									TURN SIGNAL
									WHEEL, RR. 82 F3 WIRE HARNESS 117 G8
								ł	
	<b>L</b>		L	L		€ A	MERICAN HONDA MOTOR (	CO. LTD 1993 81	
								-	

VF700S'84 FRAME ND.; RC220-EM000007 TD EM005012 VF700S'84 ENGINE NO.; RC22E-2002575 TO 2006097 VF700S'84 FRAME ND.; RC221-EM000006 TO EM001081

VF700S'85 ENGINE NO.; RC22E-2100001 TO 2103668 VF700S'85 FRAME NO.; RC220-FM100001 TO FM102800 VF700S'85 ENGINE ND.; RC22E-2100001 TO 2103285 VF700S' 85 FRAME NO.; RC221-FM100001 TO FM100863

REAR WHEEL	4 = VF700S'84 V	V			CONTENTS
	5 = VF700S'85 7	ZR			TITLE PAGE GRID
	Ō	O A			TACHOMETER 56 E2
	5		FRAME		AIR CLEANER
5-	Ref. BLOCK NO. F-13 4	50	SERIAL NUMBER		BRAKE CALIPER, FR
Lef	No. DESCRIPTION 4	5 E	FROM TO (	HONDA	BRAKE PANEL RR
					BRAKE PEDAL
	8 D-RING, 56.5X3.5 4			91357-MB0-000 1251602	CANISTER (AC)
	9 O-RING, 46X5X3.5 4	5		91358-MB0-000 1251610	CLUTCH MASTER CYLINDER 64 E6 CONTROL LEVER 59 E3
	10 BEARING, RADIAL BALL, 6303U 4	5	;	96140-63030-10 0300616	CYLINDER
					FENDER, FR
					FENDER, RR 112 G6 FINAL DRIVEN GEAR 84 F4
					FRAME 123 G11 FUEL TANK
					FUEL VALVE
					HANDLEBAR
					HORN
					RADIATOR
F14MB0E13					SEAT
4 = VF700S'84 V V					SHOCK ABSORBER 110 G5 SHOCK ABSORBER, FR 71 E9
5 = VF7005/85					SIDE COVER
					SPARK UNIT
					STAND
B B C FRAME					STEP 104 G2
Ref. BLOCK NO. F-13 4 5 0 SERIAL NUMBER R HONDA					STRIPE
No. DESCRIPTION 4 5 E FROM TO Q PART NUMBER CODE					SWITCHES
1 FLANGE, FINAL DRIVEN					TOOLS
2 COLLAR, RR. AXLE DISTANCE 4 5 1 42620-MB0-000 1247840					TURN SIGNAL
3 WHEEL COMP., RR 4 5 1 42650-MB0-700 1308980					WHEEL RR
4 WEIGHT, BALANCE (10G) 4 5 AR 42704-MB0-000 1272319					WIRE HARNESS 117 G8
WEIGHT, BALANCE (20G) 4 5 AR 42705-MB0-000 1247881					
WEIGHT, BALANCE (30G) 4 5 AR 42706-MB0-000 1247899					
5 TIRE ASSY., FR. (130/90-17 68H					
DUNLOP) 4   1 42710-MB0-672 1247915					
TIRE ASSY., RR. (130/90-17 68H					
DUNLOP) 4 1 42710-MB3-672 1833367					
TIRE ASSY., RR. (130/90-17 68H DUNLOP)					
TIRE ASSY., RR. (130/90-17 68H BS) 4 5 1 42710-MB0-671 1247907					
TIRE ASSY., RR. (DUNLOP) 4 5 1 42710-MB0-912 1876861					
6 VALVE, RIM (BRIDGESTONE) 4 5 1 42753-425-003 1032465					
VALVE, RIM 4 5 1 42753-425-004 1041128					
7 BOLT, UBS, 10x34 4 5 5 90130-MC7-000 1210814					
B2 § AMERICAN HONDA WOTOR CO, LTD. 1993					
FJ				AMERICAN HONDA MOTOR CO, LTD. 1993 83	
VF700S'84 ENGINE NO.; RC22E-2000008 TO 2005978 VF700S'85 ENGINE NO.; RC22E-2100001 TO 2103668 VF700S'84 FRAME NO.; RC22E-2100001 TO 2103668					

VF700S'84 ENGINE NO.; RC220-EM000007 TD EM005012 VF700S'84 ENGINE NO.; RC220-EM000007 TD EM005012 VF700S'84 ENGINE NO.; RC22E-2002575 TD 2006097 VF700S'84 FRAME NO.; RC221-EM000006 TD EM001081 VF700S'85 ENGINE NO.; RC22E-2100001 TO 2103668 VF700S'85 FRAME NO.; RC22O-FM100001 TO FM102800 VF700S'85 ENGINE NO.; RC22E-2100001 TO 2103285 VF700S'85 FRAME NO.; RC221-FM100001 TO FM100863

FINAL DRIVEN GEAR												
		9-14 9-10-37- 26-						33 1 0 0 0 0 0 0 0 0 0 0 0 0 0 0 0 0 0 0 0				
4 = VF700S'84 5 = VF700S'85	VF700S	V F 7 0 0 S	A R E A			QTY		F14MB0E14				
Ref. BLOCK NO. F-14 No. DESCRIPTION	8 4 4	85	CODE		NUMBER TO	REQ	PART NUMBER	HONDA CODE				
1 CAP, TAPPET ADJUSTING HOLE	4	5				1	12361-035-000					
CAP, TAPPET ADJUSTING HOLE	4	5					12361-300-000	0069625 0188870				
CAP, TAPPET ADJUSTING HOLE	4	5					12361-371-980	0454934				
2 GEAR ASSY., FINAL	4	5			-		41300-MB0-870	1794114				
3 CASE, FINAL GEAR	4	5					41301-MB0-870	1781996				
4 CAP, BREATHER	4	5			-		41306-MB0-010	1316736				
BREATHER ASSY.	4	5			*****	1	41306-ME5-305	1534924				
5 GEAR SET, FINAL	4	5				1	41310-MB0-305	1247543				
6 COVER, GEAR CASE	4	5				1	41321-ME5-770	1536226				
7 PLATE, DUST GUARD	4	5				1	41324-MB0-010	1316751				
8 RETAINER, BEARING	4	5				1	41331-MB0-000	1247584				
9 LOCK, BEARING ADJUSTING (A)	4	5				1	41332-415-000	0669176				
10 LOCK, BEARING ADJUSTING (B)	4	5				1	41333-415-000	0669184				
11 JOINT, PINION		5		******		1	41410-ME5-000	1378207				
12 HOLDER, O-RING		5				1	41433-MB0-010	1316769				
13 PIN, RING GEAR STOPPER		5				1	41436-MB0-310	1316777				
AMERICAN HONDA MOTOR CO., LTD. 1993						L	L	F4				

4 = VF700S'84 5 = VF700S'85	F	V F	A						CONTENTS
	ó	7 0 0	RE			a			TITLE PAGE GF
	š	š				T Y			TACHOMETER     56 E2       AIR CLEANER     97 F1
Ref. BLOCK NO. F-14	8 4	8 5	C 0		AME NUMBER	R			BATTERY 95 F9 BRAKE CALIPER FR. 76 E1
No. DESCRIPTION	4		DE	FROM	TO	EQ	PART NUMBER	HONDA	BRAKE MASTER, FR. 61 E4 BRAKE PANEL RR. 80 F2
14 SHIM A, STOPPER PIN (0.10)	1	5				1			BRAKE PEDAL 102 G1 CABLES 59 E3
SHIM B, STOPPER PIN (0.15)						1	41437-MB0-310 41438-MB0-310	1316785	CANISTER (AC) 132 H4 CLUTCH MASTER CYLINDER 64 E6
15 SHIM A, PINION GEAR (1.82)		5					4 1450-MB0-000	1316793	CONTROL LEVER 59 E3 CYLINDER 61 E4
SHIM B, PINION GEAR (1.88)		-		~~~~~			41451-MB0-000	1247642	ELECTRIC PARTS 117 GE FENDER, FR. 70 E9
SHIM C, PINION GEAR (1.94)		5					41452-MB0-000	1247659	FENDER RR. 112 GE FINAL DRIVEN GEAR 84 F4
SHIM D, PINION GEAR (2.00)		5					41452-MB0-000	1247667	FRAME 123 G1
SHIME, PINION GEAR (2.06)		-					1	1247675	FUEL VALVE 87 F5
SHIM F, PINION GEAR (2.12)			İ				41454-MB0-000	1247683	HANDLEBAR 66 E7 HEADLIGHT 54 E1
SHIM G, PINION GEAR (2.18)							41455-MB0-000	1247691	HORN 68 E8 MUFFLER 100 F1
16 WASHER, SPECIAL, 35X40		1					41456-MB0-000	1247709	RADIATOR120 G1SEAT90 F7
17 SPACER A, RING GEAR (1.82)					~~~~~~		41510-180-003	1247717	SHIFT PEDAL 102 G1 SHOCK ABSORBER 110 G5
SPACER B, RING GEAR (1.82)							41530-MB0-000	1247725	SHOCK ABSORBER, FR. 71 ES SIDE COVER 92 F8
•		-		~~~~~	*******		41531-MB0-000	1247733	SPARK UNIT 112 GE SPEEDOMETER 56 E2
SPACER C, RING GEAR (1.94) SPACER D, RING GEAR (2.00)				******	****		41532-MB0-000	1247741	STAND 106 G
SPACER E, RING GEAR (2.06)							41533-MB0-000	1247758	STEP 104 G
					*******		41534-MB0-000	1247766	STRIPE 128 H2 SWINGARM 108 G
SPACER F, RING GEAR (2.12)					******		41535-MB0-000	1247774	SWITCHES 59 E3 TAILLIGHT 116 G8
SPACER G, RING GEAR (2.18)							41536-MB0-000	1247782	TOOLS 126 H1 TOP BRIDGE 66 E7
SPACER H, RING GEAR (2.24)					********		41537-MB0-000	1247790	TURN SIGNAL 114 G7 WHEEL FR. 78 F1
SPACER I, RING GEAR (2.30) 18 COLLAR B, RR. DISTANCE		1		******			41538-MB0-000	1247808	WHEEL RR 82 F3 WIRE HARNESS 117 G8
19 BOLT, SOCKET, 8x11		5			*******		42625-MB0-000	1247857	
					******	1	90109-ME5-770	1536515	
20 BOLT, STUD, 10X50	4			*******		3	90125-ME5-000	1378215	
21 BOLT, FLANGE, 8X27						6	90133-MB0-000	1251016	
22 BOLT, FLANGE, 10X38	4				******		90134-371-000	0471250	
23 BOLT, HEX., 6X16	4	5			الرياني الله بي البري	1	90170-MB0-000	1251206	
24 NUT, RR. AXLE U, 16MM					******	1	90305-MC0-003	1117910	
25 NUT, HEX., 16MM	4					1	90381-MB0-010	1378223	
26 WASHER, 8MM						1	90471-580-000	0517144	
27 BEARING, RADIAL BALL, 16012C3	4					1	91051-MB0-005	125 <b>1438</b>	
28 BEARING, RADIAL BALL, 57/34C3	4	5				1	91052-MB0-003	1251446	
BEARING, RADIAL BALL, 57/34C3 29 BEARING, RADIAL BALL, 6305	4					1	91052-MB0-005	1251453	
	1	5				1	91061-MB0-005	1251461	1

VF700S'84 ENGINE NO.; RC22E-2000008 TD 2005978 VF700S'84 FRAME ND.; RC220-EM000007 TD EM005012 VF700S'84 ENGINE NO.; RC22E-2002575 TO 2006097 VF700S'84 FRAME ND.; RC221-EM000006 TD EM001081

VF700S'85 ENGINE NO.; RC22E-2100001 TO 2103668 VF700S'85 FRAME ND.; RC220-FM100001 TO FM102800 VF700S'85 ENGINE NO.; RC22E-2100001 TO 2103285 VF700S'85 FRAME ND.; RC221-FM100001 TO FM100863

F4

FINAL DRIVEN GEAR		
	FUEL TANK • FUEL VALVE	CONTENTS
	$\begin{array}{c ccccccccccccccccccccccccccccccccccc$	TITLE         PAGE GRID           TACHOMETER         56 E2           AIR CLEANER         97 F10           BATTERY         95 F9           BRAKE CALIPER, FR.         76 E12           BRAKE CALIPER, FR.         61 E4           BRAKE PANEL RR         80 F2           BRAKE PEDAL         102 G1           CABLES         59 E3           CANISTER (AC)         132 H4           CLUTCH MASTER CYLINDER         64 E6           CONTROL LEVER         59 E3           CYLINDER         61 E4           ELECTRIC PARTS         117 G8           FENDER, FR         70 E9           FENDER, FR         70 E9           FENDER, RR         112 G6           FINAL DRIVEN GEAR         84 F4           FRAME         123 G11           FUEL VALVE         87 F5           FUEL VALVE         87 F5           FUEL VALVE         87 F5           FUEL VALVE         87 F5           HEADLIGHT         54 E1           HORN         68 E8           MUFFLER         100 F12           RADIATOR         120 G10           SEAT         90 F7
4 = VF700S'84       V       V       V       V       F       F       A       Q	"CAUTION OR WARNING LABELS MUST BE ORDERED SEPARATELY WHEN APPLICABLE"         F14MB0E15           4 = VF700S'84         V         V         V         F         F         A           5 = VF700S'85         F         F         A         Q         Q         V </th <th>SHOCK ABSORBER         110         G5           SHOCK ABSORBER, FR         71         E9           SIDE COVER         92         F8           SPARK UNIT         112         G6           SPEEDOMETER         56         E2           STAND         106         G3           STEERING STEM         68         E8           STEP         104         G2</th>	SHOCK ABSORBER         110         G5           SHOCK ABSORBER, FR         71         E9           SIDE COVER         92         F8           SPARK UNIT         112         G6           SPEEDOMETER         56         E2           STAND         106         G3           STEERING STEM         68         E8           STEP         104         G2
Ref.     BLOCK NO.     F-14     4     5     0     SERIAL NUMBER     R     HONDA       No.     DESCRIPTION     4     5     E     FROM     TO     0     PART NUMBER     CODE	Ref.     BLOCK NO.     F-15     4     5     0     SERIAL NUMBER     R     HONDA       No.     DESCRIPTION     4     5     E     FROM     TO     Q     PART NUMBER     CODE	STRIPE         128         H2           SWINGARM         108         G4           SWITCHES         59         E3           TAILLIGHT         116         GB
30       BEARING, NEEDLE, 19/16       4       5        1       91062-MB0-013       1810696         31       DIL SEAL, 34X50X7 (ARAI)       4       5        2       91261-MB0-003       1266832         0IL SEAL, 34X50X7 (NOK)       4       5        2       91261-MB0-003       1292150         32       DIL SEAL, 60X80X8 (ARAI)       4       5        1       91265-MB0-003       1292168         33       O-RING, 30.8MM       4       5        1       91302-001-020       0001065         34       O-RING, 22X1.9 (ARAI)       4       5        1       91355-MB0-003       1251578         0-RING, 22X1.9 (NDK)       4       5        1       91355-MB0-005       1251586         35       0-RING, 35.2X2.4 (NOK)       4       5        1       91355-MB0-003       126839         0-RING, 58.5X3.5       4       5        1       91353-MB0-003       1263839         0-RING, 58.5X3.5       4       5        1       91359-MB0-000       1251636         37       BOLT, HEX., 6X12       4       5        <	1 SPRING, FUEL TUBE COVER       4       5        1       16715-MB0-950       1793173         2 VALVE ASSY., FUEL         1       16950-MB0-701       1515188         VALVE ASSY., FUEL        1       16950-MB0-701       1515188         VALVE ASSY., FUEL	TOOLS         126 H1           TOP BRIDGE         66 E7           TURN SIGNAL         114 G7           WHEEL, FR         78 F1           WHEEL, RR         82 F3           WIRE HARNESS         117 G8
B6 <ul></ul>		

VF700S'84 ENGINE ND.; RC22E-2002575 TD 2006097

VF7005'84 FRAME NO.; RC221-EM000006 TO EM001081

VF700S'85 ENGINE NO.; RC22E-2100001 TO 2103285

VF700S'85 FRAME NO.; RC221-FM100001 TO FM100863

GRID

F5

FUEL TANK • FUEL VA	LV	Έ	~~~					
		2 5		21	4 0 16 14 21	-25	12 23 5 23 8 24 1 24 24	
"CAUTION OR WARNING LABELS MUS 4 = VF700S'84	ST E		RDE	RED SEPAR	RATELY WH		PPLICABLE"	F14MB0E15
5 = VF700S'85	F700S	VF7005	AREA C	ER/	ME	Q T Y		
Ref. BLOCK NO. F-15 No. DESCRIPTION	8 4 4	8 5 5	Ö D E		NUMBER	REQ	PART NUMBER	HONDA CODE
6 COVER SET, VALVE	4	5 5 5	A AC		FM102422 FM100183	1 1 1 1	16953-ME5-005 16953-ME5-005 16953-ME5-005	1669290 1669290 1669290
7 TUBE, FUEL, 7.3X170	4	5				1	16955-MB0-701	1724558
8 BOLT, HOLDING	4	5		******		1	16975-MB0-003	1781202
9 TANK SET, FUEL *NH1* (TYPE1) (BLACK) TANK SET, FUEL *NH1* (TYPE2)	4		A		#W#@\$##	1	175A1-MB0-950ZA	178 1269
(BLACK)	4		A	*******		1	175A1-MB0-950ZB	178 1277
(BLACK)	4		AC			1	175A1-MB0-960ZA	178 1285
TANK SET, FUEL *NH1* (TYPE2) (BLACK)	4		AC	*******	at in the set of the set of the	1	175A1-MB0-960ZB	1781293
TANK COMP., FUEL *NH1* (TYPE1) (BLACK)		5	A			1	175A1-MB0-910ZA	1876507
TANK COMP., FUEL *NH1* (TYPE2) (BLACK)		5	A			1	175A1-MB0-910ZB	1876515
TANK COMP., FUEL *NH1* (TYPE1) (BLACK)		5	AC			1	175A1-MBO-920ZA	1876523

4 - VF700S'8 5 - VF700S'8		F 7	V F 7	A						CONTENT	S
Ref.	BLOCK NO. F-15	0 0 5 8	7 0 0 5 8 5	REA COD	FRA SERIAL I		QTY RE		HONDA	TACHOMETER AIR CLEANER BATTERY BRAKE CALIPER, FR BRAKE MASTER, FR	AGE GR 56 E2 97 F10 95 F9 76 E12 61 E4
No.	DESCRIPTION	4	5	Ē	FROM	TO	à	PART NUMBER	CODE	BRAKE PANEL RR BRAKE PEDAL	80 F2 102 G1
9 TANK COMP. (BLACK)	, FUEL *NH1* (TYPE2)		5	AC			1	175A1-MB0-920ZB	1876531	CABLES CANISTER (AC) CLUTCH MASTER CYLINDER	59 E3 132 H4 64 E6
10 RUBBER, FU	EL TANK FR.	4	5				2	17611-MB1-000	1245059	CONTROL LEVER	59 E3 61 E4
11 COLLAR, FU	EL TANK FR. MOUNTING	4	5		~~~~~		2	17612-MB0-700	1316546	ELECTRIC PARTS	117 G8 70 E9
	EL TANK RR.		5				1	17613-461-000	0909648	FENDER RR FINAL DRIVEN GEAR	112 G6 84 F4
3 CAP COMP.,	FUEL FILLER	4	5	A			1	17620-MB0-951	1781368	FRAME	123 G1
CAP COMP.,	FUEL FILLER	4	5	A	~~~~~		1	17620-MB0-952	2795466	FUEL TANK	87 F5 87 F5
	FUEL FILLER		5	AC	~~~~~		1	17620-MB0-961	1781376	HANDLEBAR HEADLIGHT	66 E7 54 E1
	IDE COVER (B)				~~~~~		2	83602-MB0-000	1250463	HORN MUFFLER	68 E8 100 F1
	FUEL TANK							87121-MB0-000	1250570	RADIATOR	120 G1 90 F7
EMBLEM. R.	FUEL TANK (GOLD)						ſ I	87121-MB0-910ZA	1877273	SHIFT PEDAL SHOCK ABSORBER SHOCK ABSORBER, FR	102 G1 110 G5 71 E9
EMBLEM, R. *TYPE2*	FUEL TANK (SILVER)		5				1	87121-MB0-9102B	1877281	SIDE COVER SPARK UNIT SPEEDOMETER	92 F8 112 G0 56 E2
6 EMBLEM, L.	FUEL TANK	4					1	87122-MB0-000	1250588	STAND STEERING STEM	106 GC 68 E8
EMBLEM, L. (TYPE1)	FUEL TANK (GOLD)		5				1	87122-MB0-910ZA	1877299	step Stripe Swingarm Switches	104 G2 128 H2 108 G4 59 E3
EMBLEM, L. (TYPE2)	FUEL TANK (SILVER)		5				1	87122-MB0-910ZB	1877307	Taillight Tools Top Bridge	116 G6 126 H1 66 E7
17 LABEL, FR.	FORK CAUTION	4	5		******		1	87517-MB0-770	1316934	TURN SIGNAL WHEEL FR	114 G7 78 F1
LABEL, FR.	FORK CAUTION	4	5				1	87517-MB0-770ZC	1406503	WHEEL AR WIRE HARNESS	82 F3
8 LABEL, DRI (BLACK)	VE CAUTION *NH1*	4	5				1	87560-181-760ZD	1223437		
	EL TANK SETTING	1	5					90324-MB0-700	1223437		
	6X20		5					92600-06020-0G			
	L, 3X6		5		5797-57		1	93700-03006-0G	1316991		
	HER, 4X8						1		0242099		
	, B7	1	5					93892-04008-08	0634618		
-	, B12	1						95002-02070	0250639		
	GE, 8x22		5					95002-02120	0335034		
	GE, 8x22		5					95700-08022-00	0637090		
		-	2					95701-08022-00	2652626		
								MERICAN HONDA MOTOR C	O. LTD 1993 89		

88 SAMERICAN HONDA MOTOR CO., LTD 1993

VF700S'84 ENGINE ND.; RC22E-2000008 TD 2005978 VF700S'84 FRAME ND.; RC220-EM000007 TD EM005012 VF700S'84 ENGINE ND.; RC22E-2002575 TD 2006097 VF700S'84 FRAME ND.; RC221-EM000006 TD EM001081

VF700S'85 ENGINE NO.; RC22E-2100001 TO 2103668 VF700S'85 FRAME NO.; RC220-FM100001 TO FM102800 VF700S'85 ENGINE NO.; RC22E-2100001 TO 2103285 VF700S'85 FRAME NO.; RC22E-FM100001 TO FM100863 F6

GRID

**F6** 

SEAT												
<b>BRNO</b>												
"CAUTION OR WARNING LABELS MU 4 = VF700S'84 5 = VF700S'85	ST BI	E O V F 7 0 0 S	A R E A	RED SEPAR	ATELY WH	Q	PPLICABLE"	F14MBOE16				
Ref. BLOCK NO. F-16 No. DESCRIPTION	8 4 4	8 5 5	с 00 ш	FRA SERIAL N FROM		Y REQ	PART NUMBER	HONDA				
1 HOLDER, HELMET	4	5	E			1	50710-MB0-700	1309202				
2 SEAT ASSY	4					1	77100-MB0-950	1782374				
SEAT ASSY.		5				1	77100-MB0-910	1877083				
3 PLATE, R. SEAT LOCK	4	5				1	77102-MB0-000	1265230				
4 PLATE, L. SEAT LOCK	4	5		*******		1	77103-MB0-000	1265248				
5 BAR, SEAT LOCK	4	5		******		1	77150-MB0-000	1250141				
6 SPRING, SEAT LOCK	4	5		Name and Anna and Anna and Anna		1	77151-MB0-700	1310358				
7 COWL SET, RR. *NH1* (TYPE1) (BLACK)	4					1	772A0-MB0-950ZA	1782382				
COWL SET, RR. *NH1* (TYPE2) (Black)	4					1	772A0-MB0-950ZB	1782390				
COWL SET, RR. *NH1* (TYPE1) (BLACK)		5				1	772A0-MB0-910ZA	1877091				
COWL SET, RR. *NH1* (TYPE2) (BLACK)		5		******		1	772A0-MB0-910ZB	1877109				
8 RUBBER, SEAT STOPPER		5		*****		2	77211-MB0-000	1250182				
9 CASE, RR. COWL		5				1	77240-MB0-000	1250190				
0 & AMERICAN HONDA MOTOR CO., LTD: 1993						•	······	F7				

)	ç	AMERICAN	HONDA	MOTOR	00, L1	TD .	1993	

VF700S'84 ENGINE ND.; RC22E-2000008 TO 2005978 VF7005'84 FRAME NO.; RC220-EM000007 TO EM005012 VF700S'84 ENGINE NO.; RC22E-2002575 TO 2006097 VF7005'84 FRAME ND.; RC221-EM000006 TO EM001081

VF700S'85 ENGINE ND.; RL22E-2100001 TO 2103668 VF7005'85 FRAME NO.; RC220-FM100001 TO FM102800 VF700S'85 ENGINE ND.; RC22E-2100001 TO 2103285 VF700S'85 FRAME NO.; RC221-FM100001 TO FM100863

4 = VF700S`84 5 = VF70:)S`85		V F 7	V F 7	A						CONTEN	TS
	- 1	ó 0	ó	R E			Q			TITLE TACHOMETER	PAGE GRI
		š	š	A			T Y		1	AIR CLEANER BATTERY	97 F10
Ref. BLOCK NO. F-		8 4	8 5	00	SERIAL I	vme Number	R			BRAKE CALIPER FR	95 F9 76 E12
No. DESCRIPTION	F	4	5	D E	FROM	TO	E Q	PART NUMBER	HONDA	BRAKE MASTER, FR. BRAKE PANEL, RR.	61 E4 80 F2
10 LID, RR. COWL CASE		4	5				1	77241-MB0-000	1250208	BRAKE PEDAL CABLES	102 G1 59 E3
11 RAIL, RR. GRAB						******	1	77310-MB0-950	1782440	CANISTER (AC) CLUTCH MASTER CYLINDE	
12 EMBLEM, RR. COWL							1	87129-MB0-670	1250620	CONTROL LEVER CYLINDER	59 E3 61 E4
EMBLEM, RR. COWL *TYPE1*(GOLD)							1	87129-MB0-910ZA	1877331	ELECTRIC PARTS	117 G8 70 E9
EMBLEM, RR. COWL *TYPE2*(SILVER							1	87129-MB0-9102B	1877349	FENDER. RR FINAL DRIVEN GEAR	112 G6 84 F4
13 LABEL, HELMET HOLDER		4	5				1	87511-323-670	0274811	FRAME FUEL TANK	123 G11 87 F5
14 MARK, ACCESSORIES & LOADING									0214011	FUEL VALVE MANDLEBAR	87 F5 66 E7
CAUTION		4	5			-	1	87512-MA4-670	0952184	HEADLIGHT	54 E1 68 E8
15 BOLT, FLANGE, 8x15		4	5			******	1	90186-MB0-000	1251222	MUFFLER RADIATOR	100 F12 120 G10
16 WASHER, SPECIAL			5				1	90431-MB0-000	1251362	SEAT SHIFT PEDAL	90 F7 102 G1
17 WASHER, 6MM							4	90506-634-000	0954016	SHOCK ABSORBER SHOCK ABSORBER, FR.	110 G5
18 BOLT, HEX., 6X16							4	92000-06016-0н	0623801	SIDE COVER	71 E9 92 F8
BOLT, HEX., 6X16		4	5				4	92100-06016-0H	2234896	SPARK UNIT SPEEDOMETER	12 G6 56 E2
19 SCREW, TAPPING, 6x12		4	5				1	93903-36120	1237379	STAND STEERING STEM	106 G3 68 E8
20 NUT, FLANGE, 6MM			5				4	94050-06080	0612689	STEP STRIPE	104 G2 128 H2
21 BOLT, FLANGE, 6X20							1	95700-06020-08	0340331	SWINGARM SWITCHES	108 G4 59 E3
BOLT, FLANGE, 6X20							1	95701-06020-08	2374759	TAILLIGHT TOOLS	116 G8 126 H1
22 BOLT, FLANGE, 8x25		4	5				3	95700-08025-08	037 1997	TOP BRIDGE TURN SIGNAL	66 E7
BOLT, FLANGE, 8X25		4	5				3	95700-08025-18	1251909	WHEEL FR. WHEEL RR	78 F1 82 F3
BOLT, FLANGE, 8X25	•••	4	5				3	95701-08025-08	2563252	WIRE HARNESS	117 G8
							1				
								L			
							÷ /	MERICAN HONDA MOTOR (	COLLITD 1993 91		

F7

SIDE COVER				 			
200 16 200 16 200 24 15 200 24 15 15			and the first and			24 19 0 0 0 0 0 0 0 0 0 0 0 0 0 0 0 0 0 0 0	
"CAUTION OR WARNING LABELS MU 4 = VF700S'84 5 = VF700S'85	ST E	V F 7 0 S	AREA		IEN A Q T Y	PPLICABLE"	F14MBOE1
Ref. BLOCK NO. F-17 No. DESCRIPTION	8 4 4	8 5 5	CODE	AME NUMBER TO	R E Q	PART NUMBER	HONDA CODE
1 SPARK UNIT		5		 ******	1	30400-MB1-871	1724020
2 RECTIFIER ASSY., REGULATE	4	5		 	1	31600MB0008	1246164
3 CLAMP, RECTIFIER WIRE	4	5		 	1	31605-MB0-700	1515196
4 PLATE, COUPLER HOLDER		5		 	1	31606-MB0-910	188 1895
5 BOX ASSY., FUSE (DAIICHI)	4			 	1	38200-MB0-005	1247295
6 BOX ASSY., FUSE		5		 	1	38200-MB0-911	188 1903
7 COVER, FUSE BOX	4			 	1	38202-M80-000	1247311
8 LABEL, FUSE		5		 	1	38215-MB0-910	1908631
9 PULLER, FUSE (DAIICHI)		5		 	1	38235-SA5-004	1131143
10 PLATE, L. SIDE		5		 	1	53613-MB0-000	1782275
11 COLLAR, FR. FENDER	•	5		 	1	61105-MA3-000	1252519
12 BOX ASSY., TOOL	4	5		 	1	83500-MB0-000	1250356
13 BODY, KEY	4	5		 	1	83507-422-000	1223171
14 STOPPER, KEY BODY	1	5		 	1	83508-KBG-000	3776358
STOPPER, KEY BODY		5		 	1	83508-438-000	0769190
15 GROMMET, AIR CLEANER CASE	4	5		 	2	83551-300-000	0204990
92 CAMERICAN HONDA MOTOR CO., LTD 1993	L			 	L	L	

4 = VF7 5 - VF7		F	۷ ۴	Å						CONTEN	TS
		7 0 0 5	7 0 0 0 0	E			Q T Y			TITLE TACHOMETER AIR CLEANER BATTERY	PAGE GRI 56 E2 97 F10
	BLOCK NO F-1	8	8 5	C	1	ame Number	R			BATTERY BRAKE CALIPER, FR	95 F9 76 E12
Ret. No.	DESCRIPTION	4	5		FROM	TO	E	PART NUMBER	HONDA CODE	BRAKE MASTER, FR BRAKE PANEL RR	61 E4 80 F2
16 COVER	SET D CINE +141+ (TYDE1)	+		$\uparrow$			<u>├</u> ─			BRAKE PEDAL CABLES	102 G1 59 E3
	SET, R. SIDE *NH1* (TYPE1) ACK)	. 4		1			1	836A0-MB0-950ZA	1782465	CANISTER (AC) CLUTCH MASTER CYLINDE	132 H4
COVER	SET, R. SIDE *NH1* (TYPE2)									CONTROL LEVER CYLINDER	59 E3 61 E4
(BL	ACK)	. 4					1	836A0-MB0-950ZB	1782473	ELECTRIC PARTS	117 G8
	SET, R. SIDE *NH1* (TYPE1)		-							FENDER RR	70 E9
	ACK)	·	2			*******	1	836A0-MB0-910ZA	1877182	FINAL DRIVEN GEAR	84 F4 123 G11
	SET, R. SIDE *NH1* (TYPE2) ACK)	.	5				1	836A0-MB0-910ZB	1877 190	FUEL TANK FUEL VALVE	87 F5 87 F5
	ET A, SIDE COVER		5				2	83601-MB0-000	1250455	HANDLEBAR HEADLIGHT	66 E7 54 E1
	R B, BATTERY TRAY MOUNT		-					83615-303-000	0111831	HORN	68 E8 100 F12
	SET, L. SIDE +NH1+ (TYPE1)		2				'		0111051	RADIATOR	120 G10
	ACK)	. 4					1	837A0-MB0-950ZA	1782523	SHIFT PEDAL	90 F7 102 G1
	SET, L. SIDE *NH1* (TYPE2)									SHOCK ABSORBER SHOCK ABSORBER, FR.	110 G5 71 E9
	АСК)	. 4	~~				1	837A0-MB0-950ZB	1782531	SIDE COVER SPARK UNIT	92 F8 112 G6
COVER	SET, L. SIDE *NH1* (TYPE1) ACK)		5				1	97740 MD0 01074	10777/0	SPEEDOMETER STAND	56 E2 106 G3
	SET, L. SIDE +NH1+ (TYPE2)	'	,					837A0-MB0-910ZA	1877240	STEERING STEM	68 E8
(BL	ACK)	.	5				1	837A0-MB0-910ZB	1877257	STRIPE SWINGARM	128 H2
20 EMBLE	M, SIDE COVER (SABRE)	. 4					2	87127-MB0-000	1782564	SWITCHES	108 G4 59 E3
EMBLE	M, SIDE COVER *TYPE1*(GOLD)	4	5				2	87127-MB0-910ZA	1877315	TAILLIGHT TOOLS	116 G8 126 H1
EMBLE	M, SIDE COVER									TOP BRIDGE TURN SIGNAL	66 E7 114 G7
*TY	PE2*(SILVER)	.	5				2	87127-MB0-910ZB	1877323	WHEEL FR WHEEL RR	78 F1 82 F3
21 DIAGR	AM, VACUUM HOSE ROUTING	. 4		AC			1	87135-MB0-960	1799113	WIRE HARNESS	117 G8
22 MARK,	RADIATOR CAUTION	. 4	5			******	1	87508-415-670	0670471		
23 LABEL	, RR. CUSHION CAUTION	. 4	5				1	87518-MB0-770	1316942		
24 NUT, 9	SPEED, 3MM	. 4	5				4	90315-504-000	0527341		
25 CLAMP		. 4	5				1	91403-663-000	1251669		
26 SCREW	, PAN, 4x6	. 4	5				Z	93500-04006-0H	0285627		
SCREW	, PAN, 4x6	. 4	5				2	93500-04006-1H	0753962		
27 PIN, 9	SPRING, 2x14	. 4	5	1			1	94305-20141	0769208		
28 BOLT,	FLANGE, 6x10	. 4	5			******	1	95700-06010-08	0344952		
BOLT,	FLANGE, 6x10	. 4	5				1	95701-06010-08	2204709		
29 BOLT,	FLANGE, 6x35	. 4	5				z	95700-06035-08	0498238		
BOLT,	FLANGE, 6X35	. 4	5	ł		****	2	95701-06035-08	2170801		
	B (15A)						5	98200-21500	0252387		
							[		0152501		

92 & AMERICAN HONDA MOTOR CO., LTD: 1993

VF700S'84 ENGINE NO.; RC22E-2000008 TO 2005978 VF700S'84 FRAME NO.; RC220-EM000007 TO EM005012 VF700S'84 ENGINE NO.; RC22E-2002575 TO 2006097 VF700S'84 FRAME NO.; RC221-EM000006 TO EM001081

VF700S'85 ENGINE ND.; RC22E-2100001 TD 2103668 VF700S'85 FRAME ND.; RC220-FM100001 TD FM102800 VF700S'85 ENGINE ND.; RC22E-2100001 TD 2103285 VF700S'85 FRAME ND.; RC221-FM100001 TD FM100863 FØ

GRID

**F8** 

Image: Block to perform the performance of the	SIDE COVER	BATTERY	CONTENTS
Image: 1       Premeter       Premeter <th< td=""><td></td><td></td><td>TTTLE         PAGE         GRID           TACHOMETER         56         E2           AIR CLEANER         97         F10           BATTERY         95         F9           BRAKE CALIPER, FR         76         E12           BRAKE CALIPER, FR         76         E12           BRAKE PANEL, RR         80         F2           BRAKE PEDAL         102         G1           CANISTER (AC)         132         H4           CLUTCH MASTER CYLINDER         64         E6           CONTROL LEVER         59         E3           CYLINDER         61         E4           ELECTRIC PARTS         117         G8           FENDER, RR         112         G6           FINAL DRIVEN GEAR         84         F4           FRAME         123         G11           FUEL VALVE         97         F5           FUEL VALVE         87         F5           FUEL VALVE         87         F5           FUEL VALVE         87         F5           FUEL VALVE         87         F5           FUEL VALVE         86         E7           HEADLIGHT         54         E1     <!--</td--></td></th<>			TTTLE         PAGE         GRID           TACHOMETER         56         E2           AIR CLEANER         97         F10           BATTERY         95         F9           BRAKE CALIPER, FR         76         E12           BRAKE CALIPER, FR         76         E12           BRAKE PANEL, RR         80         F2           BRAKE PEDAL         102         G1           CANISTER (AC)         132         H4           CLUTCH MASTER CYLINDER         64         E6           CONTROL LEVER         59         E3           CYLINDER         61         E4           ELECTRIC PARTS         117         G8           FENDER, RR         112         G6           FINAL DRIVEN GEAR         84         F4           FRAME         123         G11           FUEL VALVE         97         F5           FUEL VALVE         87         F5           FUEL VALVE         87         F5           FUEL VALVE         87         F5           FUEL VALVE         87         F5           FUEL VALVE         86         E7           HEADLIGHT         54         E1 </td
Image: Solution of the second structure in the	4 = VF700S'84 V V 5 = VF700S'85 V F F A 7 7 R	4 = VF700S'84 V V 5 = VF700S'85 F A 7 7 R	SHOCK ABSORBER110G5SHOCK ABSORBER, FR.71E9SIDE COVER92F8SPARK UNIT112G6
32 FUSE, BLADE (15A)        7       98200-31000       1644228       1 BATTERY ASSY. (YUASA)       4 5        1       31500-415-601       0905455       TOP BRIDGE         32 FUSE, BLADE (15A)        2       98200-31500       1644244       BATTERY ASSY. (YUASA)       4 5        1       31500-415-671       0668244       WHEEL FR         WHEEL RY       ASSY. (YUASA)       4 5        1       31500-425-677       1550631         BATTERY ASSY. (YUASA)       4 5        1       31500-425-677       1550631         BATTERY (21/14)       4 5        1       31500-461-771       1053990         BATTERY (12/14)       4 5        1       31500-461-771       1053990         BATTERY (21/14)       4 5        1       31500-461-772       1288521         2 PLATE, BATTERY SETTING       4 5        1       31512-480-000       1246131         3 BOLT, BATTERY STATER       4 5        1       31512-480-000       1246131         4 RUBBER, BATTERY STATER       4 5        1       3152-480-000       1246136         5 CABLE, BATTERY STATER       5	0     0     0     A     T       S     S     A     T     Y       Ref.     BLOCK NO.     F-17     4     5     O       No.     DESCRIPTION     4     5     E     FROM     TC     Q     PART NUMBER     CODE	0         0         A         T           S         S         A         Y           Ref.         BLOCK NO.         F-18         8         8         C         FRAME           Ref.         BLOCK NO.         F-18         4         5         D         SERIAL NUMBER         R	STAND         106         G3           STEERING STEM         68         E8           STEP         104         G2           STRIPE         128         H2           SWINGARM         108         G4           SWITCHES         59         E3           TAILLIGHT         116         G8
8 COVER, STARTING MOTOR TERMINAL       4 5        1       32411-230-000       0208652         COVER, STARTING MOTOR TERMINAL       4 5        1       32411-253-000       0177360         9 COVER, MAGNETIC SWITCH TERMINAL       4 5        1       32411-MB0-000       1275734         COVER, MAGNETIC SWITCH TERMINAL       4 5        1       32412-MB0-000       1246263		BATTERY ASSY. (YUASA)       4       5        1       31500-415-671       0668244         BATTERY ASSY. (YUASA)       4       5        1       31500-425-671       0742981         BATTERY ASSY. (YUASA)       4       5        1       31500-425-671       0742981         BATTERY ASSY. (YUASA)       4       5        1       31500-425-677       1550631         BATTERY (12V14)       4       5        1       31500-461-771       1053990         BATTERY (12V14)       4       5        1       31500-461-772       1288521         2       PLATE, BATTERY SETTING       4       5        1       31500-461-772       1288521         2       PLATE, BATTERY SETTING       4       5        1       31512-MB0-000       1246131         3       BOLT, BATTERY SETTING       4       5        1       31521-MB0-000       1246149         4       RUBBER, BATTERY STARTER       4       5        1       32401-MB0-000       1246222         6       CABLE, STARTER MOTOR       4       5        1       32402-MB0-700 <td>TOP BRIDGE         66         E7           TURN SIGNAL         114         G7           WHEEL, FR         78         F1           WHEEL, RR         82         F3</td>	TOP BRIDGE         66         E7           TURN SIGNAL         114         G7           WHEEL, FR         78         F1           WHEEL, RR         82         F3

VF700S'84 FRAME ND.; RC220-EM000007 TO EM005012 VF700S'84 ENGINE NO.; RC22E-2002575 TO 2006097 VF700S'84 FRAME NO.; RC221-EM000006 TO EM001081 VF7005'85 ENGINE ND.; RC22E-2100001 TO 2103668 VF7005'85 FRAME ND.; RC22O-FM100001 TO FM102800 VF7005'85 ENGINE ND.; RC22E-2100001 TO 2103285 VF7005'85 FRAME ND.; RC221-FM100001 TO FM100863

GRID

F9

BATTERY	AIR CLEANER	CONTENTS
FIMEDE 18	$ \begin{array}{c} \begin{array}{c} \begin{array}{c} \begin{array}{c} \begin{array}{c} \begin{array}{c} \begin{array}{c} \begin{array}{c}$	TITLE         PAGE         GRID           TACHOMETER         56         E2           AIR CLEANER         97         F10           BATTERY         95         F9           BRAKE CALIPER, FR.         76         E12           BRAKE CALIPER, FR.         61         E4           BRAKE PANEL, RR.         80         F2           BRAKE PEDAL         102         G1           CABLES         59         E3           CANISTER (AC)         132         H4           CLUTCH MASTER CYLINDER         64         E6           CONTROL LEVER         59         E3           CYLINDER         61         E4           ELECTRIC PARTS         117         G8           FENDER, FR.         70         E9           FINDER, FR.         70         E9           FENDER, RR.         112         G6           FINAL DRIVEN GEAR         84         F4           FUEL VALVE         87         F           HANDLEBAR         66         E7           HEADLIGHT         54         E1           HORN         68         E8           MUFFLER         100         F12
$\begin{array}{c ccccccccccccccccccccccccccccccccccc$	F14MB0E18 $4 = VF700S'84$ $V$ $V$ $F$ $F$ $A$ $Q$ $5 = VF700S'85$ $F$ $F$ $F$ $A$ $Q$ $0$ $0$ $E$ $Q$ $Q$ $0$ $0$ $A$ $T$ $Y$ Ref.BLOCK NO. $F-19$ $4$ $5$ $O$ No.DESCRIPTION $4$ $5$ $E$ FROM $TO$ $Q$ Part NUMBERCODE	SHOCK ABSORBER         110 G5           SHOCK ABSORBER, FR.         71 E9           SIDE COVER         92 F8           SPARK UNIT         112 G6           SPEEDOMETER         56 E2           STAND         106 G3           STEERING STEM         68 E8           STEP         104 G2           STRIPE         128 H2           SWINGARM         108 G4           SWITCHES         59 E3           TAILLIGHT         116 G8
10 COVER 9, TERMINAL       4       5        1       32414-MB0-000       1246271         11 CABLE, BATTERY GROUND       4       5        1       32601-MB0-700       1316611         12 SWITCH ASSY., STARTER MAGNETIC       4       5        1       35850-MB0-007       1246958         13 COVER, FUSE       4       5        1       35852-MB0-007       1246974         14 RUBBER, SHOCK       4       5        1       35856-MB0-007       1246974         15 TUBE, BATTERY       4       5        1       35856-MB0-007       1246974         15 TUBE, BATTERY       4       5        1       35856-MB0-007       1246974         15 TUBE, BATTERY       4       5        1       35856-MB0-000       1248657         16 SCREW, PAN, 4X6       4       5        2       93500-04006-0H       0285627         SCREW, PAN, 4X6       4       5        2       94050-05080       0612671         18 NUT, FLANGE, 5MM       4       5        2       94050-05080       0412671         19 WASHER, SPRING, 4MM       4	1 CLIP, BREATHER TUBE       4 5        2       15772-551-000       0501353         2 ELEMENT, AIR CLEANER       4 5        2       15772-551-680       0531087         2 ELEMENT, AIR CLEANER       4 5        1       17210-MB0-700       1307776         3 PLATE A, ELEMENT SETTING       4 5        1       17211-MB0-701       1781210         PLATE A, ELEMENT SETTING       4 5        1       17211-MB0-702       3743523         4 PLATE B, ELEMENT SETTING       4 5        1       17212-MB0-700       1307800         5 GASKET, AIR CLEANER COVER       4 5        1       17219-MB0-000       1244466         6 COVER, AIR CLEANER CASE       4 5        1       17220-MB0-700       1307826         7 COVER, AIR CLEANER CASE         1       17220-MB0-701       2271427         7 COVER, AIR CLEANER CASE        1       17220-MB0-701       2271427         7 COVER, AIR CLEANER CASE	TALLIGHT       116 G8         TOOLS       126 H1         TOP BRIDGE       66 E7         TURN SIGNAL       114 G7         WHEEL, FR       78 F1         WHEEL, RR.       82 F3         WIRE HARNESS       117 G8

VF700S'84 FRAME ND.; RC220-EM000007 TO EM005012 VF700S'84 ENGINE NO.; RC22E-2002575 TO 2006097 VF700S'84 FRAME ND.; RC221-EM000006 TO EM001081 VF7005'85 ENGINE ND.; RC22E-2100001 TO 2103668 VF7005'85 FRAME ND.; RC220-FM100001 TO FM102800 VF7005'85 ENGINE ND.; RC22E-2100001 TO 2103285 VF7005'85 FRAME ND.; RC221-FM100001 TO FM100863

								- 33 - 20 - 24 - 23 - 21 3
4 = VF700S'84 5 = VF700S'85	VF7005	VF700S	A R E A			Q T Y		
Ret. BLOCK NO. F-19 No. DESCRIPTION	8 4 4	8 5 5	C O D E		NUMBER TO	REQ	PART NUMBER	HONDA CODE
11 CLAMP, TUBE VENT		5 5	A AC	FM102233		1	17241-MB0-890 17241-MB0-890	2398444 2398444
12 SCREW, FLAT, 6x18		5 5	A AC	FM 102233	******	1	17242-M80-890 17242-M80-890	2398451 2398451
13 COVER, AIR CLEANER BASE	4	5				1	17250-MB0-505	3684347
COVER, AIR CLEANER BASE	4	5			*******	1	17250-MB0-700	1307893
	4	5				1	17252-MB1-700	1548445
14 NET COMP., AIR CLEANER BASE	4	5				1	17259-MB1-000	1260249
14 NET COMP., AIR CLEANER BASE 15 TUBE, AIR CLEANER					*****	1	17356-MB0-000	1244763
14 NET COMP., AIR CLEANER BASE         15 TUBE, AIR CLEANER         16 TUBE, BREATHER DRAIN	4	5		242444		1 ·		
14 NET COMP., AIR CLEANER BASE         15 TUBE, AIR CLEANER         16 TUBE, BREATHER DRAIN         17 CLAMP, DRAIN TUBE	4	5 5				1	17357-#B0-000	1244771
14 NET COMP., AIR CLEANER BASE         15 TUBE, AIR CLEANER         16 TUBE, BREATHER DRAIN         17 CLAMP, DRAIN TUBE         18 TUBE, AIR CLEANER BREATHER	4 4 4				******		17357-#80-000 17358-#80-000	1244771 1244789
14 NET COMP., AIR CLEANER BASE         15 TUBE, AIR CLEANER         16 TUBE, BREATHER DRAIN         17 CLAMP, DRAIN TUBE         18 TUBE, AIR CLEANER BREATHER         19 PLUG, BREATHER TUBE	4 4 4	5				1	1	
14 NET COMP., AIR CLEANER BASE         15 TUBE, AIR CLEANER         16 TUBE, BREATHER DRAIN         17 CLAMP, DRAIN TUBE         18 TUBE, AIR CLEANER BREATHER	4 4 4	5 5				1	17358-MB0-000	1244789
14 NET COMP., AIR CLEANER BASE         15 TUBE, AIR CLEANER         16 TUBE, BREATHER DRAIN         17 CLAMP, DRAIN TUBE         18 TUBE, AIR CLEANER BREATHER         19 PLUG, BREATHER TUBE         20 TANK, STORAGE         21 TUBE B, BREATHER	4444	5 5 5				1 1 1	17358-mb0-000 17370-419-700	1244 <b>789</b> 0669002
14 NET COMP., AIR CLEANER BASE         15 TUBE, AIR CLEANER         16 TUBE, BREATHER DRAIN         17 CLAMP, DRAIN TUBE         18 TUBE, AIR CLEANER BREATHER         19 PLUG, BREATHER TUBE         20 TANK, STORAGE	444444	5 5 5 5				1 1 1 1 1	17358-MB0-000 17370-419-700 17551-MB0-000	1244789 0669002 1244979

	F700S'84 F700S'85	VF7	V F 7	A							CONTEN	rs
		0 0 5	0 0 5	REAC	ED	AME.	Q T Y			TITLE TACHOME AIR CLEAN BATTERY	TER	PAGE GRID 56 E2 97 F10 95 F9
Ref.	BLOCK NO. F-19	4	8 5	ğ	SERIAL		RE		HONDA	BRAKE M	LIPER, FR. STER, FR.	76 E12 61 E4
No.	DESCRIPTION	4	5	E	FROM	TO	ā	PART NUMBER	CODE	BRAKE PA BRAKE PE		80 F2 102 G1
24 NUT	, SPECIAL, 6X7	4	5		*******		1	61304-958-003	0955575	CABLES		59 E3 132 H4
25 COV	ER, R. FR. SIDE	4	5			******	1	61402-MB0-700	1316918	CONTROL		R 64 E6 59 E3
26 COV	ER, L. FR. SIDE	4	5			******	1	61403- <b>M</b> B0-700	1316926	CYLINDER ELECTRIC		61 E4 117 G8
27 SCR	REW, PAN, 4x15	4	5				6	90141-MB0-000	1251024	FENDER F		70 E9 112 G6
28 SCR	EW-WASHER, 5X12	4	5	1			4	93892-05012-07	0751040		VEN GEAR	84 F4 123 G11
29 SCR	NEW-WASHER, 6X20	4				******		93893-06020-08	0737874	FUEL TAN		87 F5
			5	A .		FM102232		93893-06020-08	0737874	HANDLEB		87 F5 66 E7
			5 5	A AC	FM102233		2	93893-06020-08	0737874	HEADLIGH	т	54 E1
30 449	HER, PLAIN, 5MM	1	5					93893-06020-08 94103-05700	0737874	HORN		68 E8 100 F12
	MP, TUBE (D12)	1	5				1	95002-41200-08	0692491 1390988	RADIATOR		120 G10 90 F7
	P, TUBE, C12	1	5					95002-80000		SHIFT PEL	SORBER	102 G1 110 G5
	T, FLANGE, 6X10		5					95700-06010-08	0073700 0344952	SHOCK AN	isorber, fr. Er	71 E9 92 F8
	.T, FLANGE, 6X10		5							SPARK UN		112 G6 56 E2
501	.1, FLANGE, OX IU	4	2			# # # # # # # # #	1	95701-06010-08	2204709	STAND		106 G3
				1						STEP	SIEM	68 E8 104 G2
										STRIPE	M	128 H2 108 G4
										SWITCHES	6	59 E3
										TAILLIGHT		116 G8 126 H1
										TOP BRID		66 E7
										WHEEL FI	ર	114 G7 78 F1
										WHEEL R		82 F3 117 G8
į.												
				ļ								
								1				
		L			l		L					
							ŝ	MERICAN HONDA MOTOR	CO. LTD 1993 99			
										GRID	F1	1
											• •	•

VF7005'84 ENGINE NO.; RC22E-2000008 TO 2005978 VF7005'84 FRAME ND.; RC220-EM000007 TO EM005012 VF7005'84 ENGINE NO.; RC22E-2002575 TO 2006097 VF7005'84 FRAME ND.; RC221-EM000006 TO EM001081

VF7005'85 ENGINE ND.; RC22E-2100001 TO 2103668 VF700S'85 FRAME ND.; RC220-FM100001 TD FM102800 VF7005'85 ENGINE ND.; RC22E-2100001 TO 2103285 VF7005'85 FRAME ND.; RC221-FM100001 TD FM100863

MUFFLER												
4 = VF700S'84												
4 = VF700S'84 5 = VF700S'85	V F 7 0 0 S	VF700S	AREA			QTY		F14MB0E20				
Ref. BLOCK NO. F-20 No. DESCRIPTION	84	85	000	FRA SERIAL I	NUMBER	REO		HONDA				
	4	5	E	FROM	TO		PART NUMBER	CODE				
1 JOINT, EX. PIPE	4	5				2	18231-MB0-000	1245174				
2 GASKET A, EX. PIPE	4	5		*****	700 Min (90 Min (90 Min (90 Min	4	18291-216-000	0028241				
3 CHAMBER COMP., EX.	4					1	18300-MB0-951	1963248				
CHAMBER COMP., EX.	4					1	18300-MB0-952	2025021				
CHAMBER COMP., EX.	4	5			يليا الأرابي والمريق الله والا الع	1	18300-MB0-953	2027480				
4 PROTECTOR, RR. EX. PIPE	4	5				1	18316-MB0-950	1781426				
5 MUFFLER COMP., R.	4	5				1	18330-MB0-950	1781434				
6 PIPE, R. RR. EX.	4	5				1	18370-MB0-003	1245232				
7 BAND, R. EX.	4	5				1	18373-MB0-003	1245240				
8 BAND, L. EX. PIPE		5	ł			1	18374-MB0-003	1245257				
9 BAND, R. MUFFLER		5				î	18376-MB0-950	1781442				
10 BAND, L. MUFFLER		5	1			1	18377-MB0-950	1781459				
11 GASKET, MUFFLER	4	5				2	18391-313-000	0210666				
12 GASKET, MUFFLER	4	5				2	18391-317-000	0219170				
GASKET, MUFFLER	4	5				2	18391-317-010	3211349				
13 PIPE, L. RR. EX	4	5			یند بی کار یا اور اور اور اور اور	1	18420-MB0-003	1245281				
100 E AMERICAN HONDA MOTOR CO., LTD 1993						*		F12				

4 = VF700 5 = VF700		VF7	V F 7	A						CONTENTS
		ó	0	RE			â			TITLE PAGE GRID TACHOMETER 56 E2
		Š	0 S				T Y			AIR CLEANER
Ref.	BLOCK NO. F-20	8 4	8 5	0 0	1	AME NUMBER	R			BRAKE CALIPER, FR
No.	DESCRIPTION	4	5	E	FROM	TO	E Q	PART NUMBER	HONDA	BRAKE PANEL, RR
13 PIPE, L		4	5				1	18420-MB0-890	4081360	CABLES 59 E3 CANISTER (AC) 132 H4
	, MUFFLER MOUNTING	4	5				2	18421-MB0-000	1245299	CLUTCH MASTER CYLINDER 64 E6 CONTROL LEVER
15 COLLAR	, MUFFLER MOUNTING	4	5				2	18422-MB0-000	1245307	CYLINDER
16 MUFFLEI	R COMP., L	4	5				1	18430-MB0-950	1781467	FENDER, FR
17 GUIDE,	DRAIN PIPE	4	5				1	50527-MB0-000	1248798	FINAL DRIVEN GEAR
18 BOLT, F	LANGE, 6X20	4	5				2	90003-MB2-000	1846799	FUEL TANK
19 BOLT, F	LANGE, 8x37	4	5			*-*	4	90118-MB4-000	1425826	HANDLEBAR 66 E7
20 BOLT, F	LANGE, 8X37	4	5				2	90118-471-000	1057215	HEADLIGHT
21 BOLT, S	SPECIAL FLANGE, 8X45	4	5				2	90158-MB1-000	1260777	RADIATOR 120 G10
22 NUT, CA	NP, 6MM	4	5				4	90304-438-000	0765693	SEAT
	, SPECIAL, 8MM		5				2	90557-MB0-000	1251388	SHOCK ABSORBER 110 G5 SHOCK ABSORBER, FR 71 E9
	PAN, 6X8	1	5				4	93500-06008-4J	1391010	SIDE COVER
	ANGE, 6MM	{	5			******	4	94050-06000	0471623	SPEEDOMETER 56 E2 STAND 106 G3
	ANGE, 8MM		5			*****	2	94050-08000	0481143	STEERING STEM
1	, PLAIN, 6MM	1	5				4	94101-06700	0294231	STRIPE
	, SPRING, 6MM		5				4	94111-06700	0294249	SWITCHES
29 RUBBER	A, STAND STOPPER	4	5			******	1	95011-61000	0255638	TOOLS
										TURN SIGNAL
										WHEEL, RR
			-							
			1							
			-							
			1							
			1							
L					L			1		
							© A	MERICAN HONDA MOTOR C	CO., LTD. 1993 101	

VF700S'84 ENGINE NO.; RC22E-2000008 TO 2005978 VF700S'84 FRAME ND.; RC220-EM0000007 TO EM005012 VF7005'84 ENGINE ND.; RC22E-2002575 TO 2006097 VF700S'84 FRAME NO.; RC221-EM000006 TO EM001081

VF700S'85 ENGINE NO.; RC22E-2100001 TO 2103668 VF700S'85 FRAME ND.; RC220-FM100001 TO FM102800 VF700S'85 ENGINE NO.; RC22E-2100001 TO 2103285 VF700S'85 FRAME ND.; RC221-FM100001 TO FM100863

BRAKE PEDAL • SHIFT PEDAL												
4 = VF700S'B4												
4 - 1/57000'94	<u>.</u>					<b></b>		F14MB0E21				
4 = VF700S'84 5 = VF700S'85	VF700S	VF700S	AREA			QTY						
BLOCK NO. F-21	8	8 5	c o	FRA SEBIAL	ME NUMBER	R						
Ref. DESCRIPTION	4	5	D E	FROM	TO	E Q	PART NUMBER	HONDA CODE				
1 PEDAL ASSY., GEARSHIFT	4	5				1	24700-MB0-700	1308212				
2 COLLAR, GEAR CHANGE PEDAL PIVOT	4	5				1	24705-MB0-000	1245869				
COLLAR, GEARSHIFT PEDAL PIVOT	4	5		******		1	24705-MT6-000	3038601				
3 ARM COMP., GEARSHIFT	4	5				1	24710-MB0-700	1308220				
4 PEDAL COMP., GEARSHIFT	4	5				1	24720-MB0-000	1245885				
5 COVER, DUST	4	5				2	24724-422-000	0694869				
6 RUBBER, GEARSHIFT PEDAL	4	5				1	24781-419-000	0494377				
7 SWITCH ASSY., RR. STOP	4	5				1	35350-MB0-000	1246867				
SWITCH ASSY., RR. STOP	4	5				1	35350-ME9-405	3822384				
SWITCH ASSY., RR. STOP	4	5				1	35350-ME9-770	1562305				
8 SPRING, STOP SWITCH	4	5				1	35357-425-610	0820746				
9 ROD, RR. BRAKE	4	5				1	43451-MB0-950	1782028				
10 PIN B, JOINT	4	5		******		1	43452-KB4-000	1185529				
11 PEDAL COMP., RR. BRAKE	4	5				1	46500-MB0-000	1248400				
12 SPINDLE COMP., RR. BRAKE	4	5				1	46510-MB0-700	1309129				
13 SPRING, BRAKE PEDAL	4	5				1	46514-MB0-000	1248442				
2 AMERICAN HONDA MOTOR CO. LTD 1993	L					L	L	G				

4 = VF700S'84 5 = VF700S'85	V F 7	Y F 7	A					CONTENTS
	005	0000	R E A C	FRAME	Q T Y			TITLEPAGE GRITACHOMETER56 E2AIR CLEANER97 F10BATTERY95 F9
Ref. BLOCK NO. F-21	84	8 5	ŏ	SERIAL NUMBER	RE		HONDA	BRAKE CALIPER FR. 76 E12 BRAKE MASTER FR. 61 E4
No. DESCRIPTION	4	5	Ē	FROM TO	ā	PART NUMBER	CODE	BRAKE PANEL RR. 80 F2 BRAKE PEDAL 102 G1
14 BOLT, TIE ROD	4	5			1	90065-MB0-000	1250802	CABLES 59 E3 CANISTER (AC) 132 H4
15 BOLT, SPECIAL FLANGE, 8x28	4	5			2	90103-MB0-000	1250869	CLUTCH MASTER CYLINDER 64 E6 CONTROL LEVER 59 E3
16 NUT, GOVERNOR ARM FIXING	4	5			1	90201-700-000	0401398	CYLINDER 61 E4
17 NUT, HEX., 6MM	4	5			1	94002-06000-05	0181032	FENDER FR. 70 E9
18 NUT, HEX., 6MM	4	5			1	94002-06020-0S	1237387	FINAL DRIVEN GEAR 84 F4
19 PIN, SPLIT, 1.6X12	4	5			1	94201-16120	0251736	FRAME         123 G11           FUEL TANK         87 F5
20 SPRING A, BRAKE ROD	4	5			1	95014-73100	0271056	FUEL VALVE87 F5HANDLEBAR66 E7
21 JOINT B, BRAKE ARM	4	5			1	95015-32001	0400945	HEADLIGHT 54 E1 HORN 68 E8
22 NUT B, BRAKE ROD ADJUSTING	4	5			1	95015-42000	0257766	MUFFLER 100 F12 RADIATOR 120 G10
23 BOLT, FLANGE, 6X20	4	5			1	95700-06020-00	0488684	SEAT 90 F7 SHIFT PEDAL 102 G1
BOLT, FLANGE, 6X20	4	5			1	95701-06020-00	2105815	SHOCK ABSORBER 110 G5 SHOCK ABSORBER, FR. 71 E9
24 BOLT, FLANGE, 6X16	4	5			1	96000-06016-00	1113687	SIDE COVER 92 F8 SPARK UNIT 112 G6
BOLT, FLANGE, 6X16	4	5			1	96001-06016-00	2105955	SPEEDOMETER         56         E2           STAND         106         G3           STEERING STEM         68         E8           STEP         104         G2           STRIPE         128         H2           SWINGARM         108         G4           SWINGARM         108         G4           SWITCHES         59         E3           TAILLIGHT         116         G8           TOOLS         126         H1           TOP BRIDGE         66         E7           TURN SIGNAL         114         G7           WHEEL, FR         78         F1           WHEEL, RR         82         F3           WIRE HARNESS         117         G8
					is Al	MERICAN HONDA MOTOR C	O. LTD: 1993 103	

VF700S'84 ENGINE NO.; RC22E-2000008 TO 2005978 VF700S'84 FRAME ND.; RC220-EM000007 TO EM005012 VF7005'84 ENGINE ND.; RC22E-2002575 TO 2006097 VF7005'84 FRAME ND.; RC221-EM000006 TO EM001081

VF700S'85 ENGINE NO.; RC22E-2100001 TO 2103668 VF700S'85 FRAME NO.; RC220-FM100001 TO FM102800 VF700S'85 ENGINE NO.; RC22E-2100001 TO 2103285 VF700S'85 FRAME ND.; RC221-FM100001 TO FM100863

G1

STEP							, and a second s
4 =: VF700S'84 5 =: VF700S'85	VF7005	VF7005	AREA		Q T Y		F14MB0E22
Ref. BLOCK NO. F-22	8 4	8 5	000	FRAME SERIAL NUMBER			HONDA
No. DESCRIPTION	4	5	E	FROM TO	<u>a</u>	PART NUMBER	CODE
1 COLLAR, CHAIN CASE	4	5			2	40515-413-000	0827626
2 PIN, STEP BAR JOINT	4	5			2	50603-033-000	00 19349
3 BAR COMP., R. FOOTPEG	4	5			1	50612-MB0-000	1248848
4 BRACKET COMP., R. STEP	4	5			1	50613-MB0-700	1309186
5 BRACKET COMP., L. STEP	4	5			1	50614-MB0-700	1309194
6 SPRING, STEP RETURN	4	5			1	50616-MB0-000	1248897
7 SPRING, STEP RETURN	4	5			1	50617-195-000	1248913
8 SLIDER, STEP	4	5			2	50618-MB1-000	1248939
9 STOPPER, FOOTPEG RUBBER	4	5			2	50619-MB0-000	1248947
10 STEP ASSY., R. MAIN	4	5			1	50630-MB0-700	13 12859
11 STEP ASSY., L. MAIN	4	5			1	50640-MB0-700	13 12867
12 BAR COMP., L. FOOTPEG	4	5			1	50642-MB0-000	1249002
13 RUBBER, MAIN FOOTPEG	4	5			2	50661-MB0-000	1249036
14 HOLDER, R. PILLION STEP	4	5			1	50680-MB0-000	1249051
15 HOLDER, L. PILLION STEP	4	5			1	50690-MB0-000	1249077
16 BAR, R. PILLION STEP	4	5			1	50711-MB0-000	1249119
64 & AMERICAN HONDA MOTOR CO., LTD. 1993				**************************************			G2

04 § AMERICAN HONDA MOTOR CO., LTD. 1993	
--	--

VF700S'84 ENGINE NO.; RC22E-2000008 TO 2005978 VF700S'84 FRAME NO.; RC220-EM000007 TO EM005012 VF700S'84 ENGINE NO.; RC22E-2002575 TO 2006097 VF700S'84 FRAME NO.; RC221-EM000006 TO EM001081

VF70CS'85 ENGINE ND.; RC22E-2100001 TO 2103668 VF70OS'85 FRAME ND.; RC220-FM100001 TO FM102800 VF70OS'85 ENGINE ND.; RC22E-2100001 TO 2103285 VF70OS'85 FRAME ND.; RC221-FM100001 TO FM100863

4 = VF 5 = VF	700S 84 700S 85	V F 7	V F 7	Â						CONTENTS
		0005	7 0 0 S	REA	-	A # #=	Q T Y			TITLEPAGE GRITACHOMETER56 E2AIR CLEANER97 F10BATTERY95 F9
Ref.	BLOCK NO. F-22	8 4	8 5	C O D	SERIAL I	vme Number	R		HONDA	BRAKE CALIPER, FR. 76 E12 BRAKE MASTER, FR. 61 E4
No.	DESCRIPTION	4	5	E	FROM	то	E Q	PART NUMBER	CODE	BRAKE PANEL RR. 80 F2 BRAKE PEDAL 102 G1
17 BAR,	L. PILLION FOOTPEG	4	5				1	50712-MB0-000	1249135	CABLES 59 E3 CANISTER (AC) 132 H4
18 WASH	ER, PILLION FOOTPEG	4	5		******		2	50714-MB0-000	1249168	CLUTCH MASTER CYLINDER 64 E6 CONTROL LEVER 59 E3
19 RUBB	ER, PILLION FOOTPEG	4	5			******	2	50715-MB0-000	1249184	CYLINDER 61 E4 ELECTRIC PARTS 117 G8
RUBB	ER, PILLION FOOTPEG	4	5				2	50715-MJ1-000	1693209	FENDER, FR. 70 E9 FENDER, RR. 112 G6
20 BAR,	STEP HOLDER	4	5				2	50740-MB0-000	1249 192	FINAL DRIVEN GEAR 84 F4 FRAME 123 G1
21 BOLT	, SOCKET, 10x35	4	5		~~~~~		1	90107-MB0-000	1250935	FUEL TANK 87 F5 FUEL VALVE 87 F5
	, SOCKET	[			******	******	4	90109-MB0-000	1250950	HANDLEBAR 66 E7 HEADLIGHT 54 E1
	, HEX., 6X16						2	92000-06016-0A	0313197	HORN 68 E8 MUFFLER 100 F12
	, HEX., 6X16						2	92100-06016-0A	1685726	RADIATOR 120 G1
	, HEX., 6X16						2	92101-06016-0A	2479590	SHIFT PEDAL 102 G1
	ER, PLAIN, 6MM					*****	2	94101-06000	0059071	SHOCK ABSORBER 110 G5 SHOCK ABSORBER, FR 71 E9
WASH	IER, PLAIN, 6MM	4	5				2	94101-06080	3136074	SIDE COVER 92 F8 SPARK UNIT 112 G6
	IER, PLAIN, 6MM					يه بر خري خري خر	2	94101-06800	0345900	SPEEDOMETER 56 E2 STAND 106 G3
	IER, PLAIN, 8MM					*****	2	94102-08000	0199596	STEERING STEM 68 E8 STEP 104 G2
26 PIN,	SPLIT, 1.6X10	4	5				2	94201-16100	0262089	STRIPE 128 H2 SWINGARM 108 G4
27 PIN,	SPLIT, 1.6X15	4	5			napate	2	94201-16150	0058313	SWITCHES 59 E3
PIN,	SPLIT, 1.6X25	4	5	1	*******	*****	2	94201-16250	0058339	TOOLS 126 H1 TOP BRIDGE 66 E7
28 PIN	C, PILLION STEP	4	5			******	2	95015-83000	0274118	TURN SIGNAL 114 G7
29 BOLT	, FLANGE, 8x16	4	5				2	95700-08016-00	0631242	WHEEL FR. 78 F1 WHEEL RR. 82 F3
BOLT	, FLANGE, 8X16	4	5				Z	95701-08016-00	2298396	WIRE HARNESS 117 GE
30 BOLT	, FLANGE, 10X20	4	5				1	95700-10020-07	1311422	
		<b></b>		<b>-</b>	h		ـــــــــــــــــــــــــــــــــــــ	MERICAN HONDA MOTOR C	×O. LTD. 1993 105	

G2

STAND		4 - VF7005'84	V V F F A	1				CONTENTS
12-0		5 = VF700S'85 Ref. BLOCK NO. No. DESCRIPTION	F-23 4 5 D 4 5 E	FRAME SERIAL NUMBER	{E	HONDA PART NUMBER CODE	TITLE TACHOME AIR CLEAI BATTERY BRAKE CA BRAKE PA BRAKE PA BRAKE PE	PAGE         GRID           TER         56         E2           VER         97         F10           95         F9         91           LIPER, FR         76         E12           ASTER, FR         61         E4           NMEL         RR         80         F2
		15 BOLT, FLANGE, 6X40 BOLT, FLANGE, 6X40				95700-06040-08 0252320 95701-06040-08 2105872	CABLES CANISTEF CLUTCH A CONTROL CYLINDEF ELECTRIC FENDER. I FINAL DRI FRAME FUEL TAN FUEL TAN FUEL TAN FUEL TAN HANDLEB HANDLER RADIATOF SEAT SHIFT PEL	59         E3           AASTER CYLINDER         132         H4           AASTER CYLINDER         59         E3           ILEVER         59         E3           61         E4         E4           PARTS         117         G8           FR         70         E9           RR         112         G6           VEN GEAR         84         F4           123         G11         K           K         87         F5           AR         66         E7           IT         54         E1           68         E8         100           100         F12         90           AR         102         G1
S S A	C T Y						SIDE COV SPARK UN SPEEDOM STAND STEERING	BSORBER, FR.         71         E9           ER         92         F8           NIT         112         G6           IETER         56         E2           106         G3         G3           STEM         68         E8
	R E HONDA						STEP STRIPE SWINGAR SWITCHES	
NO.         DESCRIPTION         4 5 E         FROM         TO         COMP., MAIN           1 STAND COMP., MAIN         4 5	Q PART NUMBER CODE 1 50500-MB0-000 1248756						TAILLIGHT TOOLS TOP BRID	116 G8 126 H1
2 SPRING, MAIN STAND 4 5	1 50522-MB0-000 1248772						TURN SIG	NAL 114 G7
3 PIPE, MAIN STAND PIVOT 4 5	1 50526-MB0-000 1248780						WHEEL FI WHEEL R	R. 82 F3
4 BAR ASSY., SIDE STAND 4 5	1 50540-MB0-000 1248806						WIRE HAP	INESS 117 G8
BAR ASSY., SIDE STAND 4 5	1 50540-MB0-010 1485085							
5 SPRING, SIDE STAND 4 5	1 50541-MB0-000 1248822							
6 STOPPER, SIDE STAND 4 5	1 50545-MB0-700 1312842							
7 RUBBER, STAND 4 5	1 50548-356-700 0382648							
8 COLLAR, STAND RUBBER SETTING 4 5	1 50549-356-700 0382655							
9 BRACKET, SIDE STAND RUBBER 4 5	1 50574-MB0-000 1248830							
10 BOLT, SIDE STAND PIVOT 4 5	1 90108-мво-ооо 1250943							
11 BOLT, SIDE STAND RUBBER SET 4 5	1 90115-мво-000 1794056							
12 NUT, HEX., 10444	1 94002-10070-0s 0939827							
	2 94050-06080 0612689							
14 PIN, COTTER, 2.5MM 4 5	1 94201-25250 0145581							
PIN, COTTER, 2.5MM 4 5	1 94201-25300 0156091							
106 5 AMERICAN HONDA MOTOR CO. LTD 1993	 G3							
VF700S'84 ENGINE ND.; RC22E-2000008 TD 2005978         VF700S'85 ENGINE ND           VF700S'84 FRAME ND.; RC220-EM000007 TD EM005012         VF700S'85 FRAME ND           VF700S'84 ENGINE ND.; RC22E-2002575 TD 2006097         VF700S'85 ENGINE ND	NO.; RC22E-2100001 TO 2103668 O.; RC22O-FM100001 TO FM102800 NO.; RC22E-2100001 TO 2103285 O.; RC221-FM100001 TO FM100863				ke AME	RICAN HONDA MOTOR CO., LTD. 1993 10	GRID	G3

SWINGARM							4 = VF700S'84 V 5 = VF700S'85 7	V F	A	Γ
	)6 ()	20	29		28	13	BLOCK NO F-24 4	0 0 5 8 5		
		1	6	_	DOD DOD D	CO CO CO		5	E	┢
	//			F			14 BOOT, JOINT	-		-
	$\langle \cdot \rangle$	7		/		2	15 HOLDER, RR. SWINGARM GREASE 4			-
		$\geq$					16 CAP, SWINGARM SIDE 4	-		-
	$\gtrsim$	$\tilde{\mathbf{x}}$		E.			17 LABEL, TIRE CAUTION 4		·	-
	Ň	H-	25		5 12			- 5		-
	Je have a second	ſÇ	19				18 BOLT, R. RR. SWINGARM PIVOT 4			-
		,15					19 BOLT, L. RR. SWINGARM PIVOT 4	5		-
14							20 BOLT, PANEL STOPPER 4	5		-
			U U				21 NUT, HEX., 10MM 4	5		-
"CAUTION OR WARNING LABELS MUS	T BE O	RDE	RED SEPARATELY WH		PPLICABLE"	F14MB0E24	22 CAP, R. LOCK NUT 4	5		-
4 = VF700S'84	v v				T		23 CAP, L. LOCK NUT 4	-		1
5 = VF700S'85	F F 7 7	AR					24 NUT, RR. SWINGARM PIVOT 4	5		-
	0 0 0 0 S S	EA		Q T		[	25 BEARING, 30203J 4	5		-
		c	FRAME	Ý			26 DUST SEAL, 26X40X5 4	5		•
Ref. BLOCK NO. F-24	8 8 4 5	0	SERIAL NUMBER	R		HONDA	27 OIL SEAL, 47X56X7 4	5		-
No. DESCRIPTION	4 5	D E	FROM TO	E Q	PART NUMBER	CODE	OIL SEAL, 47x56x7 4	5		-
1 JOINT COMP., YOKE	45		*-*-*	1	40200-MB0-023	1876846	OIL SEAL, 47X56X7 4	5		-
2 CAM, DAMPER				1	40211-MB0-000	1247378	OIL SEAL, 47X56X7 4	5		-
3 LIFTER, DAMPER				1	40212-MB0-000	1247386	OIL SEAL, 47X56X7 4	5		•
4 SPRING, DAMPER CAM			******	1	40213-MB0-010	1316686	28 O-RING, 19X1.9 4	5		•
5 COVER, DAMPER			*****	1	40214-MB0-010	13 16694	29 BOLT, FLANGE, 8X32 4	5		-
6 SPRING, PROPELLER SHAFT	4 5		******	1	40215-MB0-003	1247410	BOLT, FLANGE, 8X32 4	5		-
7 STOPPER, SPRING			<b></b>	1	40216-MB0-000	1247428				
8 GUIDE, OIL SEAL	4 5			1	40217-MB0-010	1316702				
9 RING, SPRING STOPPER	4 5			1	40218-MB0-000	1247444				
10 RING, DAMPER COVER				1	40219-MB0-000	1316710				
11 RING, STOPPER	45			1	40221-MB0-000	1247451				
12 SWINGARM ASSY., DRIVE				1	40250-MB0-020	1876853				
13 SWINGARM ASSY., RR. *NH1* (BLACK)	4			1	52100-MB0-950ZA	1782192				
SWINGARM ASSY., RR. *NH1* (BLACK)	5			1	52100-MB0-910ZA	1877000				
108 € AMERICAN HONDA MOTOR CO. LTD 1993 VF700S'84 ENGINE NO.; RC22E-2000008 TC VF700S'84 FRAME NO.; RC220-EM000007 TC			VF700S'85 ENGI VF700S'85 FRAM	NE NO	; RC22E-2100001 TD ; RC22O-FM100001 TD	G4 2103668 FM102800			<u> </u>	L

BLOCK NO         F-24         FRAME BLOCK NO         FFRAME FRAME SERIAL NUMBER         O FRAME BLOCK NO         FFRAME FRAME FRAME DESCRIPTION         FFRAME A         FFRAME SERIAL NUMBER         PAGE GMU FRAME BRAKE CAUPER FR         FFRAME FRAME FRAME FRAME FRAME FRAME DESCRIPTION         FFRAME A         FFRAME SERIAL NUMBER         FFRAME FR	/F700S'84 /F700S'85	V F	VF	A						C	ONTENT	S
BLOCK NO         F-24         B         B         D         SEPARL NUMBER         P           DESCRIPTION         4         5		0	0	A			Т			TACHOMET	ER	56 E2 97 F10
DESCRIPTION         4         5         F         FROM         TO         Ö         PART NUMBER         DODE           07, JÜLY         4         5	BLOCK NO. F-24	84		0						BRAKE CAL		76 E12
107. JULIN	DESCRIPTION	4	5		FROM	TO		PART NUMBER				
DBM, MIT SALINGAM BRADE	OT, JOINT	4	5				1	52105-MB0-000	1249515		AC)	
F, Jak Mark Suber, Jane C. 2011, Market S. 2012, MBC-0000       12/92/23       ELCTTRE PARTS       1/7       GB         BEL, TIPE CAUTION	LDER, RR. SWINGARM GREASE	4	5				2	52112-MA1-300	1055201			
Lick, J. Linke, C. M. Linke, M. P. Loo, C. M. T. Linke, T. M. S. M. K. S. M. S. M. K. S. M. S. M. K. S. M. S.	P, SWINGARM SIDE	4	5				1	52120-MB0-000	1249523		ARTS	
CLC J TL, R.R. SUINGARM PIVOT       4       5        1       90124-M80-000       1250942       FRAME       67       57         LT, L. RR. SUINGARM PIVOT       4       5        1       90124-M80-000       1250942       FUEL TAW.       67       57         T, PARL SUINGARM PIVOT       4       5        1       90124-M80-000       1251008       H-MOINT       68       68         T, PARL SUINGARM PIVOT       4       5        3       90308-ME5-000       1372681       PAOLTOR       80       68       7000       700       7000	BEL, TIRE CAUTION	4					1	87505-MB0-670	1250638			
LT, P. R.R. SUINGARM PLUOT       4       5	BEL, TIRE CAUTION		5				1	87505-MB0-910	1877364		EN GEAR	1
LT, L. R. SUINGARM PIVOT       4       5	LT, R. RR. SWINGARM PIVOT	4	5				1	90121-MB0-000	1250992	FUEL TANK		87 F5
1, T, PARLE STOPPER       4       5			5				1	90122-MB0-000	1251008	HANDLEBAF		66 E7
T, HÉX, JOMH       4       5        3       90308-MES-000       1372861       FACUATOR       100       72         P, R. LOCK NUT       4       5        1       90312-MB0-700       1310580       SHET PEDAL       102       GI         P, L. LOCK NUT       4       5        1       90312-MB0-700       1215105       SHET PEDAL       102       GI         RR, SUNAGAM PLVOT       4       5        2       9106-MC7-004       1218528       SHET PEDA       106       SECVER       SECVER       SECVER       SECVER       SECVER       SECVER       16       SECVER       SECVER       16       SECVER		1	5				1	90158-MB0-020	2391308	HORN		68 E8
P. R. LUCK NUT       4       5			5				3	90308-ME5-000	1372861	RADIATOR		120 G10
y, L. LUCK NU 1			5				1	90312-MB0-700	1310580	SHIFT PEDA		102 G1
1, MK. SUMMAR P101       4       5        1       90355-607-000       08/3401       SPAEZAMUTT       112 G6         ARING, 30203J       4       5        2       9106-M(7-004       1218528       STANO       106 STEP         S SEAL, 26X005       4       5        2       91268-463-003       0886309       STEPA       104 G2         L SEAL, 47X56X7       4       5        1       91271-MB0-000       1251511       STRIPE       128 H2         L SEAL, 47X56X7       4       5        1       91271-MB0-003       1251529       SMITCHES       56 E6         L SEAL, 47X56X7       4       5        1       91271-MB0-013       2648038       TOP PRIOCE       66 E7         L SEAL, 47X56X7       4       5        1       91271-MB0-000       142234       TOP PRIOCE       66 E7         L SEAL, 47X56X7       4       5        1       91271-MB0-000       142234       TOP PRIOCE       66 E7         L SEAL, 47X56X7       4       5        1       91361-MB0-000       142234       TOP PRIOCE       108 MIRE HARNESS       117 G8 <t< td=""><td></td><td>I I</td><td>5</td><td></td><td></td><td></td><td>1</td><td>90313-MB0-000</td><td>1251305</td><td>SHOCK ABS</td><td>ORBER. FR.</td><td>71 E9</td></t<>		I I	5				1	90313-MB0-000	1251305	SHOCK ABS	ORBER. FR.	71 E9
ANARY, 30203       4       5        2       91060-FIL/ 3004       12/1023       STARD       106 GB       58       E8       E8       E8       STEPR       104 G2       51			5				1	90355-469-000	0875401	SPARK UND	-	112 G6
L SEAL, 47X56X7			•						1218528	STAND		10€ G3
L SEAL, 47X56X7			-				2	91268-463-003	0886309	STEP	STEM	104 G2
L SEAL, 47X56X7	•	I	-				1	91271-MB0-000	1251511			1
L SEAL, 47X56X7		i –	-				1	91271-MB0-003	1251529			
L SEAL, 47X56X7			-			*******	1	91271-MB0 004	1251537	1	E	
L SEAL, 47X36X7			-			******	1		2648038		AL	114 G7
KING, 1931.9        1       91361-HB0-000       1442334         LT, FLANGE, 8X32       4       5        1       95700-08032-00       0637173         LT, FLANGE, 8X32       4       5        1       95701-08032-00       2751725         IT, FLANGE, 8X32       4       5        1       95701-08032-00       2751725         IT, FLANGE, 8X32			-				1			WHEEL RR.	FSS	82 F3
LT, FLANGE, 8X32			-				1		1442334			
* AMERICAN HONDA MOTOR CO, LTD 1983 109			-				1					
	LT, FLANGE, 8X32	4	5				1	95701-08032-00	2751725			
GRID <b>G4</b>		L	<b>-</b>	L	L		s Al	LERICAN HONDA MOTOR C	O, LTD 1993 109			
GRID <b>G4</b>												
										GRID	G4	·

VF700S'84 FRAME ND.; RC220-EM000007 TO EM005012 VF700S'84 ENGINE ND.; RC22E-2002575 TO 2006097 VF700S'84 FRAME ND.; RC221-EM000006 TO EM001081 VF700S'85 ENGINE ND.; RC22E-2100001 TD 2103668 VF700S'85 FRAME ND.; RC220-FM100001 TD FM102800 VF700S'85 ENGINE ND.; RC22E-2100001 TD 2103285 VF700S'85 FRAME ND.; RC221-FM100001 TD FM100863

SHOCK ABSORBER								
			29 18 - 10 2			17		
4 = VF700S'84	V	v		r				F14MB0E25
5 = VF700S'85	F700S	VF7005 8	A R E A C	FR/	ME	Q T Y		
Ref. BLOCK NO. F-25 No. DESCRIPTION	4	5	O D E	SERIAL I FROM	NUMBER TO	R E Q	PART NUMBER	HONDA CODE
1 CLIP, CLUTCH CABLE	4	5	-			1	45469-399-000	1179266
2 VALVE COMP., AIR (SHOWA)	4	5				1	51456-469-013	0950428
3 SHOCK ABSORBER ASSY., RR	4				an Ta ait ine die 18 mg	1	52400-MB0-951	1782200
SHOCK ABSORBER ASSY., RR.		5				1	52400-MB0-911	1910470
4 CAP (SHOWA)	4	5				2	52406-MA1-731	1087741
5 CAP, AIR VALVE (SHOWA)	4	5				1	52425-169-003	1008853
6 METAL, BUSH	4	5				1	52452-MA1-731	1087766
7 COLLAR, BUSH	4	5				1	52453-MA2-771	1115369
8 ROD ASSY., SHOCK CONNECTING		5			*******	2	52460-MB0-910	187701 <b>8</b>
9 COLLAR, SHOCK ARM						6	52462-MB0-COO	1249630
10 RING B, STOPPER		5				1	52463-MC7-013	1718337
11 SEAL, SHOCK ARM						12	52464-MB0-701	1746387
12 SEAL, SHOCK ARM		5				8	52464-MB0-911	1877026
13 ARM ASSY., SHOCK						1	52470-MB0-010	1534916
14 ARM ASSY., SHOCK		5				1	52470-MB0-910	1877034
15 CASE, GUIDE	4	5				1	52472-MC7-003	1209782

0         0         E         Q         Title         PAGE GRID           0         0         0         A         T         T         TACHOMETER         56         E2           S         S         A         T         Y         AIR CLEANER         97         F10           BLOCK NO.         F-25         4         5         O         SERIAL NUMBER         R         BRAKE CALIPER, FR.         70         E12           Ref.         BLOCK NO.         F-25         4         5         O         SERIAL NUMBER         R         HONDA         BRAKE MASTER, FR         61         E4	4 = VF700S'84 5 = VF700S'85		V F 7	A						CO	NTENT	S	
27 DUST SEAL (SHOWA)       4 5        2       91254-MA1-731       1089572       SPARK UNIT       112 G6         28 OIL SEAL, 65X80X10.5       4 5        1       91257-MC7-003       1218536       STEERING STEM       68 E8         29 DUST SEAL, CONNECTING ROD PIVOT        5        4       91262-MB2-005       1425289       STEP       108 G4         30 O-RING, 5.8X1.9       4 5        1       91301-469-003       0874768       SWINGARM       108 G4         0-RING, 5.8X1.9       4 5        1       91305-323-000       0258012       TAILLIGHT       116 G8         0-RING, 5.6X1.9 (ARAI)       4 5        1       91318-ME5-003       1366574       TOP BRIDGE       66 E7         31 NUT, FLANGE, 10MM       4        1       94050-10080       0623405       WHEEL FR       78 F1	5 = VF700S'85         Ref.       BLOCK NO.         No.       DESCRIPTION         16 COLLAR, SHOCK ARM	0 5 8 4 4 4 4 4 4 4 4 4 4 4 4 4	F7005 85 5 5 5 5 5 5 5 5 5 5 5 5 5 5 5 5 5	REA COD	SERIAL	NUMBER	TY REQ 4 2 1 2 1 2 1 2 1 2 1 4 2 1 4 2	52474-MB0-910 52475-MB0-910 52477-MC7-013 52485-MB0-305 52611-MB0-003 90109-KE8-003 90154-MB0-000 90157-MB0-000 90159-MB0-000 90163-MB0-000	CODE 1877042 1877059 1718345 2065951 1249721 1768357 1251131 1251156 1251198 1251198 1251198	TITLE TACHOMETER AIR CLEANER BATTERY BRAKE CALIPEF BRAKE MASTEF BRAKE PANEL BRAKE PEDAL CABLES CANISTER (AC) CLUTCH MASTE CONTROL LEVE CYLINDER ELECTRIC PART FENDER, RR FINAL DRIVEN OF FRAME FUEL TANK FUEL VALVE MANDLEBAR HEADLIGHT HORN MUFFLER RADIATOR SEAT SHICK ABSORI SHOCK ABSORI	PA FR FR FR FR CYLINDER FR TS GEAR BER	AGE GRI 56 E2 97 F10 95 F9 76 212 61 E4 80 F2 102 G1 59 E3 132 H4 64 E6 59 E3 61 E4 64 E6 59 E3 61 E4 64 E6 59 E3 61 E4 84 F4 123 G11 87 F5 86 E7 54 E1 60 F12 00 F12 00 F7 102 G1 100 F7 102 G1 100 F7 100 F7 102 G1	я. я.
	<pre>26 NUT, AXLE, 10MM</pre>		5 5 5 5 5 5 5 5 5 5 5		   	  	2 5 2 1 4 1	90163-MB0-000 90304-GA6-003 91254-MA1-731 91257-MC7-003 91262-MB2-005 91301-469-003 91305-323-000	1251198 1023969 1089572 1218536 1425289 0874768 0258012	SHOCK ABSORI SHOCK ABSORI SIDE COVER SPARK UNIT SPEEDOMETER STAND STEERING STEI STEIP STRIPE SWINGARM SWITCHES TAILLIGHT TOOLS TOP BRIDGE	BER BER, FR	110 G5 71 E9 92 F8 112 G6 56 E2 106 G3 68 E8 104 G2 128 H2 108 G4 59 E3 116 G8 126 H1 66 E7	
												82 F3	
		L					(g- AM	MERICAN HONDA MOTOR C	O, LTD. 1993 111				
@ AMERICAN HONDA MOTOR CO., LTD. 1993 111										GRID	G5		~~~

110 # AMERICAN HONDA MOTOR CO., LTD. 1993

VF7005'84 ENGINE NO.; RC22E-2000008 TO 2005978 VF700S'84 FRAME ND.; RC220-EM000007 TD EM005012 VF7005'84 ENGINE NO.; RC22E-2002575 TO 2006097 VF7005'84 FRAME ND.; RC221-EM000006 TD EM001081

VF700S'85 ENGINE NO.; RC22E-2100001 TO 2103668 VF700S'85 FRAME NO.; RC220-FM100001 TD FM102800 VF700S'85 ENGINE ND.; RC22E-2100001 TD 2103285 VF700S'85 FRAME NO.; RC221-FM100001 TO FM100863 G5

REAR FENDER • SPAR	K UI	VIT						4 = VF7 5 = VF7			7000
						15 17 17 15		0-4	BLOCK NO. F		3
	- 0					EOOK 3		Ref. No.	DESCRIPTION	-	4
	A		J.	6	Ø		13	1	HEX. SOCKET, 8X50		•
	X				_	n to		1	SOCKET BOLT, 8MM		•
			20		3	€~° V			HEX., 6X16		•
C Pask		;	a /	ALL STORE	9	ĺ			HEX., 6X16		•
May 7 X	9			1 8	3	9					
				"	Å	The second second second second second second second second second second second second second second second se			, TAPPING, 4X12 FLANGE, 6X10		
AND CHART				8/		14			FLANGE, 6X10		
					<b>1</b> 0-	-20 16			FLANGE, 8X25		
Ŭ				<u> </u>				1	FLANGE, 8x25		
							F14MB0E26	1	FLANGE, 8x25		
4 = VF700S'84 5 = VF700S'85	VF700S	AREA			QTY						· -
	88 45	C	1	AME							
ef. BLOCK NO. F-26 0. DESCRIPTION	4 5 4 5	DE	FROM	TO	R E Q	PART NUMBER	HONDA CODE				
SPARK UNIT	4				1	30400-MB1-871	1724020				
SPARK UNIT	45	Í			1	30410-MB1-871	1724046				
RELAY COMP., TURN SIGNAL											
(TATEISHI)				******	1	38301-MF8-771	1591429				
4 SUSPENSION, TURN SIGNAL RELAY 5 FENDER A, RR						38306-KJ6-740	1514900				
SPACER, RR. FENDER				19 10 10 10 10 10 10 10 10 10 10 10 10 10		80100-MB0-000	1250265				
FENDER B, RR.					2	80101-MB0-000	1250281				
B HOLDER, IGNITOR	4 5					80105-MB0-951	1877158				
PLATE, RR. FENDER	4 5					80106-MB0-700	1310382				
	-					80110-MB0-000	1250349				
CLAMP, CARLE					1	80110-147-000	0465351				
					. 4						
1 GRIP, R. SIDE	45					84110-MB0-890	3595998				
1 GRIP, R. SIDE GRIP, R. SIDE	45 45				1	84110-MB0-950	1782549				
2 GRIP, L. SIDE	45 45 45				1	84110-MB0-950 84120-MB0-890	1782549 3600178				
1 GRIP, R. SIDE GRIP, R. SIDE 2 GRIP, L. SIDE	4 5 4 5 4 5 4 5				1 1 1	84110-MB0-950	1782549				

DS'84 DS'85	V F 7	V F	A							CONTE	NTS
	0 0 5	7 0 0 S	R E A C	FR	AME	Q T Y			TITLE TACHOME AIR CLEAN BATTERY	NER	PAGE GRID 56 E2 97 F10 95 F9
BLOCK NO. F-26 DESCRIPTION	8 4 4	8 5 5	B		NUMBER	R E Q	PART NUMBER	HONDA CODE	BRAKE MA	Liper, Fr. Ster, Fr. Nel, Rr.	76 E12 61 E4 80 F2
HEX. SOCKET, 8X50			F			2			BRAKE PE		102 G1 59 E3
, 6MM		5	ļ			2	90187-MB0-000 90506-634-000	1251230	CANISTER	I (AC) MASTER CYLIN	132 H4 DER 64 E6
OCKET BOLT, 8MM		5				2	91456-MB0-000	0954016	CONTROL		59 E3 61 E4
EX., 6X16		5				2	92000-06016-0H	1263870	ELECTRIC FENDER		117 G8 70 E9
EX., 6X16		5				2	92100-06016-0H	0623801	FENDER, I	R. VEN GEAR	112 G6 84 F4
TAPPING, 4x12		5					•	2234896	FRAME FUEL TAN		123 G11
LANGE, 6X10		5					93903-14320	1251800	FUEL VAL	VE	87 F5 87 F5
LANGE, 6x10		-				2	95700-06010-08	034/952	HANDLEB		54 E1
		5				2	95701-06010-08	2204709	HORN		68 E8 100 F12
LANGE, 8X25		5				2	95700-08025-08	0371997	RADIATOR	<b>l</b> 	120 G10 90 F7
LANGE, 8X25						2	95700-08025-18 95701-08025-08	1251909 2563252	SHIFT PED		102 G1 110 G5
						© AJ	MERICAN HONDA MOTOR C	O, LTD. 1993 113	SPEEDOM STAND STEERING STEP STRIPE SWITCHES TAILLIGHT TOOLS TOP BRID TURN SIG WHEEL RI WHEEL RI	FR	112 G6 56 E2 106 G3 68 E8 104 G2 128 H2 108 G4 59 E3 116 G8 126 H1 66 E7 114 G7 78 F1 78 F1 82 F3
									GRID	(	à6

VF7005'84 ENGINE ND.; RC22E-2000008 TD 2005978 VF7005'84 FRAME ND.; RC22D-EMC00007 TD EM005012 VF7005'84 ENGINE ND.; RC22E-2002575 TD 2006097 VF7005'84 FRAME ND.; RC221-EM000006 TD EM001081 VF700S'85 ENGINE NO.; RC22E-2100001 TO 2103668 VF700S'85 FRAME NO.; RC220-FM100001 TO FM102800 VF700S'85 ENGINE NO.; RC22E-2100001 TO 2103285 VF700S'85 FRAME NO.; RC221-FM100001 TO FM100863

TURN SIGNAL								
				21 10	24 21-4			E14MDDE27
4 = VF700S'84 5 = VF700S'85	VF700S	VF700S	A R E A			QTY		
Ref. BLOCK NO. F-27		85	COD	SERIAL I		RE		HONDA
No. DESCRIPTION	4	5	E	FROM	TO	Q	PART NUMBER	CODE
1 TURN SIGNAL ASSY.	4	5			ينه چو مو وا او وا	1	33400-MB0-406	4061347
TURN SIGNAL ASSY., R. FR.	4	5				1	33400-MB0-950	1781749
2 BASE, TURN SIGNAL	4	5				4	33401-MF8-003	1646496
3 LENS, TURN SIGNAL	4	5	Į			4	33402-MB1-003	1260397
4 REFLECTOR, TURN SIGNAL	4	5				4	33403-MB1-671	1260405
5 SOCKET COMP., TURN SIGNAL	4	5				1	33405-MB1-405	3941408
WIRE COMP., R. TURN SIGNAL	4	5				1	33405-MB1-671	12604 13
6 GASKET, LENS	4	5			*****	4	33407-MB1-003	1260421
7 HOLDER	4	5			يتناجى الدرية الوحا الو	4	33408-MB1-003	1260439
8 TURN SIGNAL ASSY.	4	5				1	33400-MB0-406	406 1347
TURN SIGNAL ASSY., L. FR.	4	5				1	33450-MB0-950	1781756
9 SOCKET COMP., TURN SIGNAL	4	5				1	33405-MB1-405	3941408
WIRE COMP., L. TURN SIGNAL	4	5				1	33455-MB1-671	1260454
10 STAY, FR. TURN SIGNAL	4	5				2	33490-MB1-700	1291376
11 STAY, FR. TURN SIGNAL	4	5				2	33490-ME5-000	1328434
12 TURN SIGNAL ASSY., R. FR	4	5		******		1	33400-MJ1-405	4118907
114 @ AMERICAN HONDA MOTOR CO., LTD. 1993								G7

VF700S'85 ENGINE NO.; RC22E-2100001 TO 2103668 VF700S'85 FRAME NO.; RC220-FM100001 TO FM102800 VF700S'85 ENGINE NO.; RC22E-2100001 TO 2103285 VF700S'85 FRAME NO.; RC221-FM100001 TO FM100863

VF7005'84 ENGINE ND.; RC22E-2000008 TO 2005978 VF7005'84 FRAME ND.; RC220-EM000007 TO EM005012

VF700S'84 ENGINE ND.; RC22E-2002575 TO 2006097 VF700S'84 FRAME ND.; RC221-EM000006 TD EM001081

BLOCK NO.         F-27         B         B         C         TTLE         PAGE B           No         DESCRIPTION         4         5         C         FRAME         R         HONDA         BARKE CALMER A 37 F1           No         DESCRIPTION         4         5         E         FROM         TO         C         PART NUMBER         CODE         BARKE CALMER ASSY., R. R.         BBARKE MASTER, FR         66 F2           12         TURN SIGNAL ASSY., R. RR.         4         5          1         33600-#J1-670         1693720         CABLES         59 E2           14         TURN SIGNAL ASSY., R. FR.         4         5          1         33605-#J1-000         1781764         COUTON LEVER         59 E2           14         TURN SIGNAL ASSY., R. FR.         4         5          1         33605-#J1-000         1781764         COUTON LEVER         59 E2           15         WIR COMP., L. TURN SIGNAL         4         5          1         33605-#J1-000         1734508         FRAME         FRAME         56 E4           16         BRAKET, R. R. TURN SIGNAL         4         5          1         33650-#B1-000         1781780	4 = VF7( 5 = VF7(		V F	V F	A						CONTEN	TS
Ref.         BLOCK NDJ         F2/2         4         5         C         SEMUL NUMBER         F2         HONDA         BBARE PARE FR         61         62           12         TURN SIGNAL ASSY., R. RR.         4         5         FROM         TO         G         PART NUMBER         CODE         BARE PARE, RR         B0 F2           12         TURN SIGNAL ASSY., R. RR.         4         5          1         33600-HJ1-670         1693720         CABLES         59         E2           14         TURN SIGNAL ASSY., R. RR.         4         5          1         33600-HJ1-670         1693738         FENDER FR         61         E4         CONTROL LEVER         61         E4         E4         FR         FRAUE         FRAUE         FR         FRAUE         FRAUE         FRAUE         FRAUE			0 S 8	0 S 8	A C	FR	AME	T Y			TACHOMETER AIR CLEANER BATTERY	PAGE GRID 56 E2 97 F10 95 F9 76 F12
Instruction       Image: Section       Image: S					D					HONDA	BRAKE MASTER, FR	61 E4
12       TURN SIGMAL ASSY, R. RR	No	DESCRIPTION	4	5	E	FROM	TO	<u>a</u>	PART NUMBER	CODE	BRAKE PEDAL	102 G1
13       TURE UMPL, K. TURN SIGNAL	12 TURN S	IGNAL ASSY., R. RR	4	5				1	33600-MJ1-670	1693720	CANISTER (AC)	132 H4
In TURN SIGNAL ASST. X. F.R	13 WIRE C	OMP., R. TURN SIGNAL	4	5				1	33605-MJ1-000	1781764		R 64 E6 59 E3
15 WIRE COMP., L. TURN SIGNAL	14 TURN S	IGNAL ASSY., R. FR	4	5				1	33400-MJ1-405	4118907		61 E4 117 G8
15 WIRE COMP., L. TURN SIGNAL	TURN S	GIGNAL ASSY., L. RR	4	5				1	33650-MJ1-670	1693738		70 E9
16 BRACKET, R. R. TURN SIGNAL	15 WIRE C	OMP., L. TURN SIGNAL	4	5				1	33655-MJ1-000	1734508	FINAL DRIVEN GEAR	84 F4
17       BRACKET, L. RR. TURN SIGNAL	16 BRACK	ET, R. RR. TURN SIGNAL	4	5	1			1	33670-MB0-950	1781772	FUEL TANK	87 F5
18 BULB, TURN SIGNAL (12V 23W)       4       5        2       34905-268-671       0145318       HORN       68 EE         19 BULB, TURN SIGNAL (12V23/8W)       4       5        2       34905-425-671       0824326       SEAT       90 F7         20 BOLT, SOCKET, 8x16       4       5        2       90115-463-000       0881151       SHIFC K ABSORBER       110 G2 G3         21 SCREW, SPECIAL, 6x8       4       5        4       90380-MB2-000       1425271       SIDE COVER       SHIFC K ABSORBER       110 G2 G3         22 SCREW, TAPPING, 4x12       4       5        8       93901-34320       0791277       SPEEDOMETER       56 E2         23 SCREW, TAPPING, 4x25       4       5        12       93901-34680       1216209       STAND       106 G2         24 NUT, FLANGE, 12MM       4       5        4       94050-12000       0671123       STEP       108 G2         10 GB        4       94050-12000       0671123       STEP       108 G2         11 GG         4       94050-12000       0671123       STEP       108 G2         12 NUT,	17 BRACK	ET, L. RR. TURN SIGNAL	4	5				1	33680-MB0-950	1781780	HANDLEBAR	66 E7
19 BULB, TURN SIGNAL (12V23/8W) (STANLEY)       4 5        2       34905-425-671       0824326       SEAT       90 F7         20 BDLT, SOCKET, 8x16       4 5        2       90115-463-000       0881151       SHOCK ABSORBER       110 G2         21 SCREW, SPECIAL, 6x8       4 5        4       90380-MB2-000       1425271       SHOCK ABSORBER       FR       71 E5         22 SCREW, TAPPING, 4x12       4 5        8       93901-34320       0791277       SPEEDOMETER       56 E2         23 SCREW, TAPPING, 4x25       4 5        12       93901-34680       1216209       STEP       104 G2         24 NUT, FLANGE, 12MM       4 5        4       94050-12000       0671123       STEP       104 G2         SWITCHES       59 E3        4       94050-12000       0671123       STEP       104 G2         WHEEL FR       78       66 E2        4       94050-12000       0671123       STEP       104 G2         WHEEL FR       78        4       94050-12000       0671123       STEP       104 G2         WHEEL FR       78         67	18 BULB,	TURN SIGNAL (12V 23W)	4	5				2	34905-268-671	0145318	HORN	68 E8
20 BOLT, SOCKET, 8x16       4 5        2       90115-463-000       0881151       SHIFT PEDAL       102 G         21 SCREW, SPECIAL, 6x8       4 5        2       90115-463-000       0881151       SHOCK ABSORBER FR       71 EE         22 SCREW, TAPPING, 4x12       4 5        8       93901-34320       0791277       SPEEDOMETER       56 EZ         23 SCREW, TAPPING, 4x25       4 5        12       93901-34680       1216209       STEERING STEM       68 EE         24 NUT, FLANGE, 12MM       4 5        4       94050-12000       0671123       STEP       104 G         SWINGARM       108 GE       59 EZ        4       94050-12000       0671123       STEP       126 HI         TOOLS       126 HI       59 EZ        66 EZ       59 EZ       59 EZ       59 EZ	19 BULB,	TURN SIGNAL (12V23/8W)		-	ľ						RADIATOR	120 G10
21 SCREW, SPECIAL, 6X8       4 5        4 90380-MB2-000       1425271       SHOCK ABSORBER FR       92 FE         22 SCREW, TAPPING, 4X12       4 5        8 93901-34320       0791277       SPECIOMETER       92 FE         23 SCREW, TAPPING, 4X25       4 5        12 93901-34680       1216209       STEPHING STEM       68 EE         24 NUT, FLANGE, 12MM       4 5        4 94050-12000       0671123       STEPHING STEM       68 EE         24 NUT, FLANGE, 12MM       4 5        4 94050-12000       0671123       STEPHING STEM       68 EE         24 NUT, FLANGE, 12MM       4 5        4 94050-12000       0671123       STEPHING STEM       68 EE         24 NUT, FLANGE, 12MM       4 5        4 94050-12000       0671123       STEPHING STEM       68 EE			1								SHIFT PEDAL	90 F7 102 G1
22 SCREW, TAPPING, 4X12       4 5        8       93901-34320       0791277       SPEEDOMETER       56 E2         23 SCREW, TAPPING, 4X25       4 5        12       93901-34680       1216209       STEEP       106 G2         24 NUT, FLANGE, 12MM       4 5        4       94050-12000       0671123       STEP       108 G2         SWINGARM       108 G2       SWINGARM       108 G2       SWINGARM       108 G2       SWINGARM       108 G2         VIMEL FR       5        4       94050-12000       0671123       STEP       128 H2         VIMEL FR       7       66 E2       TALLIGHT       116 G2       SWINGARM       108 G2         VIMEL FR       7       67 E1       7       67 E1       7       7       7         SWINGARM       108 G2        4       94050-12000       0671123       STRIPE       128 H2         SWINGARM       108 G2         4       94050-12000       0671123       STRIPE       59 E23         TOP BRIDGE       66 E7            SWINGARM2       114 G2 <t< td=""><td></td><td></td><td></td><td></td><td></td><td></td><td></td><td></td><td>1</td><td></td><td></td><td>110 G5 71 E9</td></t<>									1			110 G5 71 E9
23 SCREW, TAPPING, 4x25       4 5        12       93901-34680       1216209       STAND       106 GC         24 NUT, FLANGE, 12MM       4 5        4       94050-12000       0671123       STEP       108 GC         SWINGARM       108 GC       SWINGARM       108 GC       SWINGARM       108 GC       SWINGARM       108 GC         104 GC       SWINGARM       108 GC       SWINGARM       108 GC       SWINGARM       108 GC         105 GC       SWINGARM       108 GC       SWINGARM       108 GC       SWINGARM       108 GC         105 GC       SWINGARM       108 GC       SWINGARM       108 GC       SWINGARM       108 GC         106 GC       SWINGARM       108 GC       SWINGARM       108 GC       SWINGARM       108 GC         107 DEBIDGE       GC       SWINGARM       108 GC       126 HI       TOP BRIDGE       66 EC         108 GC       SWINGARM       108 GC       SWINGARM       108 GC       126 HI       SWINGARM       108 GC         109 GC       SWINGARM       SWINGARM       108 GC       126 HI       TOP BRIDGE       66 EC       126 HI       126 HI       126 HI       126 HI       126 HI       126 HI       126 HI </td <td></td> <td></td> <td>1</td> <td></td> <td></td> <td></td> <td></td> <td></td> <td></td> <td></td> <td></td> <td>92 F8 112 G6</td>			1									92 F8 112 G6
23 SUREN, TAPPING, 4X25								-				56 E2 106 G3
24 NUT, FLANGE, 12HH								1	1		STEERING STEM	68 E8
											Swingarm Switches Taillight Tools Top Bridge Turn Signal Wheel Fr Wheel Rr	108 G4 59 E3 116 G8 126 H1 66 E7 114 G7 78 F1 82 F3 117 G8

G7

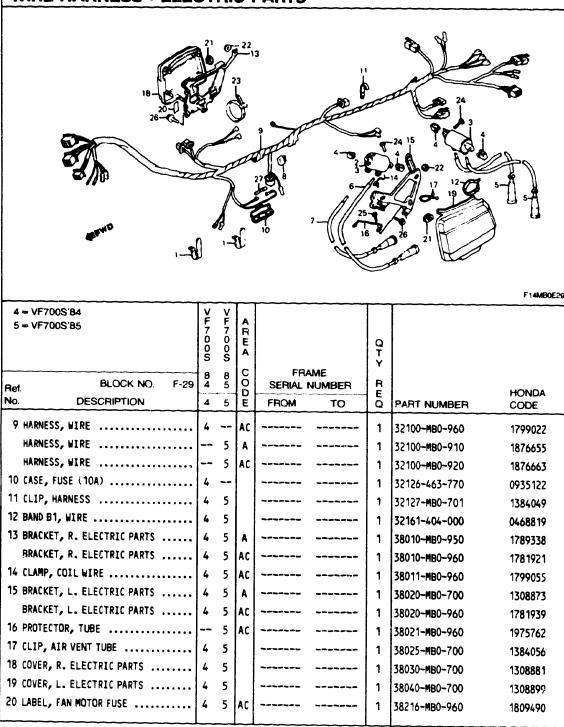
TAILLIGHT	WIRE HARNESS • ELECTRIC PARTS	CONTENTS
		TTLE         PAGE         GRID           TACHOMETER         56         E2           AIR CLEANER         97         F10           BATTERY         95         F9           BRAKE CALIPER, FR         76         E12           BRAKE MASTER, FR         61         E4           BRAKE PANEL RR         30         F2           BRAKE PANEL RR         102         G1           CALITCH MASTER CYLINDER         64         E6           CONTROL LEVER         59         E3           CYLINDER         61         E4           ELECTRIC PARTS         117         G8           FENDER, FR         70         E9           FENDER, FR         123         G11           FUEL VALVE         87         F5           FUEL VALVE         87         F5           FUEL VALVE         87         F5           FUEL VALVE         87
4 = VF700S'84       V       <	A = VF700S'84       V       V       V       A       P       <	SHOCK ABSORBER       110       G5         SHOCK ABSORBER, FR       71       E9         SIDE COVER       92       F8         SPARK UNIT       112       G6         SPEEDOMETER       56       E2         STAND       106       G3         STEERING STEM       68       E8         STEP       104       G2         STRIPE       128       H2         SWINGARM       108       G4         SWITCHES       59       E3         TAILLIGHT       116       G8         TOOLS       126       H1         TOP BRIDGE       66       E7         TURN SIGNAL       114       G7         WHEEL, FR       78       F1         WHEEL, RR       82       F3         WIRE HARNESS       117       G8
116         • AMERICAN HONDA MOTOR CO. LTD 1993         G8           VF700S'84 ENGINE ND.; RC22E-2000008 T0 2005978         VF700S'85 ENGINE ND.; RC22E-2100001 T0 2103668           VF700S'84 FRAME ND.; RC220-EM000007 T0 FM005012         VF700S'85 ERGINE ND.; RC220-EM100001 T0 FM103800	RECTIFIER ASSY., SILICON (SHINDENGEN)       4       5        1       31700-124-008       0692129         9 HARNESS, WIRE       4       -       A        1       32100-MB0-950       1781707         * AMERICAN HONDA MOTOR CO. LTD. 1993       117	

VF700S'84 FRAME ND.; RC220-EM000007 TD EM005012 VF700S'84 ENGINE ND.; RC22E-2002575 TD 2006097 VF7005'84 FRAME ND.; RC221-EM000006 TO EM001081 VF700S'85 FRAME NO.; RC220-FM100001 TO FM102800 VF700S'85 ENGINE NO.; RC22E-2100001 TO 2103285 VF7005'85 FRAME NO.; RC221-FM100001 TO FM100863

GRID

**G8** 

## **WIRE HARNESS • ELECTRIC PARTS**



4 = VF700S'84 CONTENTS 5 = VF700S'85 R 0 TITLE PAGE GRID Е 0 S TACHOMETER 56 E2 Ś AIR CLEANER 97 F10 Y BATTERY FRAME 95 F9 8 BRAKE CALIPER, FR. BLOCK NO. R 76 E12 F-29 0 SERIAL NUMBER 4 5 Ref. BRAKE MASTER, FR. HONDA 61 E4 No. DESCRIPTION BRAKE PANEL RR. 4 5 FROM ā 80 F2 F то PART NUMBER CODE BRAKE PEDAL 102 G1 CABLES 21 GROMMET, AIR CLEANER CASE ..... 59 E3 4 5 6 83551-300-000 0204990 CANISTER (AC) 132 H4 CLUTCH MASTER CYLINDER 64 E6 2 90201-415-000 0670729 CONTROL LEVER 59 E3 CYLINDER 61 E4 2 94050-06000 0471623 ELECTRIC PARTS 117 G8 23 STRAP, CABLE, 118MM (BLACK) ..... 4 ---FENDER, FR. 70 E9 1 90672-SA0-003 1170653 FENDER, RR 112 G6 FINAL DRIVEN GEAR 4 92000-06020-41 84 F4 0499582 FRAME 123 G11 BOLT, HEX., 6x20 ..... 4 5 4 92101-06020-41 FUEL TANK 2801207 87 F5 FUEL VALVE 87 F5 2 93893-06016-08 HANDLEBAR -----0717447 66 E7 HEADLIGHT 54 E1 26 BOLT, FLANGE, 6X10 ..... 4 5 4 95700-06010-08 0344952 HORN 68 E8 MUFFLER 100 F12 BOLT, FLANGE, 6x10 ..... 4 5 95701-06010-08 4 2204709 RADIATOR 120 G10 SEAT 90 F7 27 FUSE B (10A) ..... 4 ---2 98200-21000 0562793 SHIFT PEDAL 102 G1 SHOCK ABSORBER 110 G5 SHOCK ABSORBER FR 71 E9 SIDE COVER 92 F8 SPARK UNIT 112 G6 SPEEDOMETER 56 E2 STAND 106 G3 STEERING STEM 68 E8 STEP 104 G2 STRIPE 128 H2 SWINGARM 108 G4 SWITCHES 59 E3 TAILLIGHT 116 GE TOOLS 126 H1 TOP BRIDGE 66 E7 TURN SIGNAL 114 G7 WHEEL FR. 78 F1 WHEEL RR. 82 F3 WIRE HARNESS 117 G8

18 & AMERICAN HONDA MOTOR CO., LTD. 1993

VF700S'84 ENGINE ND.; RC22E-2000008 TD 2005578 VF700S'84 FRAME ND.; RC22O-EM000007 TD EM005012 VF700S'84 ENGINE ND.; RC22E-2002575 TD 2006097 VF700S'84 FRAME ND.; RC221-EM000006 TD EM001081

VF700S'85 ENGINE NO.; RC22E-2100001 TO 2103668 VF700S'85 FRAME NO.; RC220-FM100001 TO FM102800 VF700S'85 ENGINE NO.; RC22E-2100001 TO 2103285 VF700S'85 FRAME NO.; RC221-FM100001 TO FM100863 GB

RADIATOR									
"CAUTION OR WARNING LABELS MUS 4 = VF700S'84 5 = VF700S'85	V F 700S	V F 7 0 0 S	A R E A					F14MB0E30	
Ref. BLOCK NO. F-30 No. DESCRIPTION	8 4 4	8 5 5	C O D E		ME NUMBER TO	REQ	PART NUMBER	HONDA CODE	
1 SPRING, FUEL TUBE COVER	4	5					16715-MB1-000		
2 RADIATOR COMP.	4	5		******			19010-MB0-003	1260215 1245 <b>3</b> 31	
RADIATOR COMP. (TOYO)	4	5		من الله من الله عن الله الله			19010-MB0-702	1303668	
3 SHROUD COMP. (TOYO)	4	5	ĺ			1	19015-MB0-702	1515246	
SHROUD COMP. (ND)	4	5		******			19015-MB1-013	1804038	
4 FAN, COOLING (ND)	4	5		*******	به مروق بو من بو مر		19020-MB0-013	1724145	
5 MOTOR, FAN		5		******			19030-MB0-950	1789296	
6 GRILLE, RADIATOR	4	5				1	19032-MB0-950	1781483	
7 CAP COMP., RADIATOR (ND)	4	5		******		1	19045-MB0-013	1781491	
CAP COMP., RADIATOR (TOYO)	1	5				1	19045-MB0-702	1303684	
8 RUBBER, RADIATOR MOUNTING		5			******	z	19051-KA4-000	1042266	
9 COLLAR, RADIATOR MOUNTING	1	5				2	19052-MB0-000	1245398	
10 TANK, RESERVE		5				1	19101-MB0-890	3826252	
TANK, RESERVE		5				1	19101-MB0-950	1781525	
11 COVER, RESERVE TANK		5				1	19102-MB0-000	1245414	
12 COLLAR, RESERVE TANK SETTING		5				1	19103-MB0-000	1245422	
20 @ AMERICAN HONDA MOTOR CO., LTD. 1993	L		<u> </u>		• <del>•</del> • • • • • • • • • • • • • • • • •	L	L	G10	

VF700S'84	ENGINE NO.; RC22E-2000008 TO 2005978
VF700S'84	FRAME NO.; RC220-EM000007 TO EM005012
VF7005'84	ENGINE ND.; RC22E-2002575 TO 2006097
VF7005'84	FRAME NO.; RC221-EM000006 TO EM001081

VF700S'85 ENGINE NO.; RC22E-2100001 TD 2103668 VF700S'85 FRAME ND.; RC220-FM100001 TD FM102800 VF700S'85 ENGINE ND.; RC22E-2100001 TO 2103285 VF700S'85 FRAME NO.; RC221-FM100001 TD FM100863

4 = VF700S'84 5 = VF700S'85	V F 7	V F	A						CONTENTS
	ó	7 0 0	RE			Q			TTLE PAGE GR TACHOMETER 56 E2
	Š	S				T Y			AIR CLEANER 97 F10 BATTERY 95 F9
Ref. BLOCK NO. F-30		8 5	00		AME NUMBER	R			BRAKE CALIPER FR. 76 E12
No. DESCRIPTION	4	5	D E	FROM	то	E Q	PART NUMBER	HONDA	BRAKE MASTER FR. 61 E4 BRAKE PANEL RR. 80 F2 BRAKE PEDAL 102 G1
13 JOINT, TUBE	4	5				1	19103-463-000	0881904	CABLES 59 E3
14 CAP, RESERVE TANK	4	5			بنيه ويه الله ويه الله عنه الله	1	19104-MB0-700	1308071	CLUTCH MASTER CYLINDER 64 E6
15 TUBE, RESERVE TANK	4	5				1	19106-MB0-700	1314095	CYLINDER 61 E4
16 TUBE, OVERFLOW	4	5				1	19107-MB0-000	1245463	ELECTRIC PARTS 117 G8 FENDER FR 70 E9
17 HOSE, RADIATOR	4	5				1	19107-MB1-000	1252402	FENDER, RR. 112 G6 FINAL DRIVEN GEAR 84 F4
18 TUBE, LEVEL	4	5				1	19108-MB0-000	1245471	FRAME 123 G11 FUEL TANK 87 F5
19 COVER, R. RADIATOR	4	5		*******		1	19110-MB0-950	1781533	FUEL VALVE 87 F5 HANDLEBAR 66 E7
20 COVER, L. RADIATOR	4	5				1	19111-MB0-950	1781541	HEADLIGHT 54 E1 HORN 68 E8
21 RUBBER, RADIATOR MOUNTING	4	5		******		1	19113-MB0-000	1245539	MUFFLER 100 F12 RADIATOR 120 G10
22 COLLAR, RADIATOR MOUNTING	4	5		*******		1	19114-MB0-000	1245547	SEAT 90 F7 SHIFT PEDAL 102 G1
23 HOSE A, RADIATOR	4	5				1	19115-MB0-000	1245554	SHOCK ABSORBER 110 G5
24 COVER, RADIATOR HOSE	4	5				1	19117-MB0-700	1308121	SIDE COVER 92 F8
25 CLAMP, WATER HOSE	4	5		******		4	19503-MB1-870	1707991	SPARK UNIT 112 G6 SPEEDOMETER 56 E2
26 REFLECTOR, R. FR. REFLEX	4	5				1	33740-MB0-950	1781798	STAND 106 G3 STEERING STEM 68 E8
27 REFLECTOR, L. FR. REFLEX	4	5		****		1	33741-MB0-950	1781806	STEP 104 G2 STRIPE 128 H2
28 THERMOSWITCH ASSY.	4	5				1	37760-MB4-770	1550086	SWINGARM 108 G4 SWITCHES 59 E3
29 LABEL, RESERVE TANK	4	5				1	87507-371-671	0471227	TAILLIGHT 116 G8 TOOLS 126 H1
30 O-RING, 13.5x1.4	4	5				1	91307-PH7-660	2514651	TOP BRIDGE 66 E7 TURN SIGNAL 114 G7
O-RING, 12.5x1.4	4	5				1	91307-611-000	0347906	WHEEL FR 78 F1 WHEEL RR 82 F3
31 BOLT-FLANGE, 6x12	4	5				2	93493-06012-07	0823427	WIRE HARNESS
BOLT, FLANGE, 6X12	4	5				2	95700-06012	0346254	
BOLT, FLANGE, 6X12	4	5		******	*******	2	95700-06012-00	0487025	
BOLT, FLANGE, 6X12	4	5				2	95700-06012-10	1876044	
BOLT, FLANGE, 6X12	4	5		******	****	2	95701-06012-00	2105799	
BOLT, FLANGE, 6X12	4	5		*******		2	95800-06012	0622431	
BOLT, FLANGE, 6X12	4	5				2	95900-06012-02	1816727	
32 BOLT-WASHER, 6X25	4	5				1	93494-06025-08	0677294	
33 SCREW, WASHER, 4X8		5	A		FM 102757	3 3	93893-04008-08 93893-04008-08	0870857 0870857	
SCREW, 4MM	 	5 5	A AC	FM102758	*******	3 3	90101-MG9-003 90101-MG9-003	1531953 1531953	
34 SCREW-WASHER, 5X10	4	5		******		3	93893-05010-08	0648774	
35 SCREW-WASHER, 6X12	4	5		*******		2	93893-06012-07	1317007	

© AMERICAN HONDA MOTOR CO., LTD. 1993 121

G10

GRID

				25 33 30 30 30 30 30 30 30 30 30 30 30 30			
"CAUTION OR WARNING LABELS MUS 4 = VF700S'84 5 = VF700S'85	V F 7 0 S	V F 700S	A R E A	RED SEPAR		PPLICABLE"	F14MB0E30
ef. BLOCK NO. F-30 o. DESCRIPTION	8 4 4	8 5 5	m d O O	FR/ SERIAL I FROM	REQ	PART NUMBER	HONDA CODE
36       SCREW, TAPPING, 3X8         37       NUT, FLANGE, 6MM         38       WASHER, PLAIN, 6MM         39       CLIP, TUBE, C11         30       BOLT, FLANGE, 6X10         30       BOLT, FLANGE, 6X10         31       BOLT, FLANGE, 6X25         32       BOLT, FLANGE, 6X25         32       BOLT, FLANGE, 6X10         33       BOLT, FLANGE, 6X40         34       BOLT, FLANGE, 6X40	4444	5 5 5 5 5 5 5 5 5 5 5 5 5 5 5 5 5 5 5			2 2	93901-22180 94050-06000 94101-06700 95002-70000 95700-06010-07 95701-06010-07 95701-06025-07 95701-06025-07 96000-06010-07 96001-06010-07 96001-06040-00	0786772 0471623 0294231 0053595 0663930 2374734 0721076 2449122 1260959 2154664 0782870 2106037

FRAME									CONTENTS	
23 29 28 0 0 5 5 5 22 20 5 5 5 22 5 5 5 5 5 5 5	A de a de a	2 2 2 2						31 33 • •	TACHOMETER56AIR CLEANER97BATTERY98BRAKE CALIPER FR77BRAKE MASTER, FR61BRAKE PADAL102CABLES55CANISTER (AC)132CLUTCH MASTER CYLINDER61ELECTRIC PARTS117FENDER, RR112FINAL DRIVEN GEAR84FUEL TANK87FUEL TANK87HANDLEBAR66HEADLIGHT54HORN68MUFFLER102RADIATOR122	5 F9 6 E12 1 E42 9 E44 9 E45 9 E44 9 E45 9 E44 9 E45 9 E57 9 E45 8 E57 9 E45 8 E57 9 E57 8 E12 9 E57 9 E57 8 E12 9 E57 9 E
"CAUTION OR WARNING LABELS MUS	ST B			RED SEPAR	RATELY WH	IEN A	PPLICABLE"	F14MB0E31	SHIFT PEDAL 102 SHOCK ABSORBER 110	0 G5
4 = VF700S'84 5 = VF700S'85	VF700S	VF700S	AREA						SHOCK ABSORBER, FR 71 SIDE COVER 92 SPARK UNIT 112 SPEEDOMETER 56 STAND 100 STEERING STEM 66 STEEP 104	2 F8 2 G6 6 E2 5 G3 8 E8
ef. BLOCK NO. F-31 D. DESCRIPTION	8 4 4	8 5 5	C O D E	FRA SERIAL I FROM		R E Q	PART NUMBER	HONDA CODE	STRIPE 122 SWINGARM 10E SWINCHES 56 TAILLIGHT 116	3 H2 5 G4 9 E3
1 PLATE, HEAT GUARD	4	5			******	1	19125-MB0-701	1876598	TOOLS 126 TOP BRIDGE 66	6 E7
2 CLAMP, WATER HOSE	4	5				2	19503-MB1-870	1707991	TURN SIGNAL 114 WHEEL, FR. 78	8 F1
3 FRAME COMP. *NH1* (BLACK)	4		A			1	50100-MB0-951ZA	2295822	WHEEL, RR. 82 WIRE HARNESS 117	
FRAME COMP. *NH1* (BLACK)	4		AC	*******		1	50100-MB0-961ZA	2327153		
FRAME COMP. *NH1* (BLACK) FRAME COMP. *NH1*		5	A			1	50100-MB0-910ZA	1876937		
(BLACK)		5	AC			1	50100-MB0-920ZA	1876945		
4 GROMMET, BREATHER TUBE	4	5			******	1	50178-MB0-000	1248491		
5 COVER, FAIRING BRACKET	4	5			******	1	50184-MB0-700	1309137		
6 PLATE, FUEL TANK HEAT GUARD	4	5		*****		1	50189-MB0-700	1514348		
7 RUBBER A, MOUNTING	4	5				2	50201-MB0-000	1248533		
8 RUBBER B, MOUNTING	4	5				2	50202-MB0-000	1248541		
9 RUBBER C, MOUNTING	4	5			~~~~~~	8	50203-MB0-000	1248558		
RUBBER C, MOUNTING	4	5				8	50203-MB0-010	2956027		

VF700S'84 FRAME NO.; RC220-EM000007 TO EM005012 VF7005'84 ENGINE NO.; RC22E-2002575 TO 2006097 VF700S'84 FRAME NO.; RC221-EM000006 TO EM001081

VF700S'85 ENGINE ND.; RC22E-2100001 TO 2103668 VF700S'85 FRAME ND.; RC220-FM100001 TO FM102800 VF700S'85 ENGINE NO.; RC22E-2100001 TO 2103285 VF700S'85 FRAME NO.; RC221-FM100001 TO FM100863

FRAME								
23 29 28 10 5 5 5 22 30 30 30	2-0-0-0-0						2 2 2 12 2 12 2 13 3 2 14 2 14	
"CAUTION OR WARNING LABELS MUS 4 = VF700S'84 5 = VF700S'85	V F 700 S	V F 700S	A R E A	RED SEPA	RATELY WH		PPLICABLE''	F14MB0E31
Ref. BLOCK NO. F-31 No. DESCRIPTION	8 4 4	8 5 5	CODE		ME NUMBER TO	REO	PART NUMBER	HONDA CODE
10 RUBBER D, MOUNTING	4	5				<u>†                                    </u>		
11 SUB FRAME COMP. *NH1* (BLACK)	4		A			2	50206-MB0-000 50210-MB0-950ZA	1248566 1782101
SUB FRAME COMP. *NH1* (BLACK)	4		AC			1	50210-MB0-960ZA	1782119
SUB FRAME COMP. *NH1* (BLACK)		5	A			1	50210-MB0-910ZA	1876960
SUB FRAME COMP. *NH1* (BLACK)		5	A			1	50210-MB0-911ZA	2309797
SUB FRAME COMP. *NH1* (BLACK)		5	AC	****		1	50210-MB0-920ZA	1876978
SUB FRAME COMP. *NH1* (BLACK)		5	AC		4-94968	1	50210-MB0-921ZA	2490878
12 HOSE, LOWER WATER	4	5		******		1	50242-MB0-000	1248590
13 PLATE, L. ENGINE UPPER HANGER		5				1	50356-MB0-000	1248681
14 CLAMP, WIRE		5				1	50358-MB0-000	1248707
15 COLLAR A, ENGINE HANGER		5					50361-MB0-000	1248715
16 COLLAR B, ENGINE HANGER		5				1	50362-MB0-000	1248723
124 © AMERICAN HONDA MOTOR CO., LTD. 1993						L	L	G12

Image: Second Price         Image: Second Price	4 = VF700S'84 5 = VF700S'85	V F 7	V F 7	A			l			CONTENTS
17       COLLAR C, ENSTNE HANGER       4       5	Hei.	0 0 0 0 8 4	0 0 5 8 5	A COD	SERIAL	NUMBER	T Y R		HONDA	TACHOMETER         56         E2           AIR CLEANER         97         F10           BATTERY         95         F9           BRAKE CALIPER, FR.         76         E12           BRAKE MASTER, FR.         61         E4
III COLLAN, FRANKER, SAGE       3			5	E	FROM	TO		PART NUMBER	CODE	BRAKE PEDAL 102 G1
0 CH, JUNK JUNK JUNK JUNK JUNK JUNK JUNK JUNK			5			يوا هر واخر کا او ک	1	50363-MB0-000	1248731	CANISTER (AC) 132 H4
20       DBUT, FLAMEE, 8X60       4       5			5			******	2	50750-MB0-000	1249200	CONTROL LEVER 59 E3
21       BULT, SUCKET, 10225       4       5         22       BULT, SUCKET, 10225       4       5         23       BULT, FLANGE, 10X45       4       5         23       BULT, FLANGE, 10X45       4       5         24       BULT, SUCKET, 10X25       4       5         23       BULT, FLANGE, 10X45       4       5         24       BULT, SUCKET, 10X36       4       5         25       BULT, SUCKET, 10X30       4       5         26       BULT, SUCKET, 10X30       4       5         26       BULT, SUCKET, 10X30       4       5         27       MARRER, SKALING, MM       4       5         27       MARRER, SKALING, MM       4       5         27       MARRER, SKALING, MM       4       5         28       MARRER, SKALING, MM       4       5         27       MARRER, SKALING, MM       4       5         28       MARRER, SKALING, MM       4       5         29       SOBCRER, THET, 1X5       5       5         20       SCREW, RUFT, 1X5       4       5         29       SOBCRU, RUFT, 1X5       4       5         20	19 LABEL, BATTERY CAUTION	4	5				1	87506-MB0-670	1250653	CYLINDER
21       90101-#B0-000       1250836       FMARE 22       90102-#B0-000       1250836         22       801.7, FLANEE, 10X35       4       5			5				2	90017-369-690	1420637	
22       90102-HB0-000       1250844       FUEL TAME.       # FF         23       BOLT, FLANGE, 10X245       4       5        1       90104-HB0-000       1250845       HULL TAME.       # FF         24       BOLT, FLANGE, 10X20       4       5        1       90104-HB0-000       1250845       HULL TAME.       # FF       HULL TAME.       # FF         25       BOLT, FLANGE, 10X20       4       5        2       9012-HB0-000       1251085       HULL TAME.       # FF       HULL TAME.	21 BOLT, SOCKET, 10X25	4	5			******	1	90101-MB0-000	1250836	FINAL DRIVEN GEAR 84 F4
24 80 LT, FLANGE, 10X220       4 5        1 9010-HBC-000       1250885       HANDLEBAR       66 ET         24 80 LT, FLANGE, 10X20       4 5        1 90110-HBC-000       12510968       HEXCHARGE       66 ET         25 80 LT, 50CK       90152-HBC-000       1251107       BEAT       90 ET       9010-HBC-000       1251107       BEAT       90 ET         26 NUT, FLANGE, BM       4 5        2 90122-HBC-000       1251107       SHET FPEDAL       90 ET         27 MASHER, SEALING, GMM       4 5        2 9052-HBC-000       1251170       SHET FPEDAL       90 ET         28 MASHER, FIGURE HANGER       4 5        2 90502-HBC-000       1251370       SHET FPEDAL       90 ET         28 SCREW, RIVET, 1.5X5        2 99502-HBC-000       1251370       SHERW KINT       15 ES         29 SCREW, RIVET, 1.5X5        2 99502-HBC-000       1251370       SHERW KINT       15 ES         20 SCREW, ARIVET, 1.5X5        2 99502-HBC-000       1251370       SHERW KINT       15 ES         30 SCREW-MASHER, SY12       4 5        2 99502-HBC-000       043867       STEPE HING STEM       5 ES         22 NUT, FLANGE, RY16       4	22 BOLT, FLANGE, 10x65	4	5			الله التاريخ بين الله الله الله ال	2	90102-MB0-000	1250844	FUEL TANK
44       45	23 BOLT, FLANGE, 10X345	4	5				1	90104-MB0-000	1250885	HANDLEBAR 66 E7
2 BOLT, FLANEE, BMM       4 5        2 9012-MB0-000       1251107       BADATOR       120 G10         2 MASHER, SEALING, GMM       4 5        1 9041-028-010       00148400       BSTEM HANGER       00 FT         28 MASHER, SEALING, GMM       4 5        1 9041-028-010       0014400       BSTEM HANGER       00 FT         28 MASHER, ENGINE HANGER       4 5        1 90541-020-000       1251370       SPECOLIFER       90 FE         29 SCREW, RIVET, 1.5X5       4 5        2 93803-05012-07       0692665       STEEM ASSER       BE       SPECOLIFER       56 E2         30 SCREW-MASHER, SX12       4 5        2 93803-05012-07       0692665       STEEM SE E8       STEEM SE E8 <t< td=""><td>24 BOLT, FLANGE, 10x220</td><td>4</td><td>5</td><td></td><td></td><td></td><td>1</td><td>90110-MB0-000</td><td>1250968</td><td>HORN</td></t<>	24 BOLT, FLANGE, 10x220	4	5				1	90110-MB0-000	1250968	HORN
05 NUT, FLANGE, 6M1       4 5        2       90208-425-870       0758375       SHIFT PEDAL       102 G1         27 MASHER, SEALING, 6M1       4 5        1       90441-028-010       0014480       SHIFT PEDAL       102 G1         28 MASHER, FORKIME HANGER       4 5        2       90502-MB0-000       1251370       SHIFT PEDAL       126 G2         29 SCREW, RIVET, 1.5X5       4 5        2       92893-05012-07       0692665       STEREM STEM       168 G4         30 SCREW-WASHER, 5X12       4 5        2       92893-05012-07       0692665       STEREM STEM       168 G4         31 NUT, FLANGE, 10M1       4 5        2       92893-05012-07       0692665       STEREM STEM       168 G4         32 NUT, FLANGE, 10M1       4 5        2       95700-08016-07       1251891       TOULGAND       168 G4         33 BOLT, FLANGE, 8x16       4 5        1       96001-06010-07       1251891       TOULGAND       1704 S2       STERE       128 H2       TOUS SEGAND       128 H7       TOUS SEGAND       128 H7       TOUS SEGAND       128 H7       TOUS SEGAND       128 H7       TOUS SEGAND       126 H7       128 H7	25 BOLT, SOCKET, 10x30	4	5				2	90152-MB0-000	1251107	RADIATOR 120 G10
L. MARRAY, SERLING, JUNT,	26 NUT, FLANGE, 8MM	4	5			******	Z	90208-425-870	0758375	SEAT 90 F7
28       MASHER, ENGINE HANGER       4       5        2       90502-MB0-000       1251370       SPARL UNIT       12 GB         29       SCREW, RIVET, 1.5X5       4       5        4       90841-001-000       0172866       SFPERCULETER       56 E2         30       SCREW, RIVET, 1.5X5       4       5        2       93893-05012-07       0692645       STEEPING STEM       66 E3         31       NUT, FLANGE, 10MM       4       5        2       94050-10000       0483867       STEEPING STEM       66 E3         32       SUTJ, FLANGE, 10MM       4       5        2       94050-10080       0623405       TAUGHT       16 G3         33       BOLT, FLANGE, 8X16       4       5        2       95701-08016-07       1251891       TOOLS       128 H1         BOLT, FLANGE, 6X10       4       5        1       96001-06010-07       1250959       TURN SIGNAL       14 G7         BOLT, FLANGE, 6X10       4       5        1       96001-06010-07       2154664       WHEE, FR       78 E7         BOLT, FLANGE, 6X10       4       5        1	27 WASHER, SEALING, 6MM	4	5				1	90441-028-010	0014480	
29 SCREW, RIVET, 1.5X5       4 5        4 90841-001-000       0172866       STAND       56 E2         30 SCREW-WASHER, 5X12       4 5        2 93893-05012-07       0692665       STAND       16 G3         31 NUT, FLANGE, 10MM       4 5        2 94050-1000       0.483867       STEP       18 G2         32 NUT, FLANGE, 10MM       4 5        2 94050-10080       0623405       STEP       18 G2         33 BOLT, FLANGE, 8X16       4 5        2 95701-08016-07       1251891       TOOLS       126         34 BDLT, FLANGE, 6X10       4 5        1 95001-06010-07       1260959       WIRE HARNESS       117 G8         BDLT, FLANGE, 6X10       4 5        1 96001-06010-07       2154664       WIRE HARNESS       117 G8	28 WASHER, ENGINE HANGER	4	5			*******	2	90502-MB0-000	1251370	SIDE COVER 92 F8
30 SCREW-WASHER, \$X12       4       5        2       93893-05012-07       0692665       STEERING STEM       66 E2         31 NUT, FLANGE, 10MM       4       5        2       94050-10000       0483867       STEPE       104 E2         32 NUT, FLANGE, 10MM       4       5        2       94050-10000       0483867       STEPE       104 E2         33 B0LT, FLANGE, 8X16       4       5        2       94050-10000       0623405       STEPE       STEPE       102         34 B0LT, FLANGE, 8X16       4       5        2       95700-08016-07       1251891       TOCLS       126         35 B0LT, FLANGE, 6X10       4       5        1       96000-06010-07       1260959       WHE HARNESS       117       G8         B0LT, FLANGE, 6X10       4       5        1       96001-06010-07       2154664       WHE HARNESS       117       G8         WHE HARNE, 6X10       4       5        1       96001-06010-07       2154664       WHE HARNESS       117       G8         WHE HARNES       4       5        1       96001-06010-07       11983	29 SCREW, RIVET, 1.5X5	4	5				4	90841-001-000	0172866	SPEEDOMETER
31 NUT, FLANGE, 10MM       4       5        4       94050-10000       0483867         32 NUT, FLANGE, 10MM       4       5        2       94050-10080       0623405         33 BOLT, FLANGE, 8X16       4       5        2       95700-08016-07       1251891       TOLE       11         BOLT, FLANGE, 8X16       4       5        2       95701-08016-07       2724003       TURN SIGSEL       116       66       E7         34 BOLT, FLANGE, 6X10       4       5        1       96000-06010-07       1260959       TURN SIGSEL       176       27         BOLT, FLANGE, 6X10       4       5        1       96001-06010-07       2154664       TURN SIGSEL       117       68         WHEEL FR       78        1       96001-06010-07       2154664       TURN SIGSEL       117       68         WHEEL FR       78        1       96001-06010-07       2154664       TURN SIGSEL       117       68         WHEEL FR        1       96001-06010-07       2154664       TURN SIGSEL       117       68         WHEEL FR <td>30 SCREW-WASHER, 5X12</td> <td>4</td> <td>5</td> <td></td> <td></td> <td></td> <td>2</td> <td>93893-05012-07</td> <td>0692665</td> <td>STEERING STEM 68 E8</td>	30 SCREW-WASHER, 5X12	4	5				2	93893-05012-07	0692665	STEERING STEM 68 E8
32 NUT, FLANGE, 10MM       4       5        2       94050-10080       0623405         33 BOLT, FLANGE, 8X16       4       5        2       95700-08016-07       1251891         BOLT, FLANGE, 8X16       4       5        2       95701-08016-07       2724003       TALLGHT       116       G8         34 BOLT, FLANGE, 6X10       4       5        1       96000-06010-07       1250959       TOLAS SIGNAL       114       G7         BOLT, FLANGE, 6X10       4       5        1       96001-06010-07       2154664       WHEE, FR.       78       F1         BOLT, FLANGE, 6X10       4       5        1       96001-06010-07       2154664       WHEE, FR.       78       F1         WHEE, FR.        1       96001-06010-07       2154664       WHEE, FR.       78       F1         WHEE, FR.        1       96001-06010-07       2154664       WHEE, FR.       78       F1         WHEE, FR.         1       96001-06010-07       2154664       WHEE, FR.       78       F1         WHEE, FR.         1	31 NUT, FLANGE, 10MM	4	5				4	94050-10000	0483867	STRIPE 128 H2
33 BOLT, FLANGE, 8X16       4 5        2       95700-08016-07       1251891       TOOLS       126 H1         BOLT, FLANGE, 8X16       4 5        2       95701-08016-07       2724003       TOURS       66 E7         34 BOLT, FLANGE, 6X10       4 5        1       96000-06010-07       1260959       TURN SIGNAL       78 F1         BOLT, FLANGE, 6X10       4 5        1       96001-06010-07       2154664       WHEEL FR       78 F1         WHEEL FR       4 5        1       96001-06010-07       2154664       WHEEL FR       78 F1         WHEEL FR        1       96001-06010-07       2154664       HIT GB       117 G8         WHEEL FR        1       96001-06010-07       2154664       HIT GB       114 G7         WHEEL FR         1       96001-06010-07       2154664       HIT GB       114 G7         WHEEL FR          1       96001-06010-07       2154664       HIT GB         WHEEL FR           1       114 G7       114 G7         WHEEL FR	32 NUT, FLANGE, 10MM	4	5				2	94050-10080		SWITCHES 59 E3
BOLT, FLANGE, 8X16       4       5        2       95701-08016-07       2724003       TUPR NGIONAL       114       G7         34       BOLT, FLANGE, 6X10       4       5        1       96001-06010-07       1260959       TUPR NGIONAL       114       G7         BOLT, FLANGE, 6X10       4       5        1       96001-06010-07       2154664       WHEEL FR       78       F1         WHEEL FR        1       96001-06010-07       2154664       WHEEL FR       78       F1         WHEEL FR        1       96001-06010-07       2154664       WHEEL FR       78       F1         WHEEL FR        1       96001-06010-07       2154664       HARNESS       117       G8         WHEEL FR         1        1       96001-06010-07       2154664       HARNESS       117       G8         WHEEL FR           1        1	33 BOLT, FLANGE, 8X16	4	5				2	95700-08016-07		
34 BOLT, FLANGE, 6X10       4 5        1       96000-06010-07       1260959       WHEEL FR       82 5         BOLT, FLANGE, 6X10       4 5        1       96001-06010-07       2154664       WHEEL FR       82 5         Image: State of the sta	BOLT, FLANGE, 8X16	4	5				2			TOP BRIDGE 66 E7
BOLT, FLANGE, 6X10       4       5        1       96001-06010-07       2154664       WIRE HARINESS       117 GB           1       96001-06010-07       2154664        117 GB   .	34 BOLT, FLANGE, 6X10	4	5	1			1	1		WHEEL, FR 78 F1
© AMERICAN HONDA MOTOR CO., LTD. 1993 125	-		5			*******	1			
							¢ Ak	MERICAN HONDA MOTOR C	XO, LTD. 1993 125	

VF700S'84 ENGINE ND.; RC22E-2000008 TO 2005978 VF700S'84 FRAME ND.; RC220-EM000007 TO EM005012 VF700S'84 ENGINE ND.; RC22E-2002575 TO 2006097 VF700S'84 FRAME ND.; RC221-EM000006 TO EM001081

VF700S'85 ENGINE NO.; RC22E-2100001 TO 2103668 VF700S'85 FRAME NO.; RC220-FM100001 TO FM102800 VF700S'85 ENGINE ND.; RC22E-2100001 TO 2103285 VF700S'85 FRAME NO.; RC221-FM100001 TO FM100863

.

TOOLS			4 = VF700S'84	V V F F A		
			of. BLOCK NO. F-32	7 7 R 0 0 E 0 0 A S S 8 8 C 4 5 D 4 5 E 4 5	FRAME SERIAL NUMBER	Q T Y P R E PART NUMBER 1 99006-12000 1 99006-22000 026822
		F14MB0E32				
4 = VF700S'84 5 = VF700S'85 V V F F A 7 7 0 0 E 0 0 S S A 8 8 C 4 5 O SER No. DESCRIPTION 4 5 E FRC	G T Y FRAME RIAL NUMBER E IOM TO Q PART NUMBER	HONDA				
1 TOOL SET       4       5         2 BAG, TOOL       4       5         BAG, TOOL, 200MM       4       5         3 GAUGE, FEELER, 0.7       4       5         4 WRENCH, PLUG       4       5         5 WRENCH, HEX., 5MM       4       5         6 WRENCH, HEX., 5MM       4       5         7 WRENCH, HEX., 5MM       4       5         8 WRENCH, HEX., 5MM       4       5         9 SPANNER, BMM       4       5         10 SPANNER, 10X12       4       5         11 SPANNER, 10X12       4       5         12 PLIERS, 135       4       5         13 DRIVER 1, PLUS SCREW (ND.2)       4       5         14 DRIVER 3, MINUS SCREW (ND.2)       4       5         15 GRIP       4       5	1       89010-MB0-670          1       89101-300-010          1       99008-02000          1       89103-371-000          1       89216-MB0-000          1       89221-MB0-000          1       89221-429-000          1       89222-371-000          1       89227-461-000          1       99001-08000          1       99001-10120          1       99001-10120          1       99001-14170          1       99003-10000          1       99003-50000	1782580 0192369 0268185 0443663 1260751 1250778 0786046 0408724 0918813 0342766 0187559 0187559 0187567 0669252 0052423 0052449 0052464				
26 & AMERICAN HONDA MOTOR CO. LTD 1993 VF700S'84 ENGINE NO.; RC22E-2000008 TO 2005978	VF700S'85 ENGINE NO.; RC22E-2100001 TO 2	H1				é AMERICAN HONDA MOTOR CO., LTD. 1993

	TITLE PAGE GRID
	TACHOMETER 56 E2
	AIR CLEANER
	BATTERY 95 F9
	BRAKE CALIPER, FR
HONDA	BRAKE MASTER, FR. 61 E4
	BRAKE PANEL RR. 80 F2
CODE	BRAKE PEDAL 102 G1
0270496	
0210470	CANISTER (AC) 132 H4
02/0222	CLUTCH MASTER CYLINDER 64 E6
0268227	CONTROL LEVER 59 E3
	CYLINDER 61 E4
	ELECTRIC PARTS 117 GB
1	FENDER, FR. 70 E9
	FENDER, RR. 112 G6
	FINAL DRIVEN GEAR 84 F4
	FRAME
	FUEL TANK
	FUEL VALVE 87 F5
	HANDLEBAR 66 E7
	HEADLIGHT
	HORN
	MUFFLER 100 F12
	RADIATOR 120 G10
	SEAT 90 F7
	SHIFT PEDAL 102 G1
	SHOCK ABSORBER 110 G5
	SHOCK ABSORBER, FR 71 E9
	SIDE COVER
	SPARK UNIT
	SPEEDOMETER 56 E2
	STAND 106 G3
	STEERING STEM
	STEP 104 G2
	STRIPE
	SW/ GARM
·	SWITCHES
	TAILLIGHT 116 G8
	TOOLS 126 H1
	TOP BRIDGE 66 E7
	TURN SIGNAL
	WHEEL FR 78 F1
	WHEEL RR
	WIRE HARNESS
1	
	1
	1
	1
	4
	1
LTD. 1993 127	
LTD. 1993 127	

CONTENTS

GRID **H1** 

VF700S'84 FRAME ND.; RC220-EM000007 TO EM005012 VF700S'84 ENGINE ND.; RC22E-2002575 TO 2006097 VF700S'84 FRAME ND.; RC221-EM000006 TO EM001081 VF700S'85 ENGINE ND.; RC22E-2100001 TO 2103668 VF700S'85 FRAME ND.; RC22O-FM100001 TO FM102800 VF700S'85 ENGINE ND.; RC22E-2100001 TO 2103285 VF700S'85 FRAME ND.; RC221-FM100001 TO FM100863

	Color chart for stri	pe (*84)	
		Position	
1 -		Position	
Түре	Main color	A	
Type TYPE 1	Black/Pleiades		
		Α	
TYPE 1	Black/Pleiades silver metallic Black/Canopus	A Candy red	

STRIPE												CONT	ENTS	
		С	olo	) 7 (	ch	art for s	stripe (	'85	5)			TTTLE TACHOMETER AIR CLEANER BATTERY BRAKE CALIPER, FR	56 97 95	<b>GRID</b> 5 E2 7 F10 5 F9 5 E12
	Turn								Position			BRAKE MASTER, FR. BRAKE PANEL, RR.	61 80 102 59	E4 F2 G1 E3
	Туре			a)	n	color			Α			CLUTCH MASTER CYI CONTROL LEVER CYLINDER ELECTRIC PARTS FENDER, FR	INDER 64 59 61 117	E6 E3 E4
	TYPE 1			_		-1		C	andy red			FENDER, RR. FINAL DRIVEN GEAR FRAME FUEL TANK	112 84 123 87	2 G6 4 F4 3 G11 7 F5
	TYPE 2			C		ck		C	andy blue			FUEL VALVE HANDLEBAR HEADLIGHT HORN MUFFLER	66 54 68 100	5 E7 4 E1 3 E8 0 F12
										F14MB0E3	3 C	RADIATOR SEAT SHIFT PEDAL SHOCK ABSORBER SHOCK ABSORBER, F	120 90 102	) G10 ) F7 2 G1 ) G5
4 = VF700S'84 5 = VF700S'85				7 0 0 5	A R E A C	FRA	45	Q T Y				SIDE COVER SPARK UNIT SPEEDOMETER STAND STEERING STEM	92 112 56 106 68	2 F8 2 G6 5 E2 5 G3 8 E8 4 G2
lef. Io. E	BLOCK NO. DESCRIPTION	F-33		5		SERIAL N		R E Q	PART NUMBER	HONDA CODE		STRIPE SWINGARM SWITCHES TAILLIGHT		3 G4 9 E3
1 STRIPE, R. F *TYPE1* .	UEL TANK (A.M.)	•••••	4 -					1	17508-MB0-950ZA	1781319		Tools Top Bridge Turn Signal Wheel, Fr		5 E7 4 G7
*TYPE2* .	UEL TANK (A.M.)	•••••	4 -					1	17508-MB0-950ZB	1781327		WHEEL, RR. WIRE HARNESS	82	2 F3
*TYPE1* .	UEL TANK (A.M.)	•••••	<b></b>	5		848555		1	17508-MB0-910ZA	1876556				
*TYPE2* .	UEL TANK (A.M.) UEL TANK (A.M.)	•••••		5				1	17508-MB0-9102B	1876564				
*TYPE1* .	UEL TANK (A.M.)	•••••	4 -					1	17509-MB0-950ZA	1781335				
*TYPE2* . STRIPE, L. F	UEL TANK (A.M.)		4 -			*****		1	17509 <b>MB09</b> 50ZB	1781343				
STRIPE, L. F	UEL TANK (A.M.)			_				1	17509-MB0-910ZA	1876572				
	R. COWL (A.M.) *T			5				1	17509-MB0-910ZB 77216-MB0-950ZA	1876580 1782408				
	R. COWL (A.M.) *T		4 -					1	77216-MB0-950ZB	1782408				
		k						د Al	MERICAN HONDA MOTOR CO	D., L <b>T</b> D. 1 <b>993</b>	129			

VF700S'84 ENGINE NO.; RC22E-2000008 TO 2005978 VF700S'84 FRAME ND.; RC220-EM000007 TD EM005012 VF700S'84 ENGINE ND.; RC22E-2002575 TD 2006097 VF700S'84 FRAME ND.; RC221-EM000006 TO EM001081

VF700S'85 ENGINE NO.; RC22E-2100001 TO 2103668 VF700S'85 FRAME ND.; RC220-FM100001 TD FM102800 VF700S'85 ENGINE NO.; RC22E-2100001 TO 2103285 VF700S'85 FRAME ND.; RC221-FM100001 TD FM100863

GRID

	Color chart for stri	ipe (*84)	
Tues		Position	
Туре	Main color	A	
TYPE 1	Black/Pleiades silver metallic	Candy red	
TYPE 2	Black/Canopus red metallic	Light silver	

VF7005184	ENGINE NO.; RC22E-2000008 TO 2005978
VF7005184	FRAME NO.; RC220-EM000007 TO EM005012
	ENGINE NO.; RC22E-2002575 TO 2006097
VF700S184	FRAME NO.; RC221-EM000006 TO EM001081

VF700S'85 ENGINE NO.; RC22E-2100001 TO 2103668 VF700S'85 FRAME NO.; RC220-FM100001 TO FM102800 VF700S'85 ENGINE NO.; RC22E-2100001 TO 2103285 VF700S'85 FRAME NO.; RC221-FM100001 TO FM100863

4 ≈ VF700S'84 5 ≈ VF700S'85	F	F	A						CONTENTS
	7 0 0	7 0 0	E			Q			TITLE PAGE GRII TACHOMETER 56 E2
	Ś	S	A C	50	ME	Y			AIR CLEANER 97 F10 BATTERY 95 F9
Ref. BLOCK NO. F-33	8	85	ŏ	SERIAL		R		HONDA	BRAKE CALIPER, FR. 76 E12 BRAKE MASTER, FR. 61 E4
DESCRIPTION	4	5	Ē	FROM	то	ā	PART NUMBER	CODE	BRAKE PANEL RR. BO F2 BRAKE PEDAL 102 G1
3 STRIPE, R. RR. COWL (A.M.) *TYPE1*		5			******	1	77216-MB0-910ZA	1877117	CABLES 59 E3 CANISTER (AC) 132 H4
STRIPE, R. RR. COWL (A.M.) *TYPE2*		5			*******	1	77216-MB0-910ZB	1877125	CLUTCH MASTER CYLINDER 64 E6 CONTROL LEVER 59 E3
4 STRIPE, L. RR. COWL (A.M.) *TYPE1*	4				******	1	77217-MB0-950ZA	1782424	CYLINDER 61 E4 ELECTRIC PARTS 117 G8
STRIPE, L. RR. COWL (A.M.) *TYPE2*	4				*******	1	77217-MB0-950ZB	1782432	FENDER, FR. 70 E9 FENDER, RR. 112 G6
STRIPE, L. RR. COWL (A.M.) *TYPE1*	1				~~~~~~	1	77217-MB0-910ZA	1877133	FINAL DRIVEN GEAR 84 F4 FRAME 123 G11
STRIPE, L. RR. COWL (A.M.) *TYPE2*		5			*****	1	77217-MB0-910ZB	1877141	FUEL TANK 87 F5 FUEL VALVE 87 F5
5 STRIPE, R. SIDE COVER (A.M.) *TYPE1*	4					1	83612-MB0-950ZA	1782481	HANDLEBAR 66 E7 HEADLIGHT 54 E1 HORN 68 E8
STRIPE, R. SIDE COVER (A.M.) *TYPE2*	4				******	1	83612-MB0-950ZB	1782499	MUFFLER 100 F12 RADIATOR 120 G10 SEAT 90 F7
STRIPE, R. SIDE COVER (A.M.) *TYPE1*		5				1	83612-MB0-910ZA	1877208	SHIFT PEDAL 102 G1 SHOCK ABSORBER 110 G5 SHOCK ABSORBER, FR 71 E9 SHOCK ABSORBER, FR 71 E9
STRIPE, R. SIDE COVER (A.M.) *TYPE2*		5				1	83612-MB0-910ZB	1877216	SIDE COVER         92         F8           SPARK UNIT         112         G6           SPEEDOMETER         56         E2           STAND         106         G3
STRIPE, L. SIDE COVER (A.M.) *TYPE1* STRIPE, L. SIDE COVER (A.M.)	4	1				1	83613-MB0-950ZA	1782507	STEERING STEM 68 E8 STEP 104 G2 STRIPE 128 H2
<pre>stripe, L. Side cover (A.M.) *TYPE2* STRIPE, L. SIDE COVER (A.M.)</pre>	4	-				1	83613-MB0-950ZB	1782515	SWINGARM 108 G4 SWITCHES 59 E3 TAILLIGHT 116 G8
*TYPE1*		5			******	1	83613-MB0-910ZA	1877224	TOOLS         126         H1           TOP BRIDGE         66         E7           TURN SIGNAL         114         G7
*TYPE2*		5		*******		1	83613-MB0-9102B	1877232	WHEEL, FR.         78         F1           WHEEL, RR.         82         F3           WIRE HARNESS         117         G8
						<u>د</u> ۸۱	MERICAN HONDA MOTOR CO	), LTD, 1993 131	
									h

	4 = VF700S'84 V V
CANISTER (AC)	5 = VF700S'85 F A
	No.     DESCRIPTION     Frame     Q       18     No.     DESCRIPTION     4 5     E     FROM     TO     Q     T
	16 CLIP, TUBE, B8       4        AC        2       95002-02080       0250647          5       AC        1       95002-02080       0250647
	F14MB0E34
$\begin{array}{c ccccccccccccccccccccccccccccccccccc$	
	ADNDA
	46569
	84089
	44375
	81251
	24244 76481
	98974
	76499
	81509
	81517
	77168
	82614
	82630
	94231
132 & AMERICAN HONDA MOTOR CO., LTD. 1993	
VF700S'84 ENGINE ND.; RC22E-2000008 TO 2005978 VF700S'85 ENGINE NO.; RC22E-2100001 TO 2103668	H4 E AMERICAN HONDA MOTOR CO., LTD: 1993
VF700S'84 FRAME ND.; RC220-EM000007 TD EM005012 VF700S'85 FRAME ND.; RC220-FM100001 TD FM10280 VF700S'84 ENGINE ND.; RC22E-2002575 TD 2006097 VF700S'85 ENGINE ND.; RC22E-2100001 TD 2103285	00

	CONTENTS
	CONTENTS
	TTTLE PAGE GRID TACHOMETER 56 E2 AIR CLEANER 97 F10
	BATTERY 95 F9
	BRAKE CALIPER, FR. 76 E12 BRAKE MASTER, FR. 61 E4
	BRAKE PANEL RR. 80 F2 BRAKE PEDAL 102 G1
	CABLES 59 E3 CANISTER (AC) 132 H4
	CLUTCH MASTER CYLINDER 64 E6
	CONTROL LEVER 59 E3 CYLINDER 61 E4
	ELECTRIC PARTS 117 GB FENDER, FR. 70 E9 FENDER, RR. 112 G6 FINAL DRIVEN GEAR 84 F4
	FENDER, RR. 112 G6
	FRAME 123 G11
	FUEL TANK 87 F5 FUEL VALVE 87 F5
	HANDLEBAR 66 E7
	HORN 68 E8
	MUFFLER 100 F12 RADIATOR 120 G10
	SEAT         90         F7           SHIFT PEDAL         102         G1           SHOCK ABSORBER         110         G5
	SHICK ABSORBER 110 G5
	SHCCK ABSORBER110G5SHOCK ABSORBER, FR71E9SIDE COVER92F8
	SIDE COVER         92         F8           SPARK UNIT         112         G6           SPEEDOMETER         56         E2           STAND         106         G3
	STAND 106 G3
	STEERING STEM         68         E8           STEP         104         G2           STRIPE         128         H2
	STRIPE         128         H2           SWINGARM         108         G4
	SWITCHES 59 E3
	TAILLIGHT 116 G8 TOOLS 126 H1
	TOOLS         126         H1           TOP BRIDGE         66         E7           TURN SIGNAL         114         G7           WHEEL         ED         78
	WHEEL RR. 82 F3 WIRE HARNESS 117 G8
133	

H4

GRID

VF7005'84 ENGINE ND.; RC22E-2002575 TO 2006097 VF7005'84 FRAME NO.; RC221-EM000006 TO EM001081

VF700S'85 ENGINE NO.; RC22E-2100001 TO 2103285 VF700S'85 FRAME NO.; RC221-FM100001 TO FM100863

		Part Number Inde	ex					Part Number Inc	dex		
Part Number Grid	Page		Page	يني المريدة المريدة الجيدة العربية العربي والمريج والمريد المريد المريد المريد المريدة المريدة المريد	age	Part Number Grid	Page	Part Number Grid	Page	Part Number Gri	rid Page
(0)		12220-МВО-770 ВЗ	6		33	14541-MB0-000 B5	11	16025-мк3-771 с10	44	16211-MB0-000 B2	2 4
06430-415-000 F2	0.1	12220-MB0-771 B3	6		33	14550-МВО-870 В5	11	16026-MB0-671 c10	44	B3	
06430-415-000	81	12230-МВО-000 В1	3		33	14550-МВО-871 В5	11	16027-MB2-004 C10	44	16214-MB0-000 B3	
		B3 12230-MB0-010 B2	6		33	14560-МВО-870 В5	11	16028-KR3-671 C10	44	16219-МВО-770 В2	
(1)		B3	4		33	14560-MB0-871 B5	11	16028-MB0-671 c10	44	83	
()		12240-MB0-870 B2	~		33	14560-MB0-872 B5	11	16029-MB0-671 C12	48	16715-MB0-950 F5	
11000-MB1-870 c1	26	12240-MB0-871 B2	<b>4</b>		33 33	14560-MB0-873 B5	11	16031-МВО-671 с10	44	16715-MB1-000 G1	
11000-MB1-871	26	12240-MN0-000	2		33	14611-MB0-000 B4 14631-KE8-000 B4	9	16032-MB0-671	44	16950-MB0-023 F5	
11000-MB1-872 C1	26	12251-MB0-003 B2	Ž		33	14711-MB2-000	9	16035-MB0-671	44	16950-MB0-701 F5	
11105-MB0-000	26	83	6		33	14721-MB2-000	9	16042-MB1-771	48	16950-MB0-702 F5	
11140-MB0-000 C1	26	D1	50		33	14751-MB1-871	9	16046-MA6-003	44	16950-MB0-703 F5	
11207-MB0-000 C1	26	12311-МВО-ООО В1	2		33	14761-MB1-871	Ś	16047-MB0-771	48 45	16952-MB0-000 F5 16952-461-771 F5	
11210-MB0-000 B11	23	12321-МВО-ООО В1	2		33	14771-мв6-000	ģ	16050-MB0-671 C12	48	16953-MB0-000	
11210-МВО-010В11	23	12341-МВО-000 В1	2		33	14775-422-000	ý	16051-MBO-671 c12	48	16953-ME5-005	
11210-МКЗ-000 В11	23	12361-035-000 F4	84		33	14776-МВО-770	9	16052-MB0-671	48	16953-449-751 F5	
11315-MB0-010 B11	23	12361-300-000 F4	84	13318-MB0-013 C4	33	14781-мв4-000 в4	9	16053-MB0-671 c12	49	16955-MB0-701	÷ • •
D1	51	12361-371-980 F4	84	14111-MB0-870 B4	8	15100-мво-000 в11	23	16080-MB0-671	45	16959-MB1-000	
11330-МВО-770 Вб	13	12391-МВО-ОООВ1	2	14111-MB0-872 B4	8	15100-мво-010 в11	23	16094-MB0-671 C10	45	16975-MB0-003	
11341-МВО-770 В10	20	D1	50	14111-MB0-873 B4	8	15131-MB0-000 B7	14	16100-MBO-871	45	17210-MB0-700 F1	
11342-MB0-000	42	12391-МВО-010В1	2	14111-мво-874 в4	8	15134-МВО-010 В11	23	16100-MB0-872	45	17211-MB0-701 F1	
11343-MB0-000 B10	20	D1	50	14121-MB0-870 B4	8	15136-МВО-003 В11	23	16100-MB0-881 C10	45	17211-MB0-702 F1	10 97
11344-MB0-000 B10 11345-MB0-000	20	13011-MB0-771 C3	31	14121-MB0-872 B4	8	15151-МВО-000 В11	23	16101-MBO-871 C10	45	17212-MB0-700 F1	10 97
11394-MB0-000	42	13011-MN0-305 C3	31	14121-MB0-873 B4	8	15153-МВО-000 В11	23	16101-MB0-872 C10	45	17219-MB0-000 F1	
D1	13 51	13101-MB1-870 C3	31	14121-MB0-874	8	15154-425-000 В11	23	16101-MB0-881 C10	45	17220-MB0-700 F1	
11631-MB0-000 B9	18	13111-GK8-000 В8 13111-GS7-000 В8	16 16	14131-МВО-870 В4 14131-МВО-872 В4	8	15220-мво-о10 в11	23	16102-MB0-871	45	17220-MB0-701 F1	
11631-MB0-505	18	13111-MB0-000	31	14131-MB0-873 B4	8	15410-MJ0-003 B11	23	16102-MB0-872 C10	45	17220-MB0-890 F1	
11636-MB0-000	18	13111-MT3-000 C3	31	14131-MB0-874	8	15410-MJ0-004 B11 15511-MB0-000 B11	23	16102-MBO-881 C10	45	17222-MN4-405 F1	
D1	51	13111-122-000 в8	16	14141-MB0-870 B4	8	15611-MB0-000	23 13	16103-MB0-871	45	17230-MB0-701 F1	
11641-мв0-000 в9	18	13201-MB1-870 C3	31	14141-MB0-872	8	15650-MB0-770	13	16103-MBO-881	45 45	17232-MB1-000 F1 17234-MB0-770 F1	10 97
11642-МВО-ООО В9	18	13202-MB1-870 C3	31	14141-MB0-873 B4	8	15772-500-010	47	16104-MBO-871	45	17241-MB0-890 F1	
D1	51	13203-MB1-870 C3	31	14141-MB0-874 B4	9	H4	132	16104-MB0-872	45	17242-MB0-890	
12204-MB0-405B1	3	13204-MB1-870 C3	31	14321-мво-000в5	10	15772-500-013 C11	47	16104-MB0-881	45	17250-MB0-505 F1	
B3	6	13204-689-004	33		10	C12	48	16107-KE8-004 C12	49	17250-MB0-700	
12209-422-005 B4	8	13205-MB1-870 C3	31		10	Н4	132	16107-MB0-671 C12	49	17252-MB1-700 F1	
13210 Mp0 371 p1	50	13205-634-010	31		10	15772-551-000 F10	97	16108-ME5-671 C12	49	17259-MB1-000 F1	
12210-MB0-771 B1 12210-MB0-772 B1	3 3	13206-MB1-870	31		10	15772-551-680 F10	97	16111-MB0-871	49	17356-MB0-000 F1	11 98
12210-MB0-773 B1	3	13207-MB1-870 C3 13208-MB1-870 C3	31		10	16010-MB0-671 C12	48	16131-MB0-701 C12	49	17357-MB0-000 F1	
12210-MB0-774	ר ד	13209-MB1-870	31 31		10	16010-MB0-871	48	16131-MB0-871	49	17358-MB0-000 F1	
12210-MB0-775 B1	3		31		10 11	16010-MB4-621 C12	48	16131-MB3-881	49	17370-419-700 F1	
12211-MB0-771 B1	3	13213-422-004	33		11	16010-MB4-622 C12	48	16141-MB0-672 C10	45	17410-MB0-961 H4	
B3	6	13224-MB0-003	33		11	16010-MB6-305 C12 16010-MB6-681 C12	48	16151-MB0-771	49	17411-MB4-880 H4	
12211-MB0-772 B1	3	13224-MB0-305	33		11	16011-MB1-671 C12	48 48	16151-MB0-881 C12 16165-MB0-871 C12	49	17412-MB4-880 H4	
83	6	13224-MB0-891 C4	33		11	16013-MB0-671 C12	40 48	16167-MB0-871 C12	49 49	17413-MB1-880 H4	
12211-МВО-773В1	3	13224-MB0-892 C4	33		11	16015-MB0-671	48	16178-MB0-671 C10	49 45	17414-MB0-960 H4	
B3	6	13225-МВО-ООЗС4	33		11	16016-MF5-671 C12	48	16180-MB2-881	45	17414-MB0-980	
12212-MB0-771 B1	3	13225-MB0-891 C4	33	-	11	16017-мво-672 с10	44	16188-MBO-871 c11	46	17440-MB4-880	
B3	6	13225-MB0-892 C4	33	14525-MB0-020 B5	11	16018-MB0-671 c10	44	16188-MBO-881 c11	46	17451-ME5-760	
12212-MB0-772 B1	3	13226-МВО-003 С4	33		11	16018-мк3-771 с10	44	16188-MB1-672 C11	46	175A1-MB0-910ZA	
12212-ND0-277 D4	6	13226-MB0-891	33		11	16019-MB0-671 C10	44	16198-MB1-881 C11	46	175A1-MB0-910ZB	
12212-МВО-773В1	3	13226-MB0-892 C4 13227-MB0-003 C4	33 33		11	16022-MB1-771 C10	44	16199-MB1-881 C11	46	175A1-MB0-920ZA F6	
B3					11	16025-MB0-671 c10	44	16199-MB4-621			

11

134 § AMERICAN HONDA MOTOR CO., INC. 1993

S AMERICAN HONDA MOTOR CO., INC. 1993 135

GRID

11

			Part Number I	ndex						Part Number II	ndex		
Part Number	Grid	Page	Part Number Gr	d Page	Part Number	Grid	Page	Part Number G	id Page	Part Number Gri	d Page	Part Number Grid	d Pa
175A1-MB0-950ZA .		88	19030-MB0-950 G1		(2)			23471-MB0-000 C	36	30400-MB1-871 F8	92	32402-MB0-700 F9	
75A1-MB0-950ZB .		88	19032-MB0-950G1	0 120				23481-MB0-000 C		Gé		32411-MB0-000	5
175A1-MB0-960ZA .		88	19045-MB0-013 G1		21100-MB0-870 .		42	23491-MB0-000 C		30410-MB1-871	112	32411-230-000 F9	9
175A1-MB0-960ZB .		88	19045-MB0-702 G1	0 120	21200-MB0-000 .		42	23495-MB0-000 C		30510-MA6-013 G8		32411-253-000 F9	9
17508-MB0-9102A .	Н2	129	19051-KA4-000 G1		21291-MB0-770 .		42	23501-MB0-010 C		30510-MB0-702 G8		32412-MB0-000	
17508-MB0-9102B .		129	19051-MB4-880 H4			D1	51	23501-MN0-000		30510-MB0-703 G8		32414-MB0-000	9
17508-MB0-950ZA .	Н2	129	19052-MB0-000		21301-MB0-000 .		42	23511-MB0-000		30520-MB0-000			
7508-MB0-950ZB .	Н2	129	19052-MB4-880 H4		21321-MB0-770 .		42	23512-MB0-000		30751-MB0-950 68		32601-MB0-700 F10 32906-061-000 C1	
7509-MB0-910ZA .	H2	129	19101-MB0-890 G1		21322-MB0-770 .		42	23521-MB0-010		30752-MB0-700 68			-
7509-MB0-910ZB .	Н2	129	19101-MB0-950		21323-MB0-770 .		42	24211-MB0-870	38	30752-MB0-960 G8		33100-MB4-671 E1	-
7509-MB0-950ZA .	н2	129	19102-MB0-000		21324-MB0-770 .		42	24212-M64-000		30754-MB0-700 G8		33105-MB4-671 E1	-
7509-MB0-950ZB .	H2	129			21325-MB0-770 .		42	24213-MB4-000		30754-MB0-960 G8		33120-ME5-670 E1	5
7551-MB0-000	F11	98	19103-MB0-000 G1		21371-MB0-000 .		42	24261-MB0-010				33180-422-003 E1	5
17552-MB0-000	F11	98	19103-463-000 G1		21381-MB0-770		42	24300-MB0-870		31100-MB0-871 B9		33400-MB0-406 G7	1.
7553-MB0-000		98	19104-MB0-700 G1		21382-MB0-770 .		42	24302-MB1-870		31110-MB0-870 B9		33400-MB0-950	1.
7554-MB0-000		26	19106-MB0-700 G1		21383-MB0-770 .		42	24305-MB6-000		31110-MB0-871 B9		33400-MJ1-405	1
	F11	98	19107-MB0-000 G1		21384-MB0-770 .		42			31120-МВО-015 В9		G7	1
17611-MB1-000		89	19107-MB1-000	0 121	21385-MB0-770			24320-MB0-000		31120-МВО-025 В9		33401-MF8-003	1.
7612-MB0-700		89	19108-MB0-000 G1	0 121			43	24321-MB0-000 C		31120-МВО-405 В9		33402-MB1-003	1.
7613-461-000		89	19109-MB0-700 G8		22100-MB0-870 .		14	24420-MB0-000 C		31120-МВО-415В9		33403-MB1-671	11
7620-MB0-951		89	19110-MB0-950		22100-MB0-871 .		14	24430-MB0-000 C		31130-МВ4-000 В9		33405-MB1-405 G7	1
7620-MB0-952		89	19111-MB0-950 G1		22116-MB0-000 .		14	24432-413-000		31200-МВ0-008В1	1 22	33405-MB1-671	1
7620-MB0-961		89	19113-MB0-000		22120-MB1-770 .		14	24434-MB0-000 C		31200-MB0-405 B1	1 22	33407-MB1-003	1
7910-MB0-950		67 59	19114-MB0-000		22120-MN0-000 .		14	24435-MB0-000 C		31201-кд7-000 В1		33408-MB1-003	1
7920-MB0-950		59 59	19115-MB0-000		22201-МВО-003 .		14	24436-MB0-000		31201-МА6-000В1	1 22	33450-MB0-950	1
7950-MB0-950		-	19117-MB0-700		22201-MM5-000 .	••••	14	24610-MB0-000		31204-MA6-000 B1	1 22	33455-MB1-671	1
7962-KE8-700		59			22321-MG8-000 .		14	24641-MB0-010		31205-MB0-000 B1	1 22	33490-MB1-700	1
17962-KE8-701		59	19125-MB0-701		22321-283-000 .		14	24651-MB0-000 C		31206-кд7-000 В1	1 22	33490-ME5-000	1.
		59	19200-MB0-770 B1		22350-MB0-003 .		14	24652-259-000		31206-MA6-000 B1	1 22	33518-SA2-003 68	1.
8231-MB0-000		100	19200-МВО-771 В1		22366-MB0-000 .		14	24700-MB0-700 G		31207-179-711 В1	1 22	33600-MJ1-670 G7	1.
8291-216-000	• • • •	50	19220-МВО-770 В1		22401-MB0-000 .		14	24705-MB0-000 G		31500-415-601 F9	95	33605-MJ1-000	1.
9700 MD0 054	F 12	100	19226-MB0-000 B1		22850-MB0-000 .		14	24705-MT6-000 G		31500-415-671 F9		33650-MJ1-670	1.
8300-MB0-951		100	19300-MB0-003 C8		22860-MB0-770 .	В10	20	24710-MB0-700	102	31500-425-671 F9		33655-MJ1-000 G7	1.
8300-MB0-952		100	19311-MB1-000		22862-MB0-770 .	B10	20	24720-MB0-000	102	31500-425-677 F9		33670-MB0-950	11
8300-MB0-953		100	19315-MB0-770 C8	40		D1	51	24724-422-000 G	102	31500-461-771 F9		33680-MB0-950	1.
18316-MB0-950		100	19502-MB4-000	40	22863-MB0-003 .	B10	20	24781-419-000 G	102	31500-461-772 F9		33701-MB0-671	11
8330-MB0-950		100	19503-MB1-870 G1	0 121	22864-MB0-003 .	В10	20	28101-MB0-000	16	31512-MB0-000 F9		33705-MB0-003 68	11
8370-MB0-003		100	G1	1 123	22865-MB0-003 .	В10	20	28110-MB0-000		31513-MB0-000 F9		33740-MB0-950 G10	
8373-MB0-003	F12	100	19504-MB0-000 c8		22880-MB0-950 .	E6	64	28110-МВО-010 В	16	31521-MB0-000		33741-MB0-950 G10	
8374-MB0-003	••• F 12	100	19506-KA4-000 C8		22884-MB0-006 .		64	28115-MB0-000	16	31600-MB0-008 F8		34901-MC7-601 E1	5
8376-MB0-950	••• F 12	100	19507-MB0-000 C8	40	22885-MB0-006 .		64	28120-MB1-870 B		31605-MB0-700 F8		34901-MC7-601AH E1	5
8377-MB0-950	F12	100	19508-MB0-000		22886-MB0-305 .	E6	64	28125-516-030 B		31606-MB0-910 F8		34905-268-671	1
8391-313-000		100	19509-MB0-000		22900-MB0-951 .	E6	64	28126-415-000 B		31700-124-003 68	117	34905-425-671	
8391-317-000	F12	100	19511-MB1-000		23103-MB0-870 .	B7	14			31700-124-008		34906-MG9-771	
8391-317-010	F12	100	19511 MD( (80	40	23200-MB0-870 .		43			32100-MB0-910 69			
8420-MB0-003	F12	100	19511-MB4-680 C8		23211-MB0-000 .	C6	36	(3)		32100-MB0-920 69		34906-341-671	1
В420-МВ0-890	F12	101	19512-MB3-003		23212-MB0-010 .	C6	36			32100-MB0-950 G8	117		
3421-MB0-000	F12	101	19516-MJ8-000 C8		23421-MB0-000 .		36	30300-мво-154 в	16	32100-MB0-960 G9		34908-MB0-003 E2	-
B422-MB0-000	F12	101	19517-MB6-000 C8		23422-MB0-000 .		36	30300-МВО-164	16	32106-MB0-950 E8		35010-MB0-910 E7	6
В430-МВ0-950	F12	101	19520-MB0-000 C8		23422-MB0-010 .		36	30300-MB0-174		32126-463-770 G9	68	35010-MB0-920 E7	(
9010-MB0-003	G10	120	19524-MB0-000 C8		23431-MB0-010 .		36	30300-MJ4-405 B				35010-MB0-950 E7	Ċ
9010-MB0-702	G10	120	19526-MB1-000 C8	41	23441-MB0-000 .		36	30301-MB0-000 Be	17	32127-MB0-701		35010-MB0-960 E7	
9015-MB0-702	G10	120	19530-MBU-000 C8	41	23442-MB0-000 .		36	30301-MB4-010 B	13	32161-404-000 E3		35100-MB0-911 E7	(
9015-MB1-013	G10	120	19534-MB2-000 08	41	23461-MB0-000	CO 	36	30310-MB0-154 B		G9		35100-MB0-950 E7	
9020-MB0-013	G10	120	19536-MB0-000 C8		23462-MB0-000 .	· · · CO	36	30320-MB0-154		32170-443-850 B1 32401-MB0-000 F9	0 20	35101-МВО-910 Е7	
				- <b>T</b> 1			.30 1		37	1 57603-000 60	95	35101-MB0-950 E7	6

			Part Number In	dex						Part Number In	dex		
Part Number	Grid	Page	Part Number Grid	Page	Part Number	Grid	Page	Part Number Grid	Page	Part Number Grid	Page	Part Number Grid	Page
35121-KW3-771		67	37450-MB0-950 E2	57	41332-415-000	. F4	84	43145-415-000 F2	80	45133-329-000 F2	80	50242-MB0-000 G12	
35121-MA6-811		67	37600-MB0-912 E2	57	41333-415-000	. F4	84	43352-568-003 B10		45200-MB0-701 E12		50328-MB0-000 F10	) 96
35122-KW3-771		67	37600-MB0-913 E2	57	41410-ME5-000	. F4	84	C8	41	45200-MB0-702 E12		50356-MB0-000 G12	2 124
35122-MA6-811	E7	67	37600-MB0-950 E2	57	41433-MB0-010	. F4	84	E 12		45200-MB0-911 E12		50358-MB0-000 G12	
35130-MB0-910	E3	59	37610-MB4-671 E2	57	41436-MB0-310		84	43353-461-771		45200-MB0-912		50361-MB0-000 G12	
35130-MB0-911	E3	59	37617-MB4-671 E2	57	41437-MB0-310	. F4	85	C8	41	45201-MA3-006 E12		50362-MB0-000	
35130-MB3-670	E3	59	37618-MB4-671 E2	57	41438-MB0-310		85	E12		45209-166-006 E12		50363-MB0-000 G12	2 124
35130-MB3-770	E3	59	37750-PC1-004 C8	41	41450-MB0-000	- · ·	85	43410-MB0-950 F2	80	45210-445-632 E12		50505-7880-000 612	
35130-MB4-681	E3	59	37760-MB4-770 G10	121	41451-MB0-000		85	43451-MB0-950 G1	102	45215-MA3-006 E12		50500-MB0-000 G3	106
35200-MB0-950	E3	59	38010-MB0-950	118	41452-MB0-000		85	43452-KB4-000 G1	102			50522-MB0-000 G3	106
35200-MB0-951	•••E3	59	38010-MB0-960 G9	118	41453-MB0-000	-	85	44301-KR3-901 F1	78	45217-MA3-006 E12 45217-MJ0-006 E12		50526-MB0-000 G3	106
35330-MB0-003	E6	64	38011-M90-960 G9	118	41454-MB0-000		85	44301-MC5-000 F1	78			50527-MB0-000 F12	
35340-MA5-671		61	38020-MB0-700 G9	118	41455-MB0-000		85	44311-MC5-010 F1	-	45251-MJ1-670 F1	79	50540-MB0-000 G3	106
35340-ML7-000		61	38020-MB0-960 G9	118	41456-MB0-000		85	44620-MB0-000 F1	78	45351-MJ1-670 F1	79	50540-MB0-010 G3	106
35340-MM5-600	••••E4	61	38021-MB0-960	118	41460-371-000		37		78	45469-399-000 65	110	50541-MB0-000 G3	106
35350-MB0-000		102	38025-MB0-700 G9	118	41510-MB0-003		85	44650-MB0-315 F1 44650-MB0-325 F1	78	45500-MJ6-006 E4	61	50545-MB0-700 G3	106
35350-ME9-405		102	38030-MB0-700	118	41530-MB0-000	-	85		78	45512-MA6-006 E4	61	50548-356-700 G3	106
35350-ME9-770		102	38040-MB0-700 G9	118	41531-MB0-000			44680-410-000 F1	78	E6	64	50549-356-700 G3	106
35357-425-610		102	38110-MB0-951 E8	68	41532-MB0-000		85	44710-MB0-671 F1	78	45513-KE5-026 E4	61	50574-MB0-000 G3	106
35500-MB9-004		26	38120-MB0-891 E8	68	41532-MB0-000	-	85	44710-MBG-672 F1	79	E6	64	50603-033-000 G2	104
35500-MJ0-004		26	38120-MB0-951 E8				85	44710-MB3-673 F1	79	45517-MB0-006 E4	61	50612-MB0-000 G2	104
35500-MJ4-004		26	38200-MB0-005 F8	68	41534-MB0-000		85	44800-MB0-013 F1	79	E6	64	50613-MB0-700 G2	104
35500-MJ4-014		26	38200-MB0-911	92	41535-MB0-000		85	44806-MB0-003 F1	79	45518-MB4-671 E4	61	50614-MB0-700 G2	104
35500-MJ4-024		26	38202-MB0-000	92	41536-MB0-000	-	85	44809-402-000 F1	79	E6	64	50616-MB0-000 G2	104
35759-MB0-700		19		92	41537-MB0-000		85	44830-ME5-000 E2	57	45520-MA5-672 E4	61	50617-195-000 G2	104
35850-MB0-007		96	38215-MBU-910 F8	92	41538-MB0-000	- · ·	85	44831-ME5-300 E2	57	E6	64	50618-MB1-000	104
35852-MB0-007		96	38216-MB0-960 G9	118	42301-MB0-700		80	451A0-MJ1-670 E12		45522-422-000 E4	61	50619-MB0-000	104
35856-MB0-007		90 96	38235-SA5-004 F8 38301-MF8-771 G6	92	42313-MB0-700		80	F1	78	E6	64	50630-MB0-700 G2	104
37101-MB1-008		56		112	42615-MB0-700		82	45100-MB0-701 E12		45530-MA5-671 E5	62	50640-MB0-700	104
37102-MB0-008		-	38306-KJ6-740 G6	112	42620-MB0-000		82	45100-MB0-702 E12		46500-MB0-000 G1	102	50642-MB0-000	104
37102-MB1-008		56 56			42625-MB0-000		85	45100-MB0-911 E12		46510-MB0-700G1	102	50661-MB0-000 G2	104
37102-567-009					42650-MB0-700		82	45100-MB0-912 E12		46514-MB0-000 G1	102	50680-MB0-000 G2	104
37105-MB0-911		56	(4)		42704-MB0-000	• F1	78	45101-MA3-006 E12				50690-MB0-000 G2	104
37105-MB0-950		56	(0000 000 000 000			F3	82	45105-MB1-701 E12				50710-MB0-700 F7	90
37106-MB0-911		56 57	40200-MB0-023 G4	108	42705-MB0-000	.F1	78	45105-MB1-702 E12		(5)		50711-MB0-000 G2	104
37106-MB0-950		56	40211-MB0-000 G4	108		F3	82	45105-MJ1-672 E12				50712-MB0-000 G2	105
37120-MB0-911		56	40212-MB0-000 G4	108	42706-MB0-000	.F1	78	45105-MJ1-673 E12		50100-MB0-910ZA G11	123	50714-MB0-000 G2	105
		56	40213-MB0-010 G4	108		F3	82	45107-MA3-006 E12	76	50100-MB0-920ZA G11		50715-MB0-000 G2	105
37120-MB4-671 37200-MB0-911	••••±2	56	40214-MB0-010	108	42710-MB0-671		82	45108-MA3-006 E12	77	50100-MB0-951ZA G11		50715-MJ1-000 G2	105
37200-MB1-871		56	40215-MB0-003 G4	108	42710-MB0-672		82	45109-166-006 E12	77	50100-MB0-961ZA G11		50740-MB0-000 G2	105
37202-MB0-950	••••£2	56	40216-MB0-000 G4	108	42710-MB0-912		82	45110-MB7-611 E12		50178-MB0-000 G11		50750-MB0-000 612	
		57	40217-MB0-010 G4	108	42710-MB3-672	.F3	82	45111-MA3-006 E12	77	50184-MB0-700 G11		51400-MB0-952 E9	71
37202-MB0-951		57	40218-MB0-000 G4	108	42710-MB3-673		82	45112-445-631 E12	77	50189-MB0-700 G11		51401-MB0-951 E9	71
37203-MB1-870	••••EZ	57	40219-MB0-000 G4	108	42753-425-003	. F1	78	45113-MB7-610 E12	77	50201-MB0-000 G11		51402-MC5-003 E9	71
37204-MB1-008	••••E2	57	40221-MB0-000 G4	108		F3	82	45114-MB7-610 E12	77	50202-MB0-000 G11		51403-MA0-771 E9	71
37220-MB4-671	••••E2	57	40250-MB0-020 G4	108	42753-425-004	.F1	78	45124-MB0-910 E4	61	50203-MB0-000	123	51403-MA6-003 E9	71
37237-SA5-003	••••E2	56	40515-413-000 G2	104		F3	82	45124-MB0-950 E4	61	50203-MB0-010 G11		51404-MA6-003 E9	71
37237-SA5-004	••••E2	56	41300-MB0-870 F4	84	431A2-415-000	.F2	81	45125-MB0-910 E4	61	50206-MB0-000 G12	124	51405-MA6-003 E9	71
37250-MB0-911	••••E2	57	41301-MB0-870 F4	84		F3	82	45125-MB0-950 E4	61	50210-MB0-910ZA G12	124	51405-MC7-003 E9	71
37250-MB1-871	••••E2	57	41306-MB0-010 F4	84	43100-MB0-951		80	45126-MB0-950 E4	61	50210-MB0-911ZA G12		51406-MB1-771 E9	
37252-MB0-950	••••E2	57	41306-ME5-305 F4	84	43102-319-000	.F2	80	45127-MA1-003 E4	61	50210-MB0-920ZA G12		51410-MB0-951 E9	71
37252-MB0-951	••••E2	57	41310-MBO-305 F4	84	43106-222-300		80	45128-ME2-003 F1	79	50210-MB0-921ZA G12			71
37254-MB1-008	••••E2	57	41321-ME5-770 F4	84	43120-415-000	. F2	80	45131-MA3-006 E12		50210-MB0-950ZA G12		51412-ME1-C71 E9	71
37450-MB0-911	E2	57	41324-MB0-010 F4	84	43134-300-000	. F2	80	45133-MA3-006 E12		50210-MB0-960ZA G12	124	51412-461-002 E9	71
37450-MB0-912	E2	57	41331-MB0-000 F4	84	43141-MB0-000	- F2	80	45133-166-016 E12	77	50210-MB0-9602A	124 40	51412-461-305 E9 51414-461-003 E9	71
							~~ (		• •	1947CO-MBU-4000	<b>f</b> a()		71

GRID

٠

			Part Number In	dex					Part Number I	ndex		
Part Number	Grid	Page	Part Number Grid	Page	Part Number Grid	Page	Part Number Grid	Page	Part Number Gr	id Page	Part Number Grid	Pag
51415-Mc5-003 .	E9	71	52472-MC7-003 G5	110	77102-MB0-000	90	837A0-MB0-050ZA F8	93	90006-MB0-010 B	7	90115-MB0-000	106
51415-MC5-013 .	E9	71	52474-MBO-910 G5	111	77103-MB0-000	90	837A0-MB0- 50ZB F8	93	90011-MB0-770		90115-463-000	115
51415-461-003 .	E10	72	52475-MB0-910	111	77150-MB0-000 F7	90	84110-MB0-890	112	83		90116-283-010 E10	
51417-ME1-671 .		72	52477-MC7-013 G5	111	77151-MB0-700	90	84110-MB0-950 66	112	90012-MB0-003 B2			-
51417-MJ0-013 .		72	52485-MB0-305	111	772A0-MB0-910ZA F7	90	84120-MB0-890		90012-MB0-005		90117-MB0-000 E5	62
51418-ME1-671 .		72	52611-MB0-003	111	772A0-MB0-9102B			112		8 7	E6	64
51421-MB0-771 .			53100-MB0-950 E7			90	84120-MB0-950	112	90012-MB0-013 Ba		90118-MB4-000 F12	
	• • • - • •	72	-	67	772A0-MB0-950ZA F7	90	84701-MB0-670	112	B	•	90118-MC7-003 E10	
51423-MB1-771 .		72	53105-MB0-950 E7	67	772A0-MB0-950ZB F7	90	87121-MB0-000 F6	89	90014-MB0-010		90118-471-000 F 12	2 101
51432-461-771 .		72	53141-300-010 E3	59	77211-MB0-000 F7	90	87121-MB0-910ZA F6	89	90014-MB6-680 C	26	90121-MB0-000	109
51433-MB0-003 .		72	53165-390-780 E3	59	77216-MBO-910ZA H3	131	87121-MB0-910ZB F6	89	90015-MB0-000	1 27	90122-MB0-000	109
51434-MC7-003 .	E10	72	53166-390-780 E3	59	77216-MB0-910ZB H3	131	87122-MB0-000	89	90016-MB0-000 C	27	90125-ME5-000 F4	85
51435-MC7-003 .	E10	72	53175-MJ6-006 E5	62	77216-MB0-950ZA H2	129	87122-MB0-910ZA F6	89	90017-MB0-000 B'		90130-MC7-000 F3	82
51436-MB1-771 .	E10	72	53178-KE8-006 E6	64	77216-M80-950ZB H2	129	87122-MB0-910ZB F6	89	90017-369-690	-	90133-MB0-000	85
51437-MAO-771 .	E10	72	53200-MB0-950	68	77217-MB0-910ZA H3	131	87127-MB0-000 F8	93	90019-MB0-000		90134-371-000	85
51440-MB0-003 .		72	53213-MB4-771 E8	68	77217-MB0-9102B H3	131	87127-MB0-910ZA	93	90021-KE8-000			
51440-MB0-771 .		72	53214-371-010 E8	68	77217-MB0-950ZA H3	131	87127-MB0-9102B F8		90021-KES-000 B		90141-MB0-000 F11	
51441-MC7-003		73	53220-422-000 E8	68	77217-MB0-950ZB H3		87129-MB0-670 F7	93	90025-HA7-070 BO		90145-KE8-000 E5	62
51442-MC7-003 .		73				131		91	By	19	E6	65
			53220-460-840 E8	68	77240-MB0-000 F7	90	87129-MB0-910ZA F7	91	90023-428-000 B	-	90145-KM3-750 E5	62
51444-MB1-771 .		73	53223-371-010 E8	68	77241-MB0-000 F7	91	87129-MB0-910ZB F7	91	BS	> 19	E6	65
51445-MC7-003 .		73	53230-MB0-305 E7	67	77310-MB0-950 F7	91	87135-MB0-960 F8	93	90025-MB0-771 B2	2 4	90145-MB0-010 E5	62
51447-461-003 .		73	53230-MB0-950 E7	67			87200-MB1-870 H4	132	90026-ME9-000 B	5 11	90145-MG5-670 E5	62
51448-MB1-771 .	E10	73	53235-MBO-305 E7	67			87505-MB0-670 G4	109	90026-MM8-000 B		90145-VM0-000 E5	62
51450-MB0-003 .	E10	73	53235-MB0-950 E7	67	(8)		87505-MB0-910	109	90041-MB0-000		F6	6
51456-469-013 .	E10	73	53235-ML4-000 E7	67			87506-MB0-670		90045-MB2-000		90145-961-010 E5	6
	G5	110	53236-MBO-305 E7	67	80100-MB0-000	112	87507-371-671		90049-MBC-000		E6	6
51457-MB0-003 .	E10	73	53240-MB0-000 E10	73	80101-MB0-000	112	87508-415-670 F8	93	90051-MB0-000	-		
51490-KAZ-003 .		73	53613-MB0-000	92	80105-MB0-951	112	87511-323-670 F7		90061-MB0-000		90151-MB0-000 E7	67
51490-MC5-305 .		73			80106-MB0-700	112		91			90152-MB0-000 E8	69
51490-MC5-315 .		73					87512-MA4-670 F7	91	90062-MB0-000		612	
51496-MC7-670 .		73	(6)		80110-MB0-000	112	87517-MB0-770 F6	89	90063-MB0-003 CS		90153-MB0-000 E10	-
			(6)		80110-147-000 G6	112	87517-MB0-770ZC F6	89	90063-235-000 B	2 5	90153-MB0-405 E10	) 73
51500-MB0-952 .		73			83500-MB0-000 F8	92	87518-MB0-770 F8	93	B	57	90154-MB0-000	11
51510-MB0-951 .		73	61100-MB0-950ZA E9	70	83507-422-000 F8	92	87560-181-760ZD F6	89	90065-MB0-000	1 103	90157-MB0-000	11
51521-MB0-951 .		73	61105-MA3-000 F8	92	83508-KBG-000 F8	92	88110-MB0-003 E4	60	90071-MB0-000 B'	11 22	90158-MB0-020	10
51530-MB1-771 .		73	61301-MB0-950 E1	54	83508-438-000 F8	92	88120-MB0-003 E4	60	90097-MB4-880 H4	132	90158-MB1-000 F12	
51532-MB1-771 .	E10	73	61302-MB4-003 E1	54	83551-300-000 F8	92	89010-MB0-670 H1	126	90101-MB0-000		90159-MB0-000	11
51540-MC5-003 .	E10	73	61303-MB4-003 E1	54	G9	119	89101-300-010 H1	126	90101-MG9-003		90163-MB0-000	
52100-MB0-910ZA	۱G4	108	61304-MB4-003 E1	54	836A0-MBC-910ZA F8	93	89103-371-000 H1	126	90102-MB0-000 G		90164-460-840 E12	
52100-MB0-950ZA	G4	108	61304-958-003 F11	99	836A0-MB0-910ZB F8	93	89216-MB0-000 H1	126	90102-434-671 E		90170-MB0-000 F4	
52105-MB0-000 .		109	61305-MB0-950 E8	68	836A0-MB0-950ZA	93	89221-MB0-000 H1	126	90102-434-071			85
52112-MA1-300 .	G4	109	61306-MB0-950 E8	68	836A0-MB0-950ZB F8	93	89221-429-000 H1				90180-MA3-006 E12	
52120-MB0-000 .		109	61307-MB0-950 E8	68	83601-MB0-000 F8	93		126	90104-MB0-000		90180-MA3-660 E12	
52400-MB0-911 .		110	61308-MB0-950 E8	68			89222-371-000 H1	126	90104-MJ1-000 ET		90183-438-000 E1	54
52400-MB0-951 .		110	61309-MB0-950 E8	-	83602-MB0-000 F6	89	89227-461-000H1	126	90105-ME2-000 F		90185-MC7-013 E12	2 7
52406-MA1-731 .				68	83612-MB0-910ZA H3	131			90106-MB2-000 E	1 54	90185-371-000 E7	67
52425-169-003 .		110	61312-MB0-951 E1	54	83612-MB0-910ZB H3	131			90106-MF2-010 F		90186-MB0-000 F7	9
		110	61313-MB0-951 E1	54	83612-MB0-950ZA H3	131	(9)		90107-MB0-000 G		90187-MB0-000	11
52452-MA1-731 .		110	61401-MB0-950 E8	68	83612-MB0-950ZB H3	131			90108-MB0-000	3 106	90201-MB0-770 B7	1
52453-MA2-771 .		110	61402-MB0-700 F11		83613-MB0-910ZA H3	131	90001~MB0~000 B2	4	90109-KE8-003 G	5 111	90201-415-000 E5	6
52460-MB0-910 .	G5	110	61403-MB0-700 F11	99	83613-MB0-910ZB H3	131	83	7	90109-MB0-000 G		E6	6
52462-MB0-000 .		110			н4	132	90002-MB1-870	9	90109-ME5-770 F		E6	6
52463-MC7-013 .		110			83613-MB0-9502A H3	131	90003-MB0-770 B2	Ĺ	90110-MB0-000		E7	6
52464-MB0-701 .	G5	110	(7)		83613-MB0-9502B H3	131	B3	7	90110-ME4-000			
52464-MB0-911 .	G5	110			83615-303-000 F8	93	90003-MB2-000 F12				G9	11
52470-MB0-010 .	65	110	77100-MB0-910 F7	00	837A0-MB0-910ZA F8				90114-GB6-920 H		90201-700-000 61	10
				90	03/AU-MBU-9102A 18	93	90004-422-000	43	90114-MA5-671 E	5 62	90203-MB0-000	1
52470-MB0-910 .	65	110	77100-MB0-950	90	837A0-MB0-9102B F8	93	90006-MB0-010 B2		E	5 64	90206-590-000 B4	

		~	Part Number Ir	ndex					Part Number Inde	ex 🛛
Part Number	Grid	Page	Part Number Gri	-9-	Part Number Grid	Page	Part Number Grid	Page	Part Number Grid P	age Part Number Grid Pa
0208-425-870		125	90506-634-000 G6		91204-MB0-003 C9	43	91308-283-000 B12	24	92000-06020-4J G9 1	19 93700-03006-0G F6 8
0241-MB0-000		43	G8	116	91204-MB0-013	43	91309-MA6-000 B11	22		05 93700-04008-0B E3 5
0242-MB0-000		43	90510-107-720 B8		91204-425-003	27	91309-MB0-003 B12	24		91 93700-05020-0G E3 5
90302-425-830		69	90525-001-000	27	91205-MB0-771	43	D1	51	-	
90303-MB1-000		57	90541-MB0-000 B1	2	91205-MG7-003	43	91310-KE8-003 B4	9		13 93892-04008-08
90304-GA6-003	G5	111	90542-MB0-000	2	91209-MB0-003 B10	21	BS	10	1	
	G6	112	81	3	91210-MB0-003 C1	27	D1	50		17 93892-04014-00 C11 4
0304-KA2-000	E7	67	90543-273-000 E1	0 73	91210-MB0-013 C1	27	D1	51		74 93892-04016-00 C12 4
0304-438-000	F 12	101	90544-283-000 E1		91252-MC7-003 F1	79	91310-MC7-003 E2	57	92101-06012 F5	86 93892-05008-08 C11 4
0305-MC0-003	F4	85	90545-300-000 B2	5	91254-KAZ-003 E10	73				86 93892-05012-00
0308-ME5-000	G4	109	D1		91254-MA1-731 65	111	E11 91311-MB0-003 B12	74		05 93892-05012-07 F11 9
90312-МВО-700	G4	109	E5		91254-461-003 E10	73		24		19 93892-05020-07 E4 6
90313-MB0-000		109	E6		91254-461-004 E10		D1	51	92300-05012-0A E1	54 93892-05028-07 E4 6
90315-504-000		93	90557-MB0-000 F1		91257-MC7-003 G5	73	91311-PH7-003 E11	74	92301-05012-0A E1	55 93892-05045-07 E4 6
90324-MB0-700		89	90558-MB0-000			111	91313-МВО-003 В12	24	92600-06020-0G F6 8	89 E4 6
0355-469-000		109	90601-300-000		91258-410-013 F1	79	D2	52	92700-06045B2	5 93893-04008-08 G10 12
0380-MB2-000		115	90601-438-730 E1		91261-MB0-003 F5	86	91313-MG7-004 B12	24		7 93893-04012-08 E5 6
90381-MB0-010		85			91261-MB0-005 F5	86	D2	52	92700-06045-0E B2	5 E6 6
90402-428-000		9	90651-MA5-671 E5	62	91262-MB2-005 G5	111	91313-393-003 B12	24	В3	7 93893-04012-18 E5 6
90405-463-000		•	90651-377-003 E6		91265-MB0-003 F5	86	91314-MB0-003 C1	27	92700-08050-3B E11 7	74 E6 6
		11	90672-SA0-003 G9		91268-463-003 64	109	D2	52		24 93893-05010-08 G10 12
90407-MB0-000		39	90701-MB4-000 B1		91271-MB0-000 G4	109	91314-MJ0-000 C9	43		• • • • • • • • • •
0425-300-000		21	90702-MB0-000 B8	17	91271-MB0-003 G4	109	D2	52		
	D1	51	90703-MB0-000	43	91271-MB0-004 G4	109	91314-300-000	43		7         93893-06012-07          G10         12           5         93893-06016-08         69         14
0431-MB0-000		91	90704-MB0-000 B5	11	91271-MB0-013 G4	109	D2	52		
0432-MB0-000		15	90741-413-000	35	91271-MK3-003 G4	109	91315-MB0-013 C8	41		/ / / / / / / / / / / / / / / / / / / /
0432-MB0-010		15	90841-001-000 G1	2 125	91301-MB0-000 C8	41		52		74 93901-22180 G11 12
90439-MB0-000		21	91008-кк6-000 В7	15	D1	51	91316-MJ8-003 B6	13	97401-06025-00 88	17 93901-32220 E3 5
90441-028-010		125	\$1008-300-008 C9	43	91301-PC9-003 B12	24	91318-ME5-003 E11	74		17 93901-34320
90452-323-000	B2	5	91008-362-000 B7	15	91301-027-000 E2	57				21 93901-34680
	B3	7	91008-374-003	39	91301-147-023	41	G5 91320-MB0-000 B11	111	93494-06025-08 G10 12	
90452-371-000		37	91010-нс0-003 В7	15	D1	51	91335-567-000	22	93500-03010-0G E2 5	57 93903-36120 F7 9
0453-MB0-770		37	91011-MB0-003	43	91301-250-000 B6	13		41		57 94001-03000-0S E3 5
0454-428-000		37	91011-MB0-004	43			D2	52		57 94001-06000-0S E3 5
0455-MB0-770		37	91012-MB0-003 C9	43	D1 91301-469-003 E10	51	91353-MB0-003 F5	86		57 94001-06200-0S E3 5
0456-MB0-770		37	91015-KT8-005 E8	69		73	91355-MB0-003 F5	86	93500-04006-0н F8 9	23 94002-03000-0S E3 5
0457-MB0-770		37	91015-MB4-771 E8	69	G5	111	91355-MB0-005 F5	86		96 94002-06000-05 G1 10
0459-MB0-000		15	91016-KT8-005 E8		91302-MB0-013 B10	21	91356-MB0-005 F5	86	93500-04006-1H F8 9	93 94002-06020-0s G1 10
0461-286-000		37	91016-MB4-771 E8	69	D1	51	91356-371-000 E11	74	F10 9	96 94002-06200
0461-357-000		5	91022-MB0-003 B8	69	91302-MC7-611 E12	77	91357-MB0-000 F3	83	93500-04010-0A C12 4	9 94002-10070-05 G3 10
	C1	27	91022-110-003 188	17	91302-001-020 F5	86	91358-MB0-000 F3	83		17 94021-08020-05 E3 5
0462-323-000		37	91022-MB0-004 B8	17	91305-MC7-003 E11	74	91359-MB0-000 F5	86		5 94030-08000 E11 7
0471-580-000	••••		91022-415-008	37	91305-323-000 E10	73	91361-MB0-000	109		7 94050-05060 F10 9
0481-259-000		85	91024-MB0-003 B7	15	G5	111	91399-MB0-003 E11	74		74 94050-06000 E5 6
0485-KE8-000	••• 87	15	91024-MB0-004 B7	15	91306-MC7-003 E11	74	91403-663-000 В10	20	<b>O</b> 77766 66666 66	E6 6
0403-KE0-000	•• 85	11	91051-MB0-005 F4	85	91306-PJ4-000 E2	57	F8	93		
0486-MB0-000	••B5	11	91051-719-003	39	E11	74	91455-MB0-010 E11	74		
0487-MB0-000	••••	39	91052-MB0-003 F4	85	91307-MB0-003 C8	41	91456-MB0-000 G6	113		
0488-MB0-000		24	91052-MB0-005 F4	85	D1	51	91456-371-770 E7	67		01 F12 10
100 MD0 000	C7	39	91058-MG9-680 E7	67	91307-PH7-660 G10	121	E8	68		19 G9 1
0489-MB0-000		39	91058-MG9-681 E7	67	91307-425-003 B6	13	92000-06008-0A E11	74		<sup>75</sup> G11 12
0501-MB0-000	812	25	91061-MB0-005 F4	<b>8</b> 5	D1	51	92000-06012 F5			52 94050-06080 F7 9
0502-МВО-000	G12	125	91062-MB0-013 F5	86	91307-611-000 G10	121	92000-00012	86 105	E6 6	65 G3 10
0503-428-900	• • E7	67	91066-MC7-004 G4	109	91308-MB0-003	43		105		52 94050-08000 F12 10
0506-425-830	• • E8	69	91101-MB0-003 C7	39			92000-06016-0H F7	91	E6 6	55 94050-10000 G12 12
0506-634-000	•• F7	91	91101~516-000 B8	17	D1 91308-MC7-003 E11	51	G6	113		57 94050-10080
				17		(4	G8	116	C7 3	59 G12 12
AMERICAN HONDA										

Part Number Index         Part Number Index           94:057-1000						
$ \begin{array}{cccccccccccccccccccccccccccccccccccc$	Grid	G	Gri	Grid	rid	
94.101-06000       68       116       94.001-1507-0.0       11       27       97.071-0507-0.0       12       27       97.071-0507-0.0       12       27       97.071-0507-0.0       12       27       97.071-0507-0.0       12       27       97.071-0507-0.0       12       27       97.071-0507-0.0       12       27       97.071-0507-0.0       12       27       97.071-0507-0.0       12       27       97.071-0507-0.0       12       12       97.071-0507-0.0       12       12       97.071-0507-0.0       12       12       97.071-0507-0.0       12       12       97.071-0507-0.0       12       12       97.071-0507-0.0       12       12       97.071-0507-0.0       12       12       97.071-0507-0.0       12       12       97.071-0507-0.0       14       13       97.071-0502-0.0       16       87.0       97.01       12       97.01       12       97.01       12       97.01       12       97.01       12       97.01       12       97.01       12       97.01       12       97.01       12       97.01       12       97.01       12       97.01       12       97.01       12       97.01       12       97.01       12       97.01       12       97.01       12       97.01				. 82	~	
Ward Tree Bar         C C        C C         C C <t< td=""><td>B3</td><td></td><td></td><td></td><td></td><td></td></t<>	B3					
$ \begin{array}{cccccccccccccccccccccccccccccccccccc$						
$ \begin{array}{cccccccccccccccccccccccccccccccccccc$	B3					
94-01-06000          64         11         27         9570-0601-07          12         9570-16012-00          66         13         9600-95925          9600-95926          9600-95926          9600-95926          9600-95926          9600-95926          9600-95926          9600-95926          9600-95926          9600-95926          9600-95926          9600-95926          9600-95926 </td <td>B2</td> <td> B</td> <td>B2</td> <td>. B2</td> <td>ź</td> <td></td>	B2	B	B2	. B2	ź	
$ \begin{array}{cccccccccccccccccccccccccccccccccccc$	B3					
$ \begin{array}{cccccccccccccccccccccccccccccccccccc$	B2	B	B2	. B2	ź	
$\begin{array}{cccccccccccccccccccccccccccccccccccc$	B3	B	B3	B3	3	
6 11         12         F6         89         9570-08022-00          F7         91         C8         40         9800-5922            9410-08800          64         11         9570-08025-00          77         91         66         113         970         66         113         970         66         113         970         66         113         970         9600         9600         900         9600         900         9600         970         9600         970         9600         970         9600         970         9600         970         9600         970         9600         970         9600         970         9600         970 <td< td=""><td>B2</td><td> B</td><td> B2</td><td>. B2</td><td>Ż</td><td></td></td<>	B2	B	B2	. B2	Ż	
$ \begin{array}{cccccccccccccccccccccccccccccccccccc$	83	83	83	83	3	
94/10-106800	B2	B	в2	. B2	2	
$ \begin{bmatrix} 53 & 58 \\ 75 & 67 \\ 75 & 67 \\ 75 & 67 \\ 75 & 67 \\ 75 & 67 \\ 75 & 67 \\ 75 & 67 \\ 75 & 67 \\ 75 & 67 \\ 75 & 67 \\ 75 & 67 \\ 75 & 67 \\ 75 & 67 \\ 75 & 67 \\ 75 & 67 \\ 75 & 67 \\ 75 & 67 \\ 75 & 77 \\ 7$	В3	B	В3	B3	3	
$ \begin{array}{cccccccccccccccccccccccccccccccccccc$	в3	B	B3	в3	3	
$ \begin{array}{cccccccccccccccccccccccccccccccccccc$	В4	B	B4	В4	4	
$ \begin{array}{cccccccccccccccccccccccccccccccccccc$	••••G9	G <sup>r</sup>	69	. 69	<b>,</b>	
44.01-08000	G10					
$ \begin{array}{cccccccccccccccccccccccccccccccccccc$	F8	. <b></b> Fl	F8	. F8	3	
$\begin{array}{cccccccccccccccccccccccccccccccccccc$	••••F9	. <b></b> F <sup>r</sup>	F9	. F9	•	
$\begin{array}{cccccccccccccccccccccccccccccccccccc$	F9	F <sup>r</sup>	F9	. F9	)	
$ \begin{array}{cccccccccccccccccccccccccccccccccccc$	F9					
$ \begin{array}{cccccccccccccccccccccccccccccccccccc$	••••F10	F	F1	. F1C	10	
$\begin{array}{cccccccccccccccccccccccccccccccccccc$	F10	F	F 1	F 10	10	
$\begin{array}{cccccccccccccccccccccccccccccccccccc$	H1	H	Н1	. н1	1	1
$\begin{array}{cccccccccccccccccccccccccccccccccccc$						1
$\begin{array}{cccccccccccccccccccccccccccccccccccc$	н1	Н	н1	. н1	1	1
$\begin{array}{cccccccccccccccccccccccccccccccccccc$						1
$\begin{array}{c ccccccccccccccccccccccccccccccccccc$						1
$\begin{array}{c c c c c c c c c c c c c c c c c c c $						1
$\begin{array}{c c c c c c c c c c c c c c c c c c c $						1
$\begin{array}{c c c c c c c c c c c c c c c c c c c $						1
$\begin{array}{cccccccccccccccccccccccccccccccccccc$						1
$\begin{array}{cccccccccccccccccccccccccccccccccccc$	H2					1
$\begin{array}{cccccccccccccccccccccccccccccccccccc$						1
$\begin{array}{cccccccccccccccccccccccccccccccccccc$						
$\begin{array}{cccccccccccccccccccccccccccccccccccc$						
$\begin{array}{cccccccccccccccccccccccccccccccccccc$	20 012	J C	•••01	. 012	12	
$\begin{array}{cccccccccccccccccccccccccccccccccccc$	JU C12	J C	••••	. 012	12	
$\begin{array}{cccccccccccccccccccccccccccccccccccc$						
$\begin{array}{cccccccccccccccccccccccccccccccccccc$		J L	•••U/	. 112	12	
$\begin{array}{cccccccccccccccccccccccccccccccccccc$						
$\begin{array}{cccccccccccccccccccccccccccccccccccc$	D1	U	וט	וט		
94251-06000						
$\begin{array}{cccccccccccccccccccccccccccccccccccc$						
$\begin{array}{c ccccccccccccccccccccccccccccccccccc$						
94301-08140       95700-06022-00        CB       41       95701-06040-00        C1       27       96000-06035-00        B9       19       F4       84         B3       7       95700-06025-07        G11       122       95701-06040-08        G3       107       96000-06035-02        E1       55       96150-63020-10        F1       79         B6       13       95700-06032-00        C1       27       95701-06045-00        B12       25       C1       27       96000-06035-08        E11       75         B12       24       95700-06035-08        F8       93       C1       27       96000-06040-00        B12       25       96000-06040-00        E11       75         C1       27       95700-06040-00        C1       27       95701-06045-07        B12       25       96000-06040-00        E12       76         C1       27       95700-06040-00        C1       27       95701-06045-07        B12       25       G11       122       96220-60150						
B6       13       95700-06028-00        C1       27       64       108       96000-06035-07        B6       13       F2       80         B10       21       95700-06032-00        C1       27       95701-06045-00        B12       25       C8       41       96211-05000        E11       75         B12       24       95700-06035-08        F8       93       C1       27       96000-06040-00        B9       19       E12       76         C1       27       95700-06040-00        C1       27       95701-06045-07        B12       25       611       122       96220-60150        B8       17						
B6       13       95700-06028-00       27       64       108       96000-06035-07						
B10 21 95700-06032-00 C1 27 95701-06045-00 B12 25 B12 24 95700-06035-08 F8 93 C1 27 95700-06040-00 C1 27 95701-06045-07 B12 25 C1 27 95700-06040-00 C1 27 95701-06045-07 B12 25 G11 122 96220-60150 B8 17						
B12 24 95700-06035-08 F8 93 C1 27 96000-06040-00 B9 19 E12 76 C1 27 95700-06040-00 C1 27 95701-06045-07 B12 25 G11 122 96220-60150 B8 17						
$C_1 = 27 - 95700 - 06040 - 00 \dots C_1 = 27 - 95701 - 06045 - 07 \dots B12 = 25 - G11 = 122 - 96220 - 60150 \dots B8 = 17 - 17 - 17 - 17 - 17 - 17 - 17 - 17$						
P400-12200 B2 5 95700-06040-08 G3 107 C1 27 96000-06060-07 B10 21 B9 18						
B3 / 95700-06045-00 B12 25 95701-06050-00 C1 27 96000-06070-00 B10 21 96700-06022-17 E5 62						
94305-20141 F8 93 C1 27 95701-06060-00 C1 27 96001-06010-07 G11 122 E6 65						

16

	escr	ipti	on Index				De	es	cript	ion Index			
	Page R	ef. No.	Description C	Grid	Page Re	et. No.	Description Grid	Pag	je Ref. No.	Description	Grid	Page	Ref. N
(A)				:9	43	19	BOLT, FLANGE, 6X10	11	9 26	BOLT. FLANGE, 6X60		21	2
				C9	43	20	G11	12	2 40		C1	27	2
ALTERNATOR ASSY	18	5	BEARING, HEAD PIPE LOWER	E <b>8</b>	69	19	G11	12	2 42	BOLT, FLANGE, 6X70		21	Ž
ALTERNATOR ASSY. PULSE B8	16	8	BEARING, HEAD PIPE UPPER	E8	69	18		12			B12	25	2
ARM ASSY., SHOCK G5	110	13	BEARING, NEEDLE, 19 16	F 5	86	30	BOLT. FLANGE, 6X100	2		BOLT. FLANGE, 6X90			
G5	110	14		26	37	26	BOLT FLANGE 6X12 B2			BOLT FLANGE 0X90		27	2
ARM COMP, CAM CHAIN TENSIONER	11	15		38	17	15			5 25	BOLT, FLANGE, 8X14	B8	17	2
ARM COMP. GEARSHIFT G1	102	3		30 37	••		B9		9 12	BOLT. FLANGE, 8X15		91	1
ARM COMP. NEUTRAL STOPPER C7	38	10			15	18	C1	2		BOLT, FLANGE 8X16	. E1	54	1
				37	15	17	٢2	2	8 31		G2	105	2
ARM COMP. SHIFT DRUM STOPPER C7	38	11		F4	85	27	G10	12	1 31		G12	125	2
ARM, RR. BRAKE	80	9	BEARING, RADIAL BALL, 5206	:9	43	21	BOLT FLANGE, 6X14	1	2 25	BOLT. FLANGE, 8X19		67	1
ARM, VALVE ROCKER	9	6		F4	85	28	C8	4		BOLT. FLANGE, 8X22	F6	89	z
AXLE FR. WHEEL	78	3	BEARING, RADIAL BALL, 6302UU	F 1	79	18	E9		0 2	BOLT, FLANGE, 8X25			
AXLE. RR. WHEEL F2	80	1		F3	83	10	BOLT. FLANGE, 6X16			DULI, FLANGE, 0X25		80	1
				22	28	32					F7	91	2
				26	37		60	3			G6	113	2
(B)				-		29	۲٦	3		BOLT, FLANGE, 8X27	. F4	85	2
(6)				F 4	85	29	C8	4	1 30	BOLT, FLANGE, 8X32	. C7	39	2
				27	39	25	G1	10	3 24		G4	109	2
BAG, TOOL	126	2		54	109	25	BOLT. FLANGE. 6X20	1	5 20	BOLT, FLANGE, 8X37		101	1
BAG, TOOL 200MM	126	2	BLOCK SET, CYLINDER	21	26	1	89	1			F12	101	z
BALL, STEEL, #5	75	68	BODY, KEY	8	92	13	F7	9	• • •	POLT DI ANOS AVAS			
BAND B1, WIRE	59	5		E 10	73	35				BOLT, FLANGE 8X45		27	2
	118	12		32	5		F12	10		BOLT, FLANGE 8X49	. E12	77	2
G9 BAND, INSULATOR	, 10	9		_	-	20	G1	10	-	BOLT, FLANGE, 8X50	. c2	28	2
BZ	4	~		33	7	16	BOLT, FLANGE, 6X22	2	1 21	BOLT, FLANGE, 8X55	. E12	77	2
B3	7	9	BOLT-FLANGE. 6X12	510	121	31	с8	- 4	1 28	BOLT, FLANGE, 8X60		125	2
	100	8	BOLT-WASHER 6X25	38	17	17	с8	4	1 31	BOLT, FLANGE, 8X65		43	2
BAND, L MUFFLER	100	10	G	510	121	32	BOLT, FLANGE, 6X25	2		BOLT, FLANGE 8X80		28	3
BAND, R. EX	100	7	BOLT, BATTERY SETTING	9	95	3	c8	4		BOLT, FR. DISK, 8X57			-
BAND. R. MUFFLER	100	9	BOLT. CAM CHAIN GUIDE A		11	7		12		BOLT, FR. DISK, 8X57	. 1 1	79	1
BAND. SELF LOCK	67	17	BOLT. CAP. 6X20		89	20				BOLT, FR. DISK, 8X59		79	1
BAR ASSY. SIDE STAND G3	106	1		-			BOLT, FLANGE, 6X28	1		BOLT, HEX. SOCKET, 8X32		67	1
BAR COMP. L FOOTPEG G2	104	12			33	7	в10	2		BOLT, HEX. SOCKET, 8X50		113	1
BAR COMP. R. FOOTPEG		12	BOLT. DRAIN PLUG, 12MM		24	20	B12	2	5 26	BOLT, HEX., 6X12	. F5	86	3
	104	3	BOLT. FLANGE SOCKET, 6X25		132	13	C1	2	7 19	BOLT, HEX. 6X16	. B12	24	1
BAR, L. PILLION FOOTPEG G2	105	17	BOLT. FLANGE SOCKET. 8X85	:9	43	14	C9	4	3 27		F4	85	2
BAR, R. PILLION STEP	104	16	BOLT. FLANGE 10X190	55	111	23	BOLT, FLANGE, 6X32	1			F7	91	1
BAR. SEAT LOCK	90	5	BOLT. FLANGE 10X20 G	52	105	30	c1	2					
BAR, STEP HOLDER	105	20	BOLT, FLANGE, 10X220		125	24		-			G2	105	2
BASE COMP., CONTACT	67	- 4	BOLT. FLANGE 10X345		125	23		1			G6	113	1
BASE AIR CLEANER	46	24	BOLT. FLANGE 10X34				89	1			6 <b>8</b>	116	
BASE, HEAD COVER B1	2	3			85	22	C8	4		BOLT, HEX., 6X20		119	2
BASE TURN SIGNAL G7	114	2	BOLT, FLANGE, 10X48		111	25	E1	5	5 15	BOLT, HEX., 6X8	. E11	74	6
		-	BOLT. FLANGE, 10X50		77	26	F8	9	3 29	BOLT, HOLDING	. F6	88	
BATTERY	95	1	BOLT, FLANGE, 10X53	55	111	22	BOLT. FLANGE. 6X40	1	9 15	BOLT, L. RR. SWINGARM PIVOT	64	109	1
BATTERY ASSY	95	1			111	21	C1	2	7 21	BOLT, OIL		107	1
BEARING A. CONNECTING ROD	33	8	BOLT. FLANGE 10X65	512	125	22		10		BOLT, OIL CONTROL		5	
BEARING A. CRANKSHAFT	33	10	BOLT. FLANGE, 10X82	5	111	24		12			. BZ	-	1
BEARING B. CONNECTING ROD	33	8	BOLT. FLANGE, 12X40 B	18	17	12						62	1
BEARING B. CRANKSHAFT C4	33	10		39	19	10		2			E6	65	-
EARING C. CONNECTING ROD C4	33	8					C1	2		BOLT, OIL, 10X34		62	1
BEARING C. CRANKSHAFT C4	33	10	BOLT. FLANGE, 12X45		17	12	C1	2		BOLT, PANEL STOPPER		109	Z
				39	19	10	BOLT. FLANGE. 6X50 C1	2	7 24	BOLT, PIN	E12	77	1
	33	8	BOLT. FLANGE, 6X10	8	69	21	BOLT. FLANGE. 6X52		4 10	BOLT, R. CONTROL LEVER PIVOT	F5	62	1
BEARING D. CRANKSHAFT C4	33	10	E	12	37	28	RZ		7 10		E6	64	1
BEARING E. CONNECTING ROD C4	33	8	F	8	93	28	BOLT. FLANGE. 6X54		4 11				
BEARING E. CRANKSHAFT C4	33	10		11	99	33				BOLT, R. RR. SWINGARM PIVOT		109	
BEARING, BALL 16005 C7	39	25			113	19	B3 BOLT. FLANGE. 6X55		7 11	BOLT. RECESSED, 5X12		55	
				101		191	BOLT. FLANGE. 6X55		1 15	BOLT, SIDE STAND PIVOT	C7	106	•

J1

D	esc	ripti	on Index			
Description Grid	Page	Rel. No.	Description	Grid	Page	Ref. No.
BOLT, SIDE STAND RUBBER SET	106	11	BOOT, PISTON CASE	E10	73	30
BOLT, SLOT, 5X12	54	14	BOSS, OIL FILTER	B11	23	12
BOLT. SOCKET	- 73	48	BOX ASSY, FUSE	. F8	92	5
G2	105	22		F8	92	6
BOLT, SOCKET, 10X25	125	21	BOX ASSY, PILOT	. E2	57	17
BOLT, SOCKET, 10X30	69	15	BOX ASSY, PILOT LOWER	. E2	57	19
G12	125	25	BOX ASSY, PILOT UPPER		57	18
BOLT, SOCKET, 10X35	105	21	BOX ASSY. SPEEDOMETER GEAR		79	9
BOLT. SOCKET. 10X40 E12		23	BOX ASSY. TOOL		92	12
BOLT, SOCKET. 6X22 E5	62		BRACKET ASSY, CAM CHAIN TENSIONER		10	3
E6	65			. 67	10	2
BOLT, SOCKET, 6X23	62		BRACKET COMP., CAM CHAIN TENSIONER	-		
			HOLDER		11	16
E6	64	15	BRACKET COMP., L.		54	8
BOLT. SOCKET. 7X38 E7	67	13	BRACKET COMP., L. FR	E12	77	9
BOLT, SOCKET, 8MM E10			BRACKET COMP., L. STEP		104	5
BOLT, SOCKET, 8X11	85	19	BRACKET COMP., R.		54	9
BOLT. SOCKET, 8X16 G7	115	20	BRACKET COMP., R. FR.		77	20
BOLT, SOCKET, BX17	73	49	BRACKET COMP., R. STEP	G2	104	4
BOLT, SOCKET, 8X22	43	13	BRACKET, L ELECTRIC PARTS	. G9	118	15
BOLT. SPECIAL FLANGE, 8X16	54	12	BRACKET, L. RR. TURN SIGNAL	. G7	115	17
BOLT, SPECIAL FLANGE, 8X26 E1	54	13	BRACKET, LICENSE PLATE	_	112	13
BOLT, SPECIAL FLANGE, 8X28 G1	103	15	BRACKET, R. ELECTRIC PARTS		118	13
BOLT. SPECIAL FLANGE, 8X45		21	BRACKET, R. RR. TURN SIGNAL		115	16
BOLT. SPECIAL 6X29 B1	2		BRACKET, SIDE STAND RUBBER		106	9
BOLT. SPECIAL 7X18	39	-	BRAKE PAD KIT			
BOLT. STUD. 10X50 F4	85	20			77	NI
BOLT, STUD. 6X32 B2			BRAKE SHOE KIT		81	NI
	5		BRAKE SHOE SET		81	NI
B3	7		BREATHER ASSY.		84	4
BOLT. STUD. 6X45	5		BRIDGE, CALIPER BRACKET		77	12
B3	7		BRIDGE FORK TOP		67	8
BOLT STUD. 6X50	5		BULB		56	1
B3	7	16	BULB, HEADLIGHT	.E1	54	5
BOLT, STUD. 8X50 E11	74	62	BULB, TAILLIGHT	. G8	116	4
BOLT. TIE ROD	103	14	BULB, TURN SIGNAL	. G7	115	18
BOLT. UBS. 10X34	82	7		G7	115	19
BOLT. UBS 7X15	11	17	BULB, WEDGE BASE		56	1
BOLT, UBS, 8X100	43	11	BULB, WEDGE BASE 12V3W		56	z
BOLT, UBS, 8X151 B2	4	•••	BULB, 12V60/55W H4		54	5
B3	7		BUSH		64	3
BOLT, UBS, 8X60 C9	43		BUSH, GUIDE		71	د 13
BOLT, UBS, 9X108	27		BUSH, SLIDER			-
BOLT, UBS, 9X177 B2	4				71	14
B3	47	••		E10	72	15
	26	-				
	26		(C)			
BOLT, UBS. 9X91	4		1			
B3	7	. –	CABLE ASSY, SPEEDOMETER	. E2	57	21
BOLT. UBS. 9X98	27	10	CABLE COMP. A, THROTTLE	E3	59	1
BOOT	77	15	CABLE COMP. B. THROTTLE	E3	59	2
BOOT COMP., RR. SHOCK G5	111	20	CABLE COMP., CHOKE		59	3
BOOT. JOINT G4	109	14	CABLE BATTERY GROUND	_	96	11
BOOT. MASTER CYLINDER E4	61	12	CABLE BATTERY STARTER		95	5
Eó	64	12	CABLE INNER			
BOOT. PIN .		16	CABLE INNEH		57	22
EIC	()	10	UNDLE STANIEN MUTUR	. 17	95	6

	cat	nhu	on Index		
Description Grid	Page	Ref. No.	Description Grid	Page	Ref.
CALIPER ASSY, L. FR	76	3	CASE, HEADLIGHT	54	
CALIPER ASSY., R. FR	77	17	CASE, RR. COWL F7	90	
CALIPER COMP. L	76		CASE, THERMOSTAT C8	40	
CALIPER COMP., R. E12	77	18	CENTER, CLUTCH B7	14	
CAM RR. BRAKE	80		CHAIN, CAM	10	
CAM, DAMPER	108		CHAIN, OIL PUMP		
CAMSHAFT COMP., FR. EX. B4	8	4			
CAMSHAIT COMP., FR. IN	8	2	CHAMBER COMP., EX		
CAMSHAFT COMP., RR. EX	8		CHAMBER SET, FLOAT		
	-		CIRCLIP	62	
CAMSHAFT COMP., RR. IN	8	3	CIRCLIP, INTERNAL, 18MM	65	
CANISTER COMP	132		CIRCLIP, INTERNAL, 50MM E10	) 73	
САР G5	110	-	CIRCLIP. 25MM	37	
CAP A, CONNECTING	40	7	CLAMP	) 20	
CAP ASSY. 1, COIL WIRE	117	5	F8	93	
CAP ASSY. 2. COIL WIRE	117	6	CLAMP A. WATER HOSE	40	
CAP ASSY. 4, COIL WIRE	117	7	CLAMP A, WATER PIPE C8	41	
CAP ASSY, VALVE	73	37	CLAMP B, WATER HOSE	40	
CAP B. CONNECTING PIPE	40	8	CLAMP B, WATER PIPE	41	
CAP COMP. FUEL FILLER	89	13	CLAMP, ALTERNATOR CORD 89	19	
CAP COMP., RADIATOR	120		CLAMP, CABLE	••	
CAP, AIR VALVE				112	
	110	-	CLAMP, COIL WIRE	118	
CAP, BLEEDER SCREW	20	14	CLAMP, DRAIN TUBE		
C8	41	21	CLAMP. PULSER CORD	13	
E12	76	2	CLAMP, RECTIFIER WIRE	92	
CAP, BREATHER F4	84	4	CLAMP, TUBE		
CAP, L. LOCK NUT G4	109	23	CLAMP, TUBE VENT	98	
CAP, MAIN GALLERY	26	4	CLAMP, WATER HOSE	40	
CAP, MAIN STAND PIPE	125	18	C8	40	
CAP, MASTER CYLINDER	61	8	G10	) 121	
E6	64	8	G1		
CAP, OIL FILTER	13	3	CLAMP, WIRE		
CAP, R. LOCK NUT	109	22	CLIP, AIR VENT TUBE	118	
CAP, RESERVE TANK	121	14	CLIP, BREATHER TUBE		
CAP, SOCKET BOLT	67	18		26	
			C11		
CAP, SOCKET BOLT, 8MM E11	74	60	F 1(		
G6	113		F1'		
CAP, STARTING CLUTCH ROLLER SPRING B8	16		Н4	132	
CAP, SWINGARM SIDE	109		CLIP, CLUTCH CABLE	110	
CAP, TAPPET ADJUSTING HOLE	84	1	CLIP, HARNESS G9	118	
CARBURETOR ASSY C 10	45	16	CLIP, HIGH TENSION CORD C1	26	
CARBURETOR ASSY. 1	45	17	CLIP, OVER FLOW TUBE	117	
CARBURETOR ASSY. 2 C10	45	18	CLIP, PISTON PIN, 15MM	15	
CARBURETOR ASSY. 3	45	19	CLIP, PISTON PIN, 18MM	35	
CARBURETOR ASSY. 4	45	20	CLIP, PULSER WIRE	17	
CASE ASSY, L PISTON	73		CLIP, TUBE, B10		
CASE ASSY, SIDE GEAR	42		H4	133	
CASE COMP. L LOWER E10	73		CLIP, TUBE, B12		
CASE COMP., R. LOWER	72				
CASE COMP., SIDE GEAR	42		F6 CLIP, TUBE, B7	89	
CASE, AIR CLEANER	97		F6	89	
CASE. COUPLER HOLDER	68		CLIP, TUBE, B8	133	
CASE. FINAL GEAR	84		CLIP, TUBE, C11		
CASE. FUSE	118		CLIP, TUBE, C12	1 99	
CASE GUIDE	110				

S AMERICAN HONDA MOTOR CO., INC. 1993

J2

S AMERICAN HONDA MOTOR CO., INC. 1993 149

Description Gr	d Page	Ref. No.	Description Grid	Page	Ref. No.
CLIP, TUBE, 105MM	2	19	COVER, COUPLER HOLDER	68	11
H4	133	19	COVER DAMPER	108	5
CLIP, WIRE HARNESS	10 20	12	COVER DUST	102	5
COIL COMP., IGNITION	117	2	COVER FAIRING BRACKET G11	123	5
GE	117	3	COVER FUSE	96	13
COLLAR A, ENGINE HANGER	12 124	15	COVER FUSE BOX F8	92	7
COLLAR B. ENGINE HANGER	12 124	16	COVER GEAR CASE F4	84	6
COLLAR B. RR. DISTANCE	85	18	COVER, HANDLE E7	67	7
COLLAR C. ENGINE HANGER G	12 125	17	COVER, INDICATOR SWITCH B9	18	.3
COLLAR COMP., FR. AXLE DISTANCE		5	COVER. L CANISTER H4	132	5
COLLAR BUSH G		7	COVER L ELECTRIC PARTS G9	118	19
COLLAR CANISTER MOUNTING		11	COVER L FR SIDE F11	99	26
COLLAR CHAIN CASE		1	COVER L RADIATOR G10	121	20
COLLAR. CONNECTING ROD		17	COVER LOWER E2	57	20
COLLAR, FR. FENDER		11	E8	68	20
COLLAR, FR. WHEEL SIDE		4	COVER, MAGNETIC SWITCH TERMINAL	95	7
COLLAR, FUEL TANK FR. MOUNTING	-	11	F9	95	9
COLLAR, FUEL TANK SETTING		19	COVER R CANISTER H4		
COLLAR, GEAR CHANGE PEDAL PIVOT		2		132	4
COLLAR GEARSHIFT DRUM STOPPER	–	12	COVER R ELECTRIC PARTS G9	118	18
COLLAR, GEARSHIFT PEDAL PIVOT			COVER R. FR. SIDE	99	25
		2	COVER R. RADIATOR G10	121	19
		•	COVER, RADIATOR HOSE G10	121	24
			COVER, RESERVE TANK G10	120	11
COLLAR, PISTON		19	COVER RR B10	20	1
COLLAR, RADIATOR MOUNTING		9	CUVER RUBBER E1	54	4
		22	COVER, SPEEDOMETER	57	9
COLLAR, RESERVE TANK SETTING		12	COVER, STARTING MOTOR TERMINAL	95	8
COLLAR, RR. AXLE DISTANCE		2	COVER, TACHOMETER	57	14
COLLAR, RR. COVER B		-	COVER, THERMOSTAT	40	3
COLLAR, RR, WHEEL SIDE		-	COWL SET, HR	90	7
COLLAR. SHOCK ARM			CRANKSHAFT COMP	33	9
65		16	CUP, PISTON	20	11
COLLAR, SPLINE, 25X12.5		16	CYLINDER ASSY., CLUTCH MASTER	64	1
COLLAR, SPLINE, 25X9.5		7	CYLINDER ASSY., CLUTC I SLAVE	20	7
COLLAR, SPRING		3	CYLINDER ASSY., FR. BRAKE MASTER E4	61	6
COLLAR, STAND RUBBER SETTING		8	CYLINDER SET, MASTER	62	13
COLLAR, 20X11.8		4			
COLLAR. 25.2X7 B7		13			
COLLAR 25X10		9	(D)		
COLLAR. 25X12		13			
OTTER, VALVE		15	DIAGRAM, VACUUM HOSE ROUTING	93	21
OVER A, CYLINDER HEAD		1	DIAPHRAGM E4	61	11
COVER ASSY. R. CRANKCASE		1	E6	64	11
OVER B, CYLINDER HEAD	12	2	DISK. CLUTCH FRICTION	14	5
COVER B. TERMINAL		10	DISK, L. FR. BRAKE	79	14
COVER COMP., WATER PUMP	10 20	5	DISK, R. FR. BRAKE	79	13
COVER SET. L SIDE		19	DRIVER 1, PLUS SCREW	126	13
COVER SET, R. SIDE		16	DRIVER 3. MINUS SCREW H1	126	14
COVER SET. VALVE	5 87	6	DRUM ASSY, GEARSHIFT	38	5
COVER. AIR CLEANER BASE	1 98	13	DRUM. GEARSHIFT C7	38	6
COVER. AIR CLEANER CASE	10 97	6	DUCT. AIR CLEANER IN. F10	97	10
F	0 97	7	DUST SEAL E12	77	8
COVER. ALTERNATOR BS	18	1	G5	111	27
COVER CLUTCH		1	DUST SEAL BRAKE CAM	80	6

C	esc	ripti	on Index		
Description Grid	Page	Ref. No.	Description Grid	Page	Ref. No.
DUST SEAL, CONNECTING ROD PIVOT 65	111	29	GASKET, FR. FORK DRAIN VALVE	73	50
DUST SEAL, FR. FORK E10	73	53	GASKET, HEAD COVER	2	4
DUST SEAL. STEERING HEAD	68	5	D1	50	3
E8	68	6	GASKET, INDICATOR SWITCH COVER	18	4
DUST SEAL 26X40X5	109	26	D1	51	4
DUST SEAL. 40X50X5	79	17	GASKET, LENS	114	6
			GASKET, MUFFLER	100	11
			F12	100	12
(E)			GASKET, OIL PAN	23	2
ELEMENT, AIR CLEANER	97	2		51	1
ELEMENT AIR CLEANER	89	16	GASKET, OIL STRAINER	23	8
EMBLEM, R. FUEL TANK F6	89	15	GASKET, PISTON CASE E10 GASKET, R. COVER B6	72	16
EMBLEM, RR. COWL F7	91	12	D1	13 51	2 2
EMBLEM, SIDE COVER F8	93	20	GASKET, SEAL	116	2 1
······································	/3		GASKET, SIDE GEAR CASE	42	5
			D1	51	5
(F)			GASKET, WATER PUMP COVER	20	6
			GAUGE, FEELER, 0.7 H1	126	3
FAN. COOLING G10	120	4	GAUGE, OIL LEVEI	13	4
FENDER A, RR G6	112	5	GEAR ASSY, FINAL	84	z
FENDER B, RR G6	112	7	GEAR COMP., STARTER CLUTCH	16	3
FENDER COMP., FR	70	1	GEAR COMP., STARTING CLUTCH	16	3
FILTER. OIL		10	GEAR SET, FINAL	84	5
FLANGE, FINAL DRIVEN	82	1	GEAR, COUNTERSHAFT FIFTH	36	14
FLANGE, STARTER CLUTCH	16	4	GEAR, COUNTERSHAFT FOURTH	36	11
FLOAT SET		3	GEAR, COUNTERSHAFT LOW	36	3
FORK, CENTER GEARSHIFT	38	2	GEAR, COUNTERSHAFT SECOND	36	6
FORK, R. GEARSHIFT	38 38	3	GEAR, COUNTERSHAFT SIXTH	37	17
FRAME COMP		3		36	8
FUNNEL AIR		21	GEAR, MAINSHAFT FIFTH	36	12
FUSE B	93	30	GEAR, MAINSHAFT FOURTH	36 36	10 5
G9	119	27	GEAR, MAINSHAFT SIZTH	37	15
FUSE F	96	21	GEAR, PRIMARY DRIVE	14	11
FUSE, BLADE	94	31	GEAR, SPEEDOMETER	79	10
F9	94	32	GEAR, STARTER REDUCTION	16	2
			GRILLE, RADIATOR	120	6
			GRIP	126	15
(G)			GRIP, L. HANDLEBAR E3	59	10
			GRIP, L. SIDE G6	112	12
GASKET			GRIP, R. HANDLEBAR E3	59	9
GASKET A, EX. PIPE	50		GRIP, R. SIDE	112	11
F 12 GASKET SET C12	100		GROMMET A, RR. COVER	20	3
GASKET SET	48		GROMMET A. SIDE COVER	93	17
F10		-	GROMMET B, RR. COVER	42	2
GASKET, ALTERNATOR COVER	97 97		GROMMET, AIR CLEANER CASE	92	15
D1	51	-	69 GROMMET, BREATHER TUBE	119	21
GASKET, CONNECTING CAP	41	22	GROMMET, SIDE COVER	123 89	4 14
D1	51		GUIDE A, CAM CHAIN	11	8
GASKET, CYLINDER HEAD	4	-	GUIDE B. CAM CHAIN	11	14
B3	6	6	GUIDE COMP. A, CAM CHAIN	11	6
D1	50		GUIDE, CLUTCH OUTER B7	14	3
	~			·	

@ AMERICAN HONDA MOTOR CO., INC. 1993 

J3

Description	Grid	Page	Ref. No.	Description	Grid	Page	Ref. No.
SUIDE, DRAIN PIPE	F 12	101	17	(1)			
GUIDE, EX. VALVE	B1	3	1				
	B3	6	1	INDICATOR, RR. BRAKE	F2	80	8
SUIDE, OIL SEAL	G4	108	8	INSULATOR, CARBURETOR	B2	4	8
					83	6	7
				INSULATOR, CLUTCH SLAVE CYLINDER	B10	20	8
(H)					D1	51	6
ANDLE EYE WRENCH. 120MM	н1	127	16				
IANDLEBAR	E7	67	6	(L)			
IANDLEBAR, COMP., R.	E5	62	14				
HARNESS, WIRE	68	117	9	JET, MAIN # 130	C 12	49	22
IEAD COMP., FR. CYLINDER	B1	3	2	JET. MAIN. # 122	C 12	49	21
IEAD COMP., RR. CYLINDER	83	6	4	JET, MAIN, #95	C12	49	21
IEADLIGHT ASSY.	E 1	54	1	JET. MAIN. ≠ 98		49	22
IEADLIGHT UNIT	E1	54	3	JET, NEEDLE		49	16
IOLDER	G7	114	7	JET. SECONDARY MAIN		49	22
IOLDER A. CAMSHAFT	B1	3	3	JET, SECONDARY MAIN, # 130		49	22
	B3	6	2	JET. SLOW. #40		49	23
IOLDER ASSY. A, CAM CHAIN TENSIONER	B5	11	11	JOINT B. BRAKE ARM		103	21
IOLDER ASSY. B. CAM CHAIN TENSIONER	B5	11	13	JOINT COMP., YOKE		108	1
IOLDER B. CAMSHAFT	B1	3	4	JOINT SET A FUEL		44	6
	B3	6	3	JOINT SET B. FUEL		45	13
OLDER SET. BRUSH	B11	22	5	JOINT SET C. FUEL		44	4
IOLDER 1C, FR. FORK AXLE	E11	75	67	JOINT SET D. FUEL		44	12
IOLDER BOOT	E10	73	32	JOINT SET E. FUEL		44	7
OLDER COUNTERSHAFT BEARING	69	42	6	JOINT, BOOST		6	8
OLDER, CROSS SHAFT BEARING	69	42	8	JOINT. BREATHER		98	22
IOLDER, GREASE	E8	68	8	JOINT, EX. PIPE		100	1
OLDER HELMET	F7	90	1	JOINT, FUEL TUBE		132	2
OLDER. IGNITOR	G6	112	8			84	11
OLDER, JET NEEDLE	C 12	49	17			121	13
	C 12	49	18	JOINT, TWO WAY	E4	61	5
OLDER, L. PILLION STEP		104	15				
OLDER. L. UPPER		67	11	(K)			
OLDER. MASTER CYLINDER	E4	61	9	(")			
	E6	64	9	KEY SET	F7	67	1
IOLDER, O-RING		84	12	KEY, BLANK		67	5
OLDER, R. PILLION STEP		104	14	KEY, WOODRUFF		35	11
OLDER R UPPER		67	9	KNOB, TRIP METER		57	12
OLDER, RR. SWINGARM GREASE		109	15			51	14
OLDER, UPPER		67	10				
ORN ASSY.	E8	68	2	(L)			
	E8	68	3	1-7			
OSE A RADIATOR		121	23	LABEL BATTERY CAUTION	G12	125	19
OSE B. FR. BRAKE		61	4	LABEL DRIVE CAUTION		89	18
OSE B. WATER		41	18	LABEL, FAN MOTOR FUSE		118	20
DSE. CONNECTING		40	4	LABEL FR. FORK CAUTION	F6	89	17
DSE, L FR. BRAKE		61	2	LABEL, FUSE		92	8
DSE. LOWER WATER		124	12	LABEL HELMET HOLDER		91	13
OSE. R. FR. BRAKE		61	3	LABEL, JACK UPPER WARNING		132	12
DSE. RADIATOR		121	17	LABEL, RESERVE TANK		121	29
OSE. WATER	68	41	15	LABEL, RR. CUSHION CAUTION		93	23

D	esc	ripti	on Index		
Decaliption Grid	Page	Ref. No.	Description Grid	Page	Ref. No.
LASSL TIRE CAUTION G4	109	17	NUT, FLANGE. 6MM E8	69	20
LENS TURN SIGNAL G7	114	3	F?	91	20
LEVER COMP., L. HANDLE E6	64	13	F 10	96	18
LEVER SET A. LINK	44	1	F 12	101	25
LEVER, CHOKE	59	4	63	106	13
LID, RR. COWL CASE	91	10	G9	119	22
LIFTER, DAMPER G4	108	3	G <b>1</b> 1	122	37
LINK SET A. STARTER	44	2	NUT. FLANGE, 8MM	101	26
LINK SET B. STARTER	44	5	G12	125	26
LINK SET C. STARTER	44	9	NUT. GOVERNOR ARM FIXING	103	16
LOCK, BEARING ADJUSTING	84	9	NUT, HEX., 10MM	106	12
F4	84	10	64	109	21
			NUT. HEX., 16MM	85	25
4.5			NUT. HEX., 3MM	58	31
( <b>M</b> )			E3	58	33
	-		NUT, HEX, 6MM	39	28
MAINSHAFT C6	36	1	E3	58	32
MARK, ACCESSORIES & LOADING CAUTION . F7	91	14	G1	103	17
MARK, FR. FORK	73	39	G1	103	18
METAL, BUSH	93	22	NUT, HEX. 8MM	75	64
METAL DOSH	110	6	NUT, INSTRUMENT SETTING	57	24
MIRROR, L	57	16	NUT, LOCK, 22MM	14	12
MIRROR, R. E4	60 60	12 11	NUT, LOCK, 30MM	43	16
MOTOR ASSY, STARTER	22	1	NUT, LOCK 64MM	43	17
MOTOR FAN G10	120	5	NUT, RR. AXLE U, 16MM	85	24
MUFFLER COMP. L	101	16	NUT. RR. SWINGARM PIVOT	109	24
MUFFLER COMP. R. F12	100	5	NUT. SPECIAL, 6X7	99	24
	100		NUT, STEERING STEM	93	24
			NUT, TAPPET ADJUSTING	67 9	15 17
(N)			101. Mill 21 / 2000 Mild	,	
NEEDLE. FR. JET	49	15	(0)		
C12	49	16	(O)		1
NEEDLE, RR. JET	49	15	O-RING	22	8
c12	49	16	B11	22	9
NET COMP., AIR CLEANER BASE	98	14	O-RING B, 6.8X1.9 E2	57	25
NUT B, BRAKE ROD ADJUSTING	103	22	E11	74	57
NUT CAP, 8MM E3	58	34	O-RiNG D, 13.8X2.4	74	55
NUT-WASHER, 6MM B11	22	7	O-RING E, 33.5X2	74	56
NUT, AXLE, 10MM	111	26	O-RING, 125X1.4	121	30
G5	111	31	O-RING, 13.5X1.4	121	30
NUT, CAP, 6MM	63	23	O-RING, 13.8X2.4 E11	74	55
EÓ	65	21	O-RING, 13X2.5	41	26
F12	101	22	D2	52	20
69	119	22	O-RING. 14.6X3.7	24	16
NUT, CONNECTING ROD	31	5	D1	51	14
NUT, FLANGE, 10MM	111	31	O-RING, 14.7X2.2	24	18
G12	125	31	D2	52	16
G12	125	32	O-RING, 14.8X2.2	24	18
NUT, FLANGE, 12MM	115	24	D2	52	16
NUT. FLANGE, SMM	96	17	O-RING. 16.8X1.9	77	27
NUT, FLANGE, 6MM	63	23	O-RING, 18.3X2.3	41	23
E6	65	21	D1	51	9
				~~~	3 153

152 NR CO., INC 1993

S AMERICAN HONDA MOTOR CO., INC. 1993 153

Description Index											
Description	Grid Pa	ige	Ref. No.	Description Grid	Page	Ref. No					
		24	17	PAN, OIL	23	1					
	D1	51	15	PANEL COMP., RR	80	3					
O-RING. 18X2.8	C1	27	16	PEDAL ASSY, GEARSHIFT	102	1					
	D2	52	17	PEDAL COMP. GEARSHIFT G1	102	4					
D-RING, 19X1.9	G4 1	09	28	PEDAL COMP., RR. BRAKE G1	102	11					
D-RING, 21.5X2	B4	9	19	PIECE B. OIL LOCK E10	73						
	D1	50	6	PIECE, CLUTCH JOINT B7	14	8					
D-RING. 22X1.9	F5	86	34	PIECE, OIL LOCKING E10	72	20					
		13	6	PIN A ARM B5	11	12					
		51	10	PIN A DOWEL 12X20 B2	5	24					
D-RING. 29X2.4		74	58		ر 7						
		43	25			20					
		52	_	PIN A. DOWEL, 8X14	5	23					
			18	B3	7	19					
	-	86	33	B6	13	8					
		21	19	B10	21	20					
		51	11	B12	24	23					
D-RING. 35.2X2.4	-	86	35	C1	27	17					
D-RING, 46X5X3.5		83	9	PIN B. JOINT	102	10					
		74	59	PIN C. PILLION STEP	105	28					
D-RING. 5.6X1.9	E11	74	54	PIN, COTTER. 2.0X32	24	22					
		11	30	PIN, COTTER, 25MM	80	11					
D-RING. 5.7X2.2	C9 -	43	24	G3	106	14					
1	D1	51	13	PIN. DOWEL 8X14	25	23					
D-RING, 5.8X1.9	E 10	73	54	PIN, DOWEL, 8X8	17	14					
	G5 1	11	30	PIN, HANGER RETAINER GROOVE, 4.0MM DIA E 12	77	21					
D-RING. 56.5X3.5	F3	83	8	PIN, KNOCK	45	22					
D-RING, 58.5X3.5	-	86	36	PIN, KNOCK, 8X14 B12	24	15					
D-RING, 58X2	-	41	24	PIN, LOCK, 6MM	11	22					
	-	51	12	PIN. LOCK. 8MM	12						
D-RING. 6.8X1.9		57	25	PIN, PARALLEL		23					
		74	57		73	34					
D-RING, 7.7X2.3	- • •	24	19	PIN, PISTON	16	1					
D-RING, 7.8X2.2		24			31	3					
D-RING, 70X3			19	PIN, PISTON, 10X33	16	1					
		43	25	PIN, RING GEAR STOPPER	84	13					
		52	18	PIN, SHIFT RETURN SPRING	39	19					
D-RING, 8.4X2.4	-	13	7	PIN. SPECIAL LOCK, 6MM	11	21					
DIL SEAL 125X25X8		27	14	PIN, SPLIT, 1.6X10	105	26					
DIL SEAL, 25X66X8.5		43	23	PIN, SPLIT. 1.6X12	103	19					
DIL SEAL, 34X50X7		86	31	PIN, SPLIT, 1.6X15	105	27					
DIL SEAL, 47X56X7		09	27	PIN, SPLIT, 1.6X25	105	27					
DIL SEAL, 60X80X8		86	32	PIN, SPLIT, 20X25	24	22					
DIL SEAL, 65X80X10.5		11	28	PIN, SPLIT, 20X35	24	22					
DIL SEAL, 8X18X5		21	18	PIN, SPLIT, 25MM	80	11					
DIL SEAL, 8X25X8		43	22	PIN, SPRING, 2X14 F8	93	27					
DRIFICE, OIL CONTROL		43	12	PIN, STEP BAR JOINT	104	2					
DRIFICE, PIN, 10X16	C9 4	43	18	PIN. 8X43.2	11	10					
ORIFICE PLATE	C6 :	37	24	PIPE A, OIL PATH	3	5					
DUTER COMP., CLUTCH	B7 .	14	2	B3	6	5					
DUTER COMP., STARTER CLUTCH	B8	16	5	PIPE A, WATER							
	- •		- [		40	13					
				PIPE ASSY, CLUTCH	64	5					
(P)				PIPE B, OIL PATH	4	6					
(* /				PIPE B. WATER	41	16					
PAD COMP., FR.	- 4	• /	ا _	PIPE COMP., L. FR. SHOCK	73	41					
		76	5	PIPE COMP., R. FR. SHOCK E9	71	10					

			on Index			
Description Grid	Page	Ref. No.	Description (	Grid	Page	Ref
PIPE, CONNECTING	40	6	(R)			
PIPE, L. RR. EX	100	13				
PIPE, L. SEAT	73	45	RADIATOR COMP.		120	
PIPE, MAIN STAND PIVOT	106	3	RAIL, RR. GRAB	F7	91	
PIPE. OIL	23	11	RECTIFIER ASSY., REGULATE	F8	92	
PIPE, OIL STRAINER	23	6	RECTIFIER ASSY., SILICON	68	117	
PIPE, R. RR. EX	100	6	REFLECTOR, L FR. REFLEX		121	
PIPE, SEAT	72	28	REFLECTOR, R. FR. REFLEX		121	
PIPE, THROTTLE GRIP	59	8	REFLECTOR, TURN SIGNAL	57	114	
PIPE, WATER OUTLET CONNECTING	40	5	RELAY COMP., TURN SIGNAL	56	112	
PISTON	31	2	RETAINER, BEARING		84	
E10	72	24	RETAINER, BRACKET		77	
E12	76	6	RETAINER, GEAR BOX		78	
PISTON COMP., VACUUM	49	14	RETAINER, VALVE SPRING		9	
PISTON SET, CLUTCH MASTER CYLINDER _ E6	64	4	RING B, STOPPER		110	
PISTON, SLAVE CYLINDER B10	20	9		:3	31	
PLATE E12	77	22		59	71	
PLATE A, DRUM	38			55	111	
PLATE A. ELEMENT SETTING F10		8	RING, DAMPER COVER		108	
PLATE B, CLUTCH B7		3	RING, HEADLIGHT		54	
PLATE B, DRUM SETTING	14	6	RING, PISTON		72	
	38	· · ·	RING, SEAL		22	
PLATE B. ELEMENT SETTING	97	4	RING, SNAP		73	
PLATE SET, STAY	44	11	RING, SPRING STOPPER		108	
PLATE SET. VALVE	48	7	RING, STOPPER		71	
PLATE BATTERY SETTING	95	2		9	71	
PLATE BEARING SETTING	36	2	-	54	108	
PLATE CLUTCH	14	6	ROD ASSY. A, FR. CONNECTING		31	
PLATE, CLUTCH PRESSURE	14	7	ROD ASSY, A, RR. CONNECTING		31	
PLATE COUPLER HOLDER	92	4	ROD ASSY. B, FR. CONNECTING		31	
PLATE DIAPHRAGM E4	61	10	ROD ASSY. B. RR. CONNECTING		31	
E6	64	10	ROD ASSY. C, FR. CONNECTING		31	
PLATE, DRUM CAM	38	7	ROD ASSY. C, RR. CONNECTING		31	
PLATE, DUST GUARD F4	84	7	ROD ASSY. D, FR. CONNECTING		31	
PLATE, FUEL TANK HEAT GUARD	123	6	ROD ASSY. D. RR. CONNECTING		31	
PLATE, HEAT GUARD	123	1	ROD ASSY, E, FR. CONNECTING			
PLATE, L ENGINE UPPER HANGER	124	13	ROD ASSY, E, FR. CONNECTING		31	
PLATE L SEAT LOCK F7	90	4	ROD ASSY, SHOCK CONNECTING		31	
PLATE, L SIDE F8	92	10	ROD ASSY, TENSION		110	
PLATE, OIL SEPARATE	26	3	ROD SET A STARTER LINK		111	
PLATE R. SEAT LOCK	90	3	ROD SET B, STARTER LINK		44	
PLATE, RR. FENDER	112	9			44	
PLATE SETTING	45	15	ROD, ADJUSTING		72	
PLIERS, 135	126	12			14	
PLUG. BREATHER TUBE F11	98	19	ROD, PUSH	:0	64	
PLUG, SPARK	5	26			102	
B3	7	21	ROLLER, 15X13		17	
PROTECTOR	61	?	ROLLER, 4X13.8		39	
E6	64	7	ROLLER, 6X15		17	
PROTECTOR, RR. EX. PIPE		1	ROTOR COMP		18	
PROTECTOR, TUBE	100	4	RUBBER A, MOUNTING		123	
	118	16	RUBBER A. STAND STOPPER		101	
PULLER, FUSE	92	9	RUBBER B, BATTERY TRAY MOUNT		93	
PUMP ASSY, OIL	23	3	-	511	123	
PUMP COMP., WATER	20	4	RUBBER C. MOUNTING	511	123	

J5

S AMERICAN HONDA MOTOR CO., INC. 1993 155

Grid Page Ref. No.

25

**J5** 

Description Index											
Description Gr	d Page	Ref. No.	Description Grid	Page	Ref. No.						
RUBBER D. MOUNTING	2 124	10	SCREW. OVAL 4X8	58	28						
RUBBER, BATTERY	95	i 4	SCREW, OVAL, 5X20 E3	58							
RUBBER, CANISTER MOUNTING	132	10	SCREW, PAN C 10								
RUBBER, FUEL TANK FR	89	10	SCREW. PAN, 2X6 E2	57							
RUBBER, FUEL TANK RR	89		SCREW, PAN, 3X10 E2	57							
UBBER. GEARSHIFT PEDAL			SCREW, PAN, 3X20	57							
UBBER, MAIN FOOTPEG											
UBBER. METER SETTING				17	18						
UBBER. MOUNTING B		-	C 12 SCREW. PAN. 4X15		19						
JBBER, MUFFLER MOUNTING	-				27						
JBBER. PILLION FOOTPEG			SCREW, PAN. 4X6	93	26						
JBBER, PURGE CONTROL VALVE	105	14	F 10		16						
MOUNTING	• • •	20	SCREW, PAN. 5X10	74	63						
			SCREW, PAN, 5X115	22	4						
JBBER, RADIATOR MOUNTING		-	SCREW. PAN. 5X28	5	22						
61			83	7	18						
JBBER. SEAT STOPPER		-	SCREW, PAN, 5X8	5	21						
JBBER, SHOCK		14	B3	7	17						
IBBER. SPEEDOMETER		11	SCREW, PAN, 6X12	19	11						
JBBER, STAND		7	SCREW, PAN. 6XB	101	24						
JBBER, STOPPER E1	0 73	29	SCREW, RIVET, 1.5X5	125	29						
JBBER. TACHOMETER	57	15	SCREW, RR. COVER	132	14						
			SCREW, SPECIAL, 6X8	115	21						
			SCREW, TAPPET ADJUSTING B4	9	16						
(S)			SCREW, TAPPING, 3X10 E3		-						
			SCREW, TAPPING, 3X8	58	30						
REEN SET, FUEL STRAINER	87	4	SCREW, TAPPING, 3X8	122	36						
REW SET				113	18						
REW SET A		•		115	22						
REW SET C		-	SCREW, TAPPING, 4X25	115	23						
REW-WASHER, 4X10 C1		-	SCREW, TAPPING, 6X12	91	19						
REW-WASHER, 4X12			SCREW, WASHER, 4X8	121	33						
			SCREW, WASHER, 6X16 G9	119	25						
ES			SCREW, 4MM	121	33						
			SCREW, 5X10 E11	75	63						
REW-WASHER, 4X16			SEAL SET, FR. FORK	73	38						
FGW-WASHER, 4X8		22	SEAL SET, FR. SHOCK E10	73	38						
REW-WASHER, 5X10 G1		- •	SEAL AIR CLEANER BASE F10	97	9						
CREW-WASHER. 5X12		33	SEAL, DUST	73	53						
F1	1 99	28	SEAL, DUST, 22X42X7	79	16						
G1	2 125	30	SEAL, OIL	27	15						
REW-WASHER, 5X20 E4	60	13	SEAL, OIL, 14X24X6	27	15						
REW-WASHER, 5X28	60	14	SEAL PISTON	77	19						
REW-WASHER, 5X45 E4	60	-	SEAL SHOCK ARM	110	19						
REW-WASHER, 5X8 C1		32	_								
REW-WASHER 6X12 G1		35	G5 SEAL, VALVE STEMB4	110	12						
REW-WASHER. 6X20 F1	1 99			8	1						
REW, BLEEDER B1	0 20	- · .		50	1						
C8			SEAL, WATER PIPE	41	25						
E1		20	D2	52	19						
REW, FLAT, 4X12	- ••	1	SEAT ASSY	90	2						
	62	21	SEAT, SPRING	71	4						
E6	65	19	E9	71	7						
REW, FLAT, 6X16	37	27	SEAT, VALVE SPRING INNER	9	14						
с7	39	27	SEAT, VALVE SPRING OUTER	ý	13						
REW, FLAT. 6X18.	1 98	12	SENDING UNIT, WATER TEMPERATURE C8	41	19						
REW, OVAL. 3X6 F6											

C	esc	ripti	on Index		
Description Grid	Page	Ref. No.	Description	Grid Pad	e Ref. No.
SHAFT COMP. GEARSHIFT FORK	38	4	SPRING, CLICK E		2 22
SHAFT SET, CROSS	43	10	SPRING, CLUTCH	37 1	4 9
SHAFT, SHIFT DRUM STOPPER PIVOT C7	38	13	SPRING, DAMPER CAM		
SHAFT, VALVE ROCKER ARM	9	7	SPRING, FR. BRAKE SHOE		
SHIM A PINION GEAR	85	15	SPRING, FR. SHOCK		
SHIM A, STOPPER PIN	85	14	SPRING, FR. SHOCK REBOUND		
SHIM B, PINION GEAR	85	15	SPRING, FR. VACUUM PISTON		
SHIM B. STOPPER PIN	85	14	SPRING, FUEL TUBE COVER F	5 8	
SHIM C, PINION GEAR	85	15		510 12	
SHIM D, PINION GEAR	85	15	SPRING, GEARSHIFT ARM		· · ·
SHIM E, PINION GEAR	85	15	SPRING, GEARSHIFT RETURN		
SHIM F. PINION GEAR	85	15	SPRING, MAIN STAND		
SHIM G, PINION GEAR	85	15	SPRING, NEUTRAL STOPPER		
SHIM. COUNTERSHAFT	42	7	SPRING, OIL LOCK VALVE		
SHIM, CROSS SHAFT C9	42	9	SPRING, PAD		
SHIM, DAMPING	79	12	SPRING, PISTON		
SHOCK ABSORBER ASSY, L FR	73	40	SPRING, PROPELLER SHAFT		
SHOCK ABSORBER ASSY, R. FR. E9	71	1			
SHOCK ABSORBER ASSY, RR	110	3	SPRING, RR. VACUUM PISTON		
SHOE COMP., RR. BRAKE	80	5	SPRING, SEAT LOCK		
SHROUD COMP. G10	120	3	SPRING, SHIFT DRUM STOPPER C		
SLEEVE E12	77		SPRING, SIDE STAND		
SLEEVE, FR. CALIPER BRACKET	77	10	SPRING, SLAVE CYLINDER		
SLIDER. STEP		13	SPRING, STARTING CLUTCH ROLLER		
SOCKET COMP. E2	104	8	SPRING, STEP RETURN G		-
E2	56	5	G		· · · ·
SOCKET COMP., ILLUMINATION	56	6	SPRING. STOP SWITCH		
SOCKET COMP., TURN SIGNAL	57	10	SPRING, TENSIONER		· · ·
	114	5	SPRING, VALVE INNER		9 11
SPACER A RING GEAR	114	9	SPRING, VALVE OUTER		9 10
SPACER A. RING GEAR	85	17	SPROCKET, CAM		) 1
SPACER B. RING GEAR	85	17	SPROCKET, OIL PUMP DRIVE		1
SPACER C. RING GEAR	85	17	SPROCKET, OIL PUMP DRIVEN B		3 4
SPACER D, RING GEAR	85	17	STABILIZER, FR. SHOCK E		3 46
SPACER E, RING GEAR	85	17	STAND COMP., MAIN		5 1
SPACER F, RING GEAR	85	17	STATOR COMPB	9 18	3 7
SPACER G. RING GEAR	85	17	STAY A, PULSE ALTERNATOR		7 10
SPACER H, RING GEAR	85	17	STAY ASSY., INSTRUMENT	2 56	5 7
SPACER I, RING GEAR	85	17	STAY B, PULSE ALTERNATOR	8 17	7 11
SPACER, IGNITION COIL	117	4	STAY, COUPLER HOLDER E		3 12
SPACER, RR. FENDER	112	6	STAY, FR. TURN SIGNAL G	7 114	10
SPANNER, 10X12	126	10	G		11
SPANNER, 14X17	126	11	STAY, HORN E	8 68	3 13
SPANNER, 8MM	126	9	STAY, L HEADLIGHT E	1 54	11
SPARK UNIT	92	1	STAY, METER E	2 56	5 7
G6	112	1	STAY, R. HEADLIGHT E	1 54	10
G6	112	2	STEM COMP., STEERING		
SPEEDOMETER ASSY	56	8	STEP ASSY. L MAIN		
SPINDLE COMP., GEARSHIFT	38	16	STEP ASSY, R. MAIN		
SPINDLE COMP., RR. BRAKE	102	12	STOPPER, FOOTPEG RUBBER		
SPRING C12	48	11	STOPPER, KEY BODY		
C12	49	12	STOPPER, SIDE STAND		
SPRING A. BRAKE ROD	103	20	STOPPER, SPRING		-
SPRING BRAKE PEDAL	102	13	STRAINER. OIL. B		
SPRING, CARBON BRUSH	22	3	STRAP, CABLE, 118MM		

J6

AMERICAN HONDA MOTOR CO., INC. 1993 157

J6

Description Gi		Het, No.	On Index Description Grid	Pone	Ref. No.
STRIPE, L FUEL TANK			TUBE, BREATHER H4	132	9
STRIPE, L RR. COWL		-	TUBE, BREATHER DRAIN	-	
•				98	16
STRIPE, L SIDE COVER			TUBE, CANISTER BREATHER	132	6
STRIPE, R. FUEL TANK			TUBE, CHARGE	132	7
STRIPE, R. RR. COWL		-	Н4	132	8
STRIPE, R. SIDE COVER	<b>3</b> 13 '	15	TUBE, FUEL, 7.3X170	88	7
SUB FRAME COMP G	12 124	4 11	TUBE, LEVEL	121	18
SUB HARNESS, HORN	3 68	3 1	TUBE. OVERFLOW	121	16
SUSPENSION, TURN SIGNAL RELAY	5 112	2 4	TUBE, RESERVE TANK	121	15
SWINGARM ASSY, DRIVE		-	TUBE, TENSIONER SPRING B5	11	9
SWINGARM ASSY., RR			TUBE, VACUUM F5	87	3
SWITCH ASSY, CHANGE					-
SWITCH ASSY, CLUTCH			TUBE, 3.5X180	47	36
			TUBE. 3.5X200	47	37
SWITCH ASSY, COMBINATION & LOCK		-	TUBE. 3.5X210	47	38
E		-	TUBE, 3.5X70	47	34
SWITCH ASSY, FR. STOP			TUBE. 3.5X80	47	35
SWI (CH ASSY, OIL PRESSURE		57	TUBE. 8X440	133	20
GWITCH ASSY, RR. STOP G	1 107	27	TURN SIGNAL ASSY	114	1
SWITCH ASSY, STARTER MAGNETIC	10 90	5 12	67	114	8
SWITCH ASSY, STARTER/ENGINE STOP E	3 59	9 6	TURN SIGNAL ASSY, L. FR	114	8
SWITCH ASSY, STARTER/KILL		-	TURN SIGNAL ASSY, L. RR	115	14
SWITCH ASSY, TURN SIGNAL			TURN SIGNAL ASSY, R. FR		
SWITCH ASSYH, STARTER/KILL				114	1
	ינ כ	, 0	G7	114	12
			67	115	14
(T)			TURN SIGNAL ASSY, R. RR	115	12
r-joint <sup>,</sup>			(V)		
TACHOMETER ASSY.					
AILLIGHT UNITGi		52	VALVE ASSY, FUEL FS	87	2
ANK COMP., FUEL	5 88	39	VALVE ASSY, RELIEF	23	9
ANK SET, FUEL	5 88	39	VALVE COMP, AIR	73	36
ANK, RESERVE G	10 12(	) 10	GS	110	2
TANK, STORAGE	11 98		VALVE COMP., PURGE CONTROL	46	28
TENSIONER, CAM CHAIN			VALVE SET, FLOAT	48	2
ERMINAL SET, BRUSH	-		VALVE SET, STARTER	40 48	
THERMOSTAT			VALVE SET. STARTER		8
THERMOSWITCH ASSY		•		9	9
FIREAD COMP., STEERING HEAD UPPER E			VALVE IN	9	8
			VALVE, OIL LOCK	71	5
			VALVE, RIM	78	2
FIRE ASSY., FR			F3	82	6
F.					
FIRE ASSY, RR	5 82				
OOL SET	1 126	5 1	(W)		
OP COMP C	12 49	7 13			
UBE	11 46		WASHER E2	56	4
C	11 46		WASHER B, THRUST, 25MM	37	22
UBE A, BREATHER			WASHER K, DRIVE PINION		
UBE B. BREATHER				37	18
UBE, AIR CLEANER			WASHER, ANCHOR PIN	80	4
	11 98		WASHER, DRAIN PLUG, 12MM	24	21
			D2	52	21
TUBE, AIR VENT		5 27	WASHER, ENGINE HANGER	125	28
rube, Air Vent. 3.5x130	5 87	75	WASHER, L. SIDE E10	- 73	- 31

Description (			Ref. No.			
				Description Grid	Page	Ref. N
WASHER, LOCK		69	17	WASHER, 11MM	21	1
WASHER, LOCK, 25MM		37	23	D1	51	
		2	6	WASHER, 6MM	11	1
WASHER, OIL BOLT		5	19	F7	91	1
	21	50	5	G6	113	1
-	E5	62	19	G8	116	
	E6	65	17	WASHER, 6X19	15	1
WASHER, PILLION FOOTPEG		105	18	WASHER, 6X2.3	24	1
WASHER, PLAIN, 5MM		99	30	C7	39	2
WASHER, PLAIN, 6MM		41	27	WASHER, 7MM	11	2
-	E3	58	35	WASHER, 8MM	11	1
F	F5	86	38	F4	85	2
F	F 12	101	27	WEIGHT, BALANCE	78	
6	52 <sup>-</sup>	105	24	F3	82	
6	511 '	122	38	WHEEL COMP., FR	78	
ł	<del>1</del> 4 '	132	15	WHEEL COMP., RR	82	
NASHER, PLAIN, BMM	E11	75	65	WIRE A, GUARD	40	
G	52 <sup>·</sup>	105	25	WIRE B. GUARD	40	1
WASHER, RR. BRAKE ANCHOR PIN	-2	80	4	WIRE COMP., L. TURN SIGNAL	114	
NASHER, RR. BRAKE ARM	:1	27	13	G7	115	1
NASHER, RR. COVER GROMMET	310	21	17	WIRE COMP., R. TURN SIGNAL	114	
NASHER, SEALING, 6.5X12	32	5	18	G7	115	1
C	:1	27	12	WIRE COMP., TAILLIGHT G8	116	
VASHER, SEALING, 6MM	512	125	27	WRENCH, EYE, 10X12	126	
VASHER, SHIFT DRUM STOPPER		39	22	WRENCH, EYE, 22MM	127	1
VASHER, SPECIAL	7	91	16	WRENCH, HEX., 5MM	126	
NASHER, SPECIAL, 35X40	•	85	16	H1	126	
VASHER, SPECIAL, 5MM		72	23	WRENCH, HEX., 8MM	126	
VASHER, SPECIAL, 6MM		39	24	WRENCH, PLUG H1	126	
NASHER, SPECIAL, 8MM		73	51			
		101	23			
NASHER, SPEEDOMETER GEAR		79	11			
WASHER, SPRING, 22MM		15	14			
WASHER, SPRING, 3MM		58	36			
WASHER, SPRING, 4MM		17	19			
	F 10	96	19			
, NASHER, SPRING, 5MM		22	10			
NASHER, SPRING, 6MM		58	37			
	= 10	96	20			
-		101	28			
VASHER, SPRING, 8MM		75	66			
NASHER, STEERING STEM		67	16			
NASHER, THRUST		17	13			
NASHER, THRUST, 20X0.85		37	20			
WASHER, THRUST, 20X0.90		37	20			
WASHER, THRUST, 2000.95		37	20			
NASHER, THRUST, 20X1.00		-				
	.0 26	37 37	20			
VASHER, THRUST, 20X1.05			21			
		37	20			
NASHER, THRUST, 25MME		15	15			
NASHER, THRUST, 25X34		37	19			
NASHER, THRUST, 5MM		5	17			
	33	7	15			
NASHER, WAVE, 12MM E	34	9	18			

158 🔄 🖄 AMERICAN HONDA MOTOR CO., INC. 1993

L

J7

& AMERICAN HONDA MOTOR CO., INC. 1993 159

**J7**